

inside cover stays white

# **Table of Contents**

Introduction	3
Manual 1 - The Game Guide	
Installation	6
Technical Support	7
Character Creation	8
The Interface	13
Multiplayer Games	29
Manual 2 – Volo's Guide to Baldur's Gate	
Part I: Background	37
Overview of the Realms	38
The Sword Coast Candlekeep	38 41
Baldur's Gate	43
Beregost	48
The Friendly Arm Inn	49
Power Groups	52
Major Characters	57
Monsters	62
Time	68
Part II: Rules	70
AD&D Rules	70
Character Actions	72
Combat	76
Experience and Gaining Levels	83
Character Attributes	84
Magic and the Spell System	96
Spells	98
Mage	99
Priest	115
Equipment	126
Weapons	128
Magical Items and Treasure	131
Tables	135
Credits	148
Index	152





# Introduction

#### Welcome to Baldur's Gate!

ow that you've cracked open the box and are ready to slip that first CD into your computer, it seems like a good time to say welcome to Baldur's Gate and the AD&D 2nd Edition electronic game world.

Right now there's probably two questions running through your mind – what's this AD&D 2nd Edition thing and who's the guy writing this anyway?

Baldur's Gate is a huge and varied computer role-playing game – but the game didn't happen out of thin air. Baldur's Gate uses the AD&D 2nd Edition rules, the oldest and most popular role-playing game rules in the paper-and-pen world. This isn't just any role-playing game, this is the grand father of them all.

So who am I? Well, somebody had to write the 2nd Edition rules back in '89 and I and some other lucky souls were entrusted with that job. Back then, we were creating strictly for the paper-and-pencil, sit-around-the-table, face-to-face game. There was consideration to the needs of a computer game. Sure, it was something we had all thought about, but there was too much to do to spend time worrying about it – not that we knew how we would accomplish it anyway.

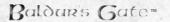
How times change. Now, almost ten years later, I'm sitting on the other side, making computer games – and I'm amazed at what Baldur's Gate has done. Baldur's Gate brings the AD&D game alive on the computer like no other game before it – and that's no small task! It is a testament to the depth and richness of the AD&D system that even today's computers are challenged to capture the entire range of flexibility allowed within the AD&D game, and it is a testament to Baldur's Gate that it contains so much of that richness.

Still, face-to-face games don't have a computer for a Dungeon Master. Computers can't make judgement calls (and would you want one to?). That means there are some changes that couldn't be avoided. Even in these changes though, Baldur's Gate is true to the spirit of AD&D gaming. We wanted both experiences, paper and electronic, to be equally fun.

Really this introduction is to thank you for playing our game. You playing – and having fun – is what this is all about.

And I hope you do.

David "Zeb" Cook



# What's Included in the Game Manuals

In the first manual, The Game Guide, we delve into actually playing the game of Baldur's Gate- creating a character, manipulating your characters in the gameworld, interpreting what you see, and playing with other players in multiplayer mode.

The second manual. Volo's Guide to Baldur's Gate, helps set the stage for the game story, and goes into detail on the rules that define what happens in the game world. Many of these things are not absolutely essential to know in order to play, but knowing them may help you to get more enjoyment out of the game.



Yes, ye shall find many useful tidbits within this morass of information that Volo has seen fit to call a book. Of course, I shall clarify as needed. - Elminster

"As needed" but not "as wanted" or "as requested" eh wizard? So be it, scribble where you must - Volo

Unless specifically stated, everything that you read in either manual is applicable to both single player and multiplayer games. Baldur's Gate multiplayer allows you to adventure with up to five friends through the same storyline as in singleplayer mode, with a group leader and the computer acting as the Dungeon Master.

# The Game Guide

-Manual I-

# How to Install and Start Playing

o install Baldur's Gate, first insert the CD-ROM labelled Baldur's Gate Disc 1 into your CD-ROM drive and follow the on screen instructions. If your Autorun is not enabled, click on the icon representing your CD-ROM Drive under 'My Computer'. This will bring up a listing of the files on Baldur's Gate Disc 1. Find AUTORUN.EXE and double click to launch the install application.

After installing the game, other options will be available on the launching menu:

**View Readme** The readme file contains last minute information and changes that could not be printed in this manual. Please take the time to view the readme file if you are having any problems with this product.

**Register** Please take the time to register Baldur's Gate with Black Isle Studios. Your feedback is appreciated and will put you on the mailing list for special offers and game promotions.

**Exit** will close the launch window.

**View Demos** Demos of other Black Isle Studios products have been included with Baldur's Gate. Please see the Readme file for descriptions and instructions on how to run them.

**Configure** The hotkeys used while playing Baldur's Gate can be modified using this utility. Select the hotkey you would like to change and enter the new hotkey assignment.

**Play** After you have everything set, click on the Play button to begin playing. After viewing the logo and introduction movies, select "Single Player" and "New Game" to go directly into Character Creation and begin your adventure on the Sword Coast!

To start playing again later, select the Baldur's Gate application from the Black Isle Studios program group in your start menu.

**Uninstall** When you're ready, the Uninstall option will clean up everything except your saved games.

# **Technical Support**

If you have any problems while installing or using this game, please follow the steps below.

- 1. Check the readme file supplied on the Cd
- 2. Make a note of any error messages
- Check the Interplay web-site at http://www.interplay.com for details of known problems, updates and patches.
- 4. Call the Virgin Interactive customer services team on: + 44 (0)207 551 4266

For some problems we may need to refer you to your hardware supplier. For hint information please use the number in the following section.

# **Finding Out More**

You can find out more about Interplay games on our web site http://www.interplay.com


You can also contact us by:

FAX: + 44 (0)207 551 4267

OR WRITE TO US AT: Customer Services Department Virgin Interactive Entertainment Europe Ltd. 74a Charlotte Street London W1P 1LR

# Character Generation in Baldur's Gate

hen you are in the character creation section follow the steps below; at any point in the process you may press "Cancel" and will be prompted if you wish to return to the main game screen. To go back during character creation press the up arrow at the bottom left of the screen



#### **GENDER**

The gender of your character is decided first. You can select either male or female, and once selected press the "Done" button (as on every page).

- \* Females of the Realms can excel in any area they wish, and are easily the equals of their male counterparts in every skill or respect.
- \* Males of the Realms can excel in whatever profession they choose, whether wizardry, thievery, or the arts of war.

#### APPEARANCE: Portrait Selection

Select a portrait for your character.

To import a custom portrait, check the instructions in the Read Me file on the installation CD.

#### RACE

Select the race of your character. There are six available character races. Choose between human, dwarf, elf, gnome, halfing, or half-elf.

Descriptions of each race are given in the area beneath the selection boxes.

#### CLASS

The classes and class combinations that are available to the race you have chosen will be highlighted. Choose the class that you want from the list.

Descriptions of each class are noted in the area beneath the selection boxes.

**Multiclassed** characters are available to non-humans only and share the traits and restrictions of both classes. Human characters can choose to become dual class later in the game.

**Dual class** characters start their adventuring life as one class and then later switch to a different class. When the character chooses to switch class, the abilities of the former class are unavailable until the character surpasses the level of their former class with the level of their new class. At this time, the abilities of both classes are available at their current level. The character can never advance further in the former class. Only humans can be dual classed characters

# **ABILITY SCORES**

You'll see a screen with the abilities the computer has randomly determined for your character (calculated as if you rolled three 6-sided dice for each ability, adjusted for character race). Any class minimums will be automatically selected for the character for abilities that were too low (i.e. if the character needs a 17 charisma to be a paladin, and the computer rolled a 12, then the character will receive 17). You can subtract points from an ability to add to another; however, you cannot take points away from an ability if it will lower the ability below racial or class minimums. Each ability will have a caption describing it. Reroll your abilities as many times as you like until you reach a combination you are happy with.

You may also store 1 set of abilities and roll again by clicking on the "store" button. You may bring the stored set up again by clicking on the "recall button". Only one set may be stored at a time but may be overwritten.

### **ALIGNMENTS**

The player has a choice of alignments according to his class and race. Each alignment will have a caption describing it in detail. Your alignment determines how your character interacts with his environment. Read over each carefully before choosing. If you stray severely from your alignment during the course of the game, there will be consequences – you may even suffer loss of some of your abilities!



#### PROFICIENCIES AND SPECIALISATION

All characters receive weapon proficiencies. There will be a list of proficiencies available to the character, and each proficiency will have a caption describing it. A character can often wield a weapon which they lack a proficiency for, but they will incur a -1 penalty on all rolls with that weapon. Fighters, paladins, and rangers can become even more skilled with weapons by specialising. You do this by increasing the points next to your chosen weapon proficiency to 2. This will give them an added bonus to their attack rolls and to the damage they inflict. No starting character may have more than two points allocated to any proficiency and only fighters can subsequently assign more than 2 points to a given proficiency.

### THIEF ABILITIES

If your character is a thief, or a multiclassed character with thief abilities, you will allocate ability points to thief abilities. The thief has 30 points to allocate at first level, and 20 points every level thereafter. Available skills are Thieving, Open Locks, Find Traps, and Stealth (Move Silently/ Hide in Shadows). Each ability has a caption describing it.

#### SPELLS

If your character is a wizard you will see a screen where you can choose 1st-level wizard spells. These are spells the character will start the game with. Each spell has a caption describing it. When you click on a spell icon a description will appear in the text box below. Click once to select it and again to deselect

### **RACIAL ENEMY**

Rangers will choose a racial enemy. The ranger will receive bonuses when fighting creatures of this type. Choose between carrion crawler, ettercap, ghoul, gibberling, gnoll, hobgoblin, kobold, ogre, skeleton, and spider.

#### APPEARANCE

You will be shown a model of your character. You can modify the colours of your hair, skin, major clothing colour, and minor clothing colour. You will be able to modify your major and minor clothing colours in your inventory page after the adventure has begun. Click on the box showing the current colour to bring up a selection box with other colour choices for each category. You may also customise the portrait and sounds associated with your character. Both can be modified later as well.

#### NAME

Last of all, you need to name your character. Click on name and then click on the text box and start typing your name. When done, hit "Enter" or click on "Done".

#### FINISHING YOUR CHARACTER

Once you have completed all of the above steps, click "Accept" in the lower right or click on the up arrow at the bottom left to erase and reenter the most recently entered data field.

# Interface Overview – How to Play Baldur's Gate

aldur's Gate is a fun game and there are many facets to its interface. These are designed to make playing the game easier once you have mastered the basic controls.

This section describes the different parts of the interface, including all windows and buttons, and discusses how each is controlled and its purpose. Most of the features are self-evident when you play, so you can either read this section after you have explored a bit in the game, or before you start.

#### **Mouse Buttons and Control**

#### L-click: Action

- Selects a character or selects a portrait (if a character or group was selected before, this character or group is deselected and the new character is selected instead).
- If the SHIFT key is held down while L-clicking on various characters on the field or on the portraits, multiple characters are selected.
- If the CONTROL key is held down while L-clicking on deselected characters, the characters will be added to the current character selection. Hold down CONTROL and L-click again to deselect.
- Double click on a portrait centres the view on that character.
- Pushes buttons selects action for the character: guard, talk, attack (click on weapon),etc., on the bottom icon bar click again to cancel
- $\begin{picture}(60,0) \put(0,0){\line(0,0){100}} \put(0,0){\line(0,0){100$

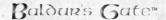
- On terrain, walks selected character(s) to targeted location (note: moves in selected formations see R-click for specific formation movement).
- L-click and drag on terrain selects multiple characters (creates draggable selection box).
- Picks up items with current selected character(s). If more than one character is selected, the top-most portrait (the "leader") walks over to and picks up the item.
- L-click and drag on a portrait moves that portrait in the group order drag portrait to chosen position and release mouse button to swap positions.
- n the clock pauses and unpauses the game.
- Whilst in left icon information screen (ie inventory), L-click on portraits to display information relevant to that character.

#### R-click: Information, Cancel Actions, and Formation Movement control

- On a portrait brings up that characters Inventory Screen. R-click again to return to game
- On an item or spell on inventory page or spell page item or spell properties screen brought up..
- Cancels current actions cancels attacks or spell casting, but creates a new movement point for characters.
- On a monster or non-player character (NPC) or after clicking on a selected character plays selection sound for that character or monster.
- On terrain selected character walks there in formation mode (R click and hold, and drag, rotates the formation if more than one character is selected, allowing the player to choose which direction characters will face.).
- On Group Formations slots allows for the configuration of the slot type. After R-clicking, the current options for that quick slot will appear. You can select one for the slot by L-clicking on it.

# Mouse movement: Moves Viewpoint

The main game area will scroll up, down, left or right if you move the mouse to the edge of the screen, either in windowed or full screen mode. This also occurs if you use the number pad arrow keys.



## The Main Interface: where the game is played



#### The Main Game Area

- L-click selects characters; also, an L-click and Shift or L-click and Ctrl combination will select or select/deselect multiple characters; also, a click and drag on the main game area causes a box to be drawn and any characters inside will be selected (this may be used with the Shift key add to the selected characters, or Ctrl. to remove characters).
- L-click performs actions (see buttons, above), by the selected character(s).
- R-click cancels an action and also does formation rotation and movement when a group is selected.
- Note that the cursor changes when moved over objects or characters or NPC's to indicate the default action. The default action mode can be changed by L-clicking on the buttons at the bottom of the screen. When the selected action is possible, the cursor will change from grey to gold.

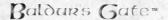
### The action cursors include the following:

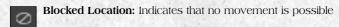


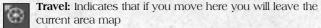
Select: Indicates that you can select the character



Move: Indicates that the action mode is movement







Doors: Indicates that you will open/close the highlighted door

Enter: Indicates walking through an entry or hall-way, if a door is not highlighted

Stairs: Allows you to go up/down staircases

Pick up Item: Allows you to pick up an item

Attack: Indicates that the individual or group action mode is attack

Locked: Indicates a chest or door that is locked and which you can attempt to unlock, either by hitting it or picking the lock with a thief, depending on who is currently selected

Remove Trap: Indicates you can attempt to remove a trap with your thief

**Pickpocket:** Indicates you can attempt to steal from the selected character or creature

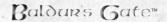
**Spell:** Indicates that you are going to cast a spell

**Note on cursors:** If a given cursor is selected it may be changed by clicking on a different action button or by hitting "ESC" or by L-clicking an area where the cursor has no effect (e.g. a non-object or the interface border). Casting spells is cancelled by a R-click, or finished by a L-click on a creature or area (depending on the type of spell).

The fog of war: Characters see a certain distance away from them, using a direct line of sight. This means that they cannot see around a building until they move to the corner, and that they cannot see through walls.

### **Bottom Menu Buttons**

Different sets of bottom buttons are displayed depending if you select a single character, or a group of characters.



#### There are 12 Character Bottom Buttons:

These change depending on which single character is selected.

#### 2 Action Buttons (F1-F2 hotkeys)

The two left-most buttons

Guard/Protect: Protects either an area or another character. If this mode is selected, the desired ground area is L-clicked, and then the cursor is dragged, a circle will appear; this represents the area that will be guarded. The character will move freely within this area but will not leave it. He will respond to attacks but will not leave the guard/protect area until moved somewhere else or if told to guard/protect another area. If a character is selected to be protected, the character will be followed and any creatures attacking the character will be attacked. If the Guard/Protect mode is chosen and a point on the ground is L-clicked, the character will remain stationary at that point, though he



**Dialogue:** This selects the dialogue cursor which will initiate dialogue if L-clicked on any creature.

#### 5 Character Buttons (F3-F7)

will respond to attacks.

Table of middle five buttons per class

Class	Slot I (F3)	Slot 2 (F4)	Slot 3 (F5)	Slot 4 (F6)	OSlot 5 (F7)
Fighter	Quick Weapon I	Quick Weapon 2	Quick Weapon 3	Quick Weapon 4	
Paladin	Quick Weapon I	Quick weapon 2	Quick Weapon 3	Turn Undead	Cast Spell
Ranger	Quick Weapon I	Quick weapon 2	Quick weapon 3	Stealth	Cast Spell
Wizard	Quick Weapon I	Quick Spell	Quick Spell	Quick Spell	Cast Spell
Cleric	Quick Weapon I	Turn Undead	Quick Spell	Quick Spell	Cast Spell
Druid	Quick Weapon I	Quick Weapon 2	Quick Spell	Quick Spell	Cast Spell
Bard	Quick Weapon I	Bard Song	Thieving	Quick Spell	Cast Spell
Thief	Quick Weapon I	Quick Weapon 2	Find Traps	Thieving	Stealth
Fighter/Thief	Quick Weapon I	Quick Weapon 2	Find Traps	Thieving	Stealth
Fighter/Cleric	Quick Weapon I	Quick Weapon 2	Turn Undead	Quick Spell	Cast Spell
Fighter/Wizard	Quick Weapon I	Quick Weapon 2	Quick Spell	Quick Spell	Cast Spell
Wizard/Thief	Quick Weapon I	Find Traps	Thieving	Stealth	Cast Spell
Cleric/Wizard	Quick Weapon I	Turn Undead	Quick Spell	Quick Spell	Cast Spell

Class	Slot I (F3)	Slot 2 (F4)	Slot 3 (F5)	Slot 4 (F6)	Slot 5 (F7)
Cleric/Thief	Quick Weapon I	Find Traps	Thieving	Stealth	Cast Spell
Fighter/Druid	Quick Weapon I	Quick Weapon 2	Quick Spell	Quick Spell	Cast Spell
Cleric/Ranger	Quick Weapon I	Turn Undead	Stealth	Quick Spell	Cast Spell
Fighter/Wizard/ Cleric	Quick Weapon I	Quick Weapon 2	Turn Undead	Quick Spell	Cast Spell
Fighter/Wizard/ Thief	Quick Weapon I	Find Traps	Thieving	Stealth	Cast Spell



**Quick Weapon:** These slots correspond to the quick weapon slots on the inventory page. Load a weapon into these slots (R-click to choose that weapon) and it will appear in the relevant slots here.



**Find Traps:** This is a mode that thieves can choose. If an action other than movement is selected for that character, this mode ends.



**Thieving:** This includes pick pockets, pick locks and remove traps, depending on the target chosen.



**Stealth:** This is a blend of *move silently* and *hide* in *shadows*. Thieves can choose this mode, and if successful they become nigh-invisible. The next attack of the thief, if successful, is a backstab, and this will cause either double, triple, or quadruple damage depending on the level of the thief. Moving into the light or launching an attack can cause the hide to fail.



**Turn Undead:** This is a mode that clerics can choose (the cleric persists in turning undead until an action other than movement is selected). Clerics in this mode will attempt to turn undead creatures (if successful the undead run away for a time, or may be destroyed if the cleric is powerful enough). Evil clerics using this ability may actually be able to gain control over some undead creatures.



**Cast Spells:** This is possible by clerics and wizards. It pulls up the memorised spell list of the cleric or wizard and the cleric or wizard can cast a spell from this list.



**Quick Spells:** These are configured by R-clicking on the Quick Spell slot – this brings up a list of all currently memorised spells. Once configured, the spell is ready for use at the push of the appropriate button or by L-clicking on that slot.



**Bard song:** This is possible by Bards – the bard character will begin playing a song, which continues until any action other than movement is selected for that bard. While the song is playing, the party morale and luck is higher. (Luck decreases attack rolls and damage caused by enemies).

#### 4 Item buttons (F8-11)



**Use Item:** If L-clicked, allows you to use any item with usable properties that you are wearing.



Quick Item (x3): You may ready any item in the personal inventory for quick use by R-clicking on any of these three slots and selecting from all items held personally to

configure that slot (much as per Use Item). This is analogous to the usage of quick spells. If an item is used up or dropped or traded it must be removed from the quick item slot(s). If using an item causes a spell to be cast which must be used on a character or monster or terrain, the cursor will change accordingly and you must L-click on the target to use the item. R-clicking will cancel use.

Weapons with magical powers can have their magic powers configured in the quick items slots, but not the quick weapons slots (only weapons with physical attacks go into the quick weapon slots).



#### Special Abilities button (F12)

For any characters with special abilities (e.g. special abilities for certain character classes or any special abilities that are gained by your characters during the course of the game). if you click on this button it brings up a page of special abilities for that character.



Lay Hands: This is possible by Paladins. They summon magical healing energies upon a target of their choice, and heal 2 hp per level once per day.



**Shapechange:** This is possible by high-level druids (level 7).

Your characters may develop additional special abilities over the course of the game.

## There are 9 Group Bottom Buttons:

These become available when you have more than one character selected:

Guard/Protect, Dialogue, and Attack are analogous to the buttons for a single selected character.





Stop: Halts all current party actions.

Handy for when you are blundering your way into a trap! - Volo



#### **Quick Formation buttons:**

Formations form in the same order as top down on the character

portraits bar (top character is #1 in formation, and down the list). If less than six characters are selected, they will form up to the number of characters selected, filling in the first, second, third, etc. formation slots until done. Formation movement is accomplished by R-clicking and holding (for rotation of the formation), or L-clicking. both only when a group is selected.

Ouick formations work analogously to guick spells, guick weapons or quick items. They allow for real-time tactical combat: pull your mage into the middle of your party, or advance your fighters to the front quickly by using the formations. The quick formation slots are configured via a R-click which brings up all available formations; L-click selects one as the formation for that quick formation slot. L-click subsequently on that button selects the current party formation. Movement into formations is then achieved by L-clicking the terrain in the game, or by R-clicking and holding, to rotate the formation.

# **Right Menu Buttons**



Select all: Selects or deselects all party members



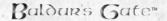
**AI on/off**: This turns the AI on/off for a given character or number of characters. This will mean that characters with AI turned off will not react to anything in the environment unless manually controlled. They will not move or otherwise do anything unless dictated by their unmodifiable section of script (the portion that players are unable to change, representing the personality of that character)



**Rest**: From many of the interface screens, a Rest button will be available in place of the Select All and AI On/Off buttons. When you select Rest and confirm, time will pass

in the game, and your characters will heal and regain their spells.

Don't forget to decide which spells you want to memorise before resting. - Volo






Character portraits: The character portraits select that character if L-clicked upon; if R-clicked upon they bring up the inventory page for that character. Note that if you R-click on

a portrait when the game is paused, it will unpause the game! This is intentional, and is designed to show the effects of attempting to change equipment in the middle of a battle – your characters will likely be hit unless you change equipment when not in combat!

Note on Character Portraits: The colours of the character portraits indicate if the characters are taking damage from attacks or poisons (flashing red), or are dead (solid grey). Damage to the character is represented on the character portrait as a red bar (i.e. the portion of the portrait that is the normal colour is the portion of hit points still remaining to the character). If you move your cursor over the portrait of a character, the hit point total and the name of that character will appear as a tool tip. Character portraits will also display status icons (if your character is Charmed, Held, etc.) as well as the level-up icon if one of your characters can advance a level.

#### Left Menu Buttons

The buttons down the left side of the interface give you direct access to the various interface screens in the game. The buttons are as follows:



Each of these buttons will take you directly to the interface screen for the character selected. If the entire party is selected, the appropriate screen for the party leader will be displayed.

# **Help Wizard Tool Tips**

These are the information windows that pop up whenever you leave your mouse cursor on any button for a period of time (determined in the options). Help Wizard Tool Tips will also pop up if you leave your cursor on certain items in the game (characters, buildings, signs, etc). To bring up the Tool Tips instantly, press the "Tab" button.

# The Dialogue Window

Dialogue occurs with the selected character only; changing the character who is having the dialogue is not possible until dialogue is exited and restarted with a new character selected. If multiple characters are selected, the top-most selected character initiates the dialogue. Note: Reaction adjustments will be based on the charisma of whichever character you use to initiate dialogue, but immediately switching to another character will not better your chances of a good reaction. NPC's will maintain their current opinion of you for a few minutes, so make the first impression count. Stores are the exception, wherein the present leader always represents the group.

# The more charismatic your leader, the better! - Volo

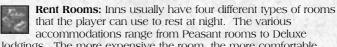
There are three available sizes to the dialogue window: a two-line size (small) which is the default in normal play, and which is used to display system messages and game conditions; and a 15 (medium) and 25 (large) line size which are used when dialogue is being displayed. The two line and 15 line sizes may be expanded to the 25 line size during game play by L-clicking the small "up" button at the right side of the dialogue window.L-click the small down button beneath to decrease the size of the dialogue window again. There is a scroll bar at the right of the dialogue window that may be used to scroll up or down in the dialogue queue. You can also use the Page-up and Page-downbuttons to change the window size.

Dialogue uses a menu based system where you L-click on what you want to say from a list. What is available to be said varies according to the reaction adjustment and Charisma of the character who is speaking. When more text scrolls up in the window than can be read at once, or when dialogue is paused to give you a chance to read the text, you can L-click anywhere in the dialogue window to view more text. The text that has been already read can be reviewed with the scroll arrows on the right (up or down).

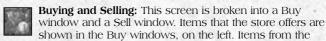
During dialogue the character who is talking has his portrait highlighted and will flash in the main game area. The NPC being spoken to will also flash.

# Stores, Inns, Taverns, and Temples

Throughout the course of the game there are many non-player characters in the world who will offer goods or services. These NPC's all use a similar interface for the buying, selling, and trading of goods, information, and services. When these NPC's are spoken to, a panel will replace the bottom portion of the screen with buttons for the various services offered.



lodgings. The more expensive the room, the more comfortable your stay, and the more you will heal while you rest.



characters inventory are shown in the Sell window, on the right. To select items to purchase, L-click on them in the Buy window. The item icon will become highlighted, but will not be purchased until you L-click "Buy" at the bottom of the window. You may select multiple items and the current total for all items is shown next to the "Buy" button. The Sell window works in the same fashion, although the store owner may have no interest in buying the items in your inventory (in which case the item will be "dimmed").

Items that are unusable by the character currently selected are shaded red. While these items are unusable, they can still be purchased for future use or for other party members.

**Drinks and Rumours:** Some locations will have a friendly bartender or innkeeper tending bar. The items offered at the bar vary from expensive liquors to cheap ales. Either way,

upon ordering a drink, the proprietor may decide to share rumours that he has heard lately. Be careful however, as your characters can become intoxicated if they drink too much.

Five drinks will usually do it... though it helps put me in a philosophic frame of mind. -Volo

No comment ... - Elminster

Steal: Thieves may have the option of attempting to steal items out of a shop's inventory. The Steal screen works the same as Buying and Selling, except that no gold is

exchanged. When an item is selected to be stolen, the thief's skills are checked – if successful, the item is added to the thief's inventory; if unsuccessful, the guard will be called (or worse!).

**Donate:** You can donate money at a temple by selecting this option. When you donate, you may hear a rumour from the priest, and the party's reputation may be increased

depending on the amount of gold donated. It is very helpful to donate gold if the party's reputation is suffering, though unless your donation is at least 100 gold it is unlikely to cause an increase.

The more your reputation has fallen, the more you must donate.

Priests have very long memories... -Volo



Purchase Healing: Temples usually offer healing services for a price. A menu will appear showing the services offered and the price. Select the service you wish to receive and select the character who is to receive the healing.



Identify: Shops and Temples can usually identify a much larger variety of items than your characters will be able to. The cost to have an item identified is 100 gold. If you cannot select the item from the list, then the proprietor does not have the ability to identify the item.

#### Containers

Certain items and containers will be able to be picked up or opened in the game. If the characters inventory is full, the item will not be transferred and the backpack will be greved out. L-click to access the item or container. When you access the item or container, the Container panel will come up at the bottom of the screen. The left side of the panel shows the items that are on the ground or in the container and the right side is a small portion of the selected characters inventory. Clicking on items on the left side of the panel moves the items from the ground or container into the characters inventory.

If the characters inventory is full, the item will not be transferred. Note that this process can be reversed, and items can also be moved from a characters inventory into a container or onto the ground by L-clicking on them in the right side of this panel.

# Maps

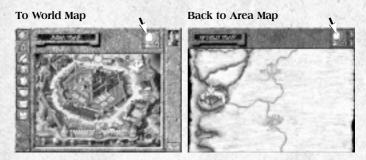
### Area Map

L-clicking the map button will bring up the area map that the selected character(s) are currently on. Areas that have been visited are lit up, areas that haven't are dark. This map may be an interior or dungeon or an outdoor terrain.

The character(s) current position(s) are indicated on the map by green circles.

# **World Map**

When the World button on the Area Map is clicked the World Map is displayed and the area that the character(s) are on will be marked by a shield standard. The areas visited thus far on the world map will be shown. Note that you cannot travel between areas unless you have travelled to the edge of the current area and brought up the world map with the "Travel" icon. To move to another area. highlight the area and click on it. Sometimes your world map will also be updated through dialogue or events within the game




#### **Journal**

Quests are entered in the journal as well as major occurrences in the game world.

### **Inventory**

The inventory page can either be accessed by L-clicking the Inventory button on the left of the screen or by R-clicking a Character Portrait



Most of the screen is taken up by the "Paper Doll" representation of the character. Along the bottom of the screen is the characters personal inventory and the encumbrance of the character. Items can be dragged and dropped to be equipped on the Paper Doll, or dragged and dropped to other characters' portraits to give the item to the other character.

Stackable items can be unstacked by double L-clicking on the item. Unstacked items can be stacked by dragging and dropping them on top of each other.

Items placed in the "Ground" slots will be dropped at the characters feet and can be picked up from the main game area.

The group pool of gold is shown on this page as well.

#### **Encumbrance**

Each character has a maximum weight they can carry. The weight currently carried by the character is shown next to the Personal Inventory. Maximum weight carried is determined by the Strength of a character. If this weight is exceeded, the character will slow or completely stop depending on how overloaded the character is.

#### The Paper Doll Inventory: Equipped Items

There are 17 distinct areas in the equipped items section: helm, armour, bracers/gauntlets, cloak, amulet, L ring, R ring, boots, belt/girdle, up to 4 weapons (R hand, from which the quick attacks are chosen), the quiver (of up to 3 sets of ammunition), and the shield slot (L hand).

### **Quick Weapon Slots**

The weapons put into the quick weapon slots determine the quick attacks that are available (these slots are like a bandoleer of weapons available – for a mage, this could hold a dagger, for a fighter it could be a crushing weapon to use against undead, a bow for distant encounters and a sharp edged weapon for close combat). When a new weapon is put into the weapon slots on the inventory page, it generates a default quick attack in the quick attack button for this character at the bottom of the main interface screen.

Only one bow or crossbow may be equipped at a time. Both bolts and arrows may be in the quiver but only those usable by the current equipped weapon appear as quick attack choices on the main interface screen.

A shield may be equipped only if no 2-handed weapons are present in the weapon slots. If a 2-handed weapon is in one of these slots, the shield is not equipable and a message to this effect appears in the inventory message line: "Cannot equip (2-handed weapon in use)." A similar message is displayed if a shield is equipped and the player tries to move a 2-handed weapon into one of the 4 weapon slots: "Cannot equip (shield in use)."

#### **Quick Item Slots**

These are slots available to each player that represent miscellaneous items that are kept at the ready (potions, for example). These items can be accessed easily during combat (similar to "Quick Weapons" above).

#### **Personal Inventory**

Considered your "backpack", you can only carry 16 different items or stacks of items, regardless of your encumbrance.

#### **Items Property Page**

If an item is R-clicked upon, the view changes to the Items Property page. This page contains the items icon, description and picture. Characters with high "Lore" abilities will automatically be able to Identify certain magical items. If the item is currently unidentified, there will be a button to allow you to try to magically Identify it. Potions may be drunk from this page. If the item is a scroll, wizards will have the opportunity to try to 'Write Magic' and add the scroll spell to their spell book. Certain magical items may even have special "Abilities" that can be accessed from this page – including the ability to configure the items magical powers

#### **Character Appearance**

Clicking on the coloured boxes will allow you to choose from a palette of colours for your characters clothing.

#### Rest

L-click on this button to rest your characters. Some areas are better suited for resting than others, so select your campsite carefully.

# **Character Record and Associated Screens**

#### Character record

The character record page shows all of the vital statistics and abilities of the currently selected character.



#### **Dual Class**

This page is available to human characters only – after 2nd level you can convert a character to dual class.

When the player chooses dual class, a dual class interface screen will come up from which he will choose the new class for the selected character. The only classes that cannot duel class are the Paladin and the Bard, though others may have restrictions on which classes they can switch to. The character must also have 15 in the prime requisites of his first class, and 17 in those of the second class. The dual class page is very similar to the character generation page – and in fact, making a character dual classed can be seen as essentially starting a character over. As a new dual classed character, he starts with only the 1st-level abilities and restrictions of his new class, though he retains his hit point total from his prior class.

After a character becomes dual classed, he can only use the abilities of his new class until he surpasses the level of his original class, at which point he can freely use the abilities of either class. No further advancement is ever allowed in the first class, all further development is in the new class.

#### Level Up

This button is dimmed until the player gains enough experience points to gain a level.

When the player clicks the "Level-Up" button, a level up screen will be shown. All changes to the character sheet are highlighted. For a thief or bard, the player must distribute new thieving points. A new proficiency slot requires a player to choose a weapon proficiency.

#### Information

This page allows you to compare how the various characters in your party are playing. Various stats such as number of kills and favourite weapon are displayed. Also on this screen is the 'biography' button which will display character history.

# **Reform Party**

This page allows you to remove characters from your party.

#### Customise

This page allows you to change a characters appearance, change his voice, change his clothing colours, or change his scripts (the computer code that controls behaviours/reactions to situations). For more information on customised character portraits, character voices or scripts, refer to the information in the Readme file.

#### **Export**

This allows you to save a 'snapshot' of the characters file to your computer for use in a multi-player game. The characters current status will be saved, including hit points, experience points, level, class, inventory, etc.

# **Mage and Priest Spell** Screens:

The known spells of the wizard or priest are shown on the right. If you R-click on a spell icon, a display page will come up with a spell description. To memorise a spell, L-click on it. The spell appears on the left in the "memorised" area, but remains shaded (and unusable) until the character has a chance to rest. (See the Rest button on page 18).



The memorised spells of the wizard or priest are shown on the left. Every time the spell caster sleeps he will memorise the spells in this area.

If the memorised spell area is full and you want to memorise a different spell. L-click on the spell on the left, and it will vanish. You may then select another spell from the right to fill this slot.

# **Options**

Save, Load, and Quit: These allow you to save games to your hard disk, discard your current game and load a previously saved game. and guit to the main menu.

# Graphics:

Brightness/Contrast allows you to adjust the brightness and contrast of the display.

Colour Depth allows you to toggle your display between 16 bit, 24 bit, or 32 bit colour based on the capabilities of your system.

Transparent Shadows allows you to enable transparent shadows beneath the characters. Disable this option to increase game performance.

The other graphic options on this page should be used only if Baldur's Gate is not displaying correctly on your system. Please refer to the Readme file for the latest information on how to correct any display errors.

#### Sound:

This menu allows you to adjust the volumes of various sounds in the game independently.

Character Sounds allows you to toggle on/off some specific sound effects and set the frequency with which your characters verbally respond to your orders.

#### Gameplay:

Tool Tip Delay adjusts how quickly the Windows Tool-Tip popup help appears. The left of the slider is the briefest period of time. Note: You can *always* make the tool tip appear instantly by hitting the "Tab" key.

Mouse Scroll Speed adjusts how quickly the screen scrolls across the game world when the mouse is at the edge of the screen.

Keyboard Scroll Speed adjusts how quickly the screen scrolls across the game world when the arrow keys are used.

Difficulty adjusts hidden factors within the game to make the game more or less difficult. Note: There is an experience point penalty for reducing the difficulty of the game below neutral. There is not a bonus for playing more difficult games.

Dither Always: Allows your characters to dither through obstacles that would normally obscure them, so they are partially visible

Tutorial Messages: Toggle on/off here.

Gore: This toggles on/off the blood and 'excessive' damage and death animations in the game.

*Group Infravision*: Enables infravision whilst a group is selected if any character in the selected group has the infravision ability.

Weather: Disable this to remove all weather effects. This might improve performance on slower machines.

Feedback allows you to modify the frequency with which you see markers and locators in the game, as well as turning on and off the various messages that come up during the game.

Autopause allows you to set various conditions under which the game will automatically pause.

# **Miscellaneous Information**

**Fatigue:** A character can continue to operate at peak efficiency for 24 hours game time (2 hours real time). After that the characters will start to complain, and the characters' attributes begin to go down. For every 4 hours beyond this 24-hour mark the player will receive a -1 luck penalty (-1 to all of his rolls). As soon as the character rests all penalties will disappear.

**Intoxication:** A character becomes intoxicated after he drinks enough alcoholic beverages. The average character will be able to drink about 5 alcoholic beverages before becoming intoxicated – but this amount may vary depending upon the characters Constitution. Intoxicated characters gain a bonus to Morale, but a penalty to Luck. The greater the level of intoxication, the greater the bonus/penalty. The effects of intoxication diminish over time.

**Infravision:** Some characters and monsters have the power of infravision. Infravision allows you to see better in the dark by revealing the heat of objects. A character without innate infravision ability can obtain infravision through spells or magical items.

Effects of Wearing Armour on spells and abilities for dual or multiclassed characters

- Different buttons may be dimmed in the bottom panel depending on what your characters are wearing, rendering some skills inaccessible.
- Even if a multiclass or dual class wizard is wearing armour, he can still memorise spells, he just cannot cast wizard spells until the armour is removed.

# Multiplayer Games of Baldur's Gate Multiplayer

The multiplayer game of Baldur's Gate is identical to the single player game – at least in terms of the game content. The main differences between the single and multiplayer games relate to who is playing in the game – in the single player game, you create one character and up to five other NPC's join you. After they join, they are essentially characters fully under your control. In a multiplayer game, between one and six players may adventure together, cooperatively controlling both created characters and NPC's that join the party.

A few definitions are in order. The *leader* is the player who has control over such things as who can join, what kinds of characters can be brought into the game, and what abilities the players who are in the game actually have (in terms of game play – see Permissions, below). The leader can control one or more characters in the game, and has the ability to assign characters to the other players. The *server* is the computer (usually, but not necessarily, the leader's) which coordinates the various game-states of the client machines of each player. A *player* is one of the people who controls one or more characters in the game. A *character* is an alter-ego, analogous to the characters of the single player game, which is controlled by one player in a multiplayer session.

# **Starting Out**

When you start a multiplayer game, (also known as a session) you will be presented with the Connection screen. Here you can choose the protocol that you will play your game with.



#### **Protocol**

There are four available protocols that you can choose from on the protocol screen.

#### **IPX**

You will be presented with the all available IPX sessions. After choosing one, you will proceed to the game.

#### TCP/IP

A connection screen will come up in which you can enter the host address you wish to connect to. Once you do this, you will be connected to this session if it is available. On local area networks, TCP/IP has an auto-detect feature to automatically set up games.



#### Modem

If you choose a modem connection you will be presented with a popup menu where you can configure the COM port and speed of your modem. Once you have done this, you can enter the number that you want to dial; once you have dialled the number you will be connected with that game.

#### Serial (null modem)

If you choose serial connection, a popup menu will appear on which you can select the COM port of the null modem cable that you will be using as well as the port connection speed.



# Joining a Game

Whichever protocol is chosen, if you are not creating the game but rather joining one, you will be prompted to choose a player name by which you can be identified by the leader and other players in the session. After this you will proceed to the Character Arbitration screen (see below).

# Creating a Game

If you choose to create a game which other players can join, you will see a popup window appear, on which are spaces to fill in the session name, the player name, and buttons to create a new game or load a game. If you choose to create a new game, you must fill out the spaces for the session name and the player name.

After you have created your game or loaded in a game from the list of available saved games, you will proceed to the Character Arbitration screen.


When characters join your session (at any point in the steps outlined below, or for that matter in the actual game) the leader is notified. The leader has the ability to stop listening to requests to join (this is set in the Player Permissions window, described below).

### **Character Arbitration**

The character arbitration screen is where players are assigned control of character slots and create the characters that they will roleplay in the game. From this screen, the leader also controls Permissions and other options for the game.

The player running the server is initially assigned as the leader of the party. As the leader, he or she has the ability to assign character slots to the players who are in the session. This is achieved by L-clicking on the player name slots, after which a panel will pop up with the names of all players currently in the session. Control of a slot may be assigned to any player.

On the character arbitration screen, characters may be loaded into a slot by the player who controls that slot. This is done by clicking on the Create Character button




# The Protagonist in the Multiplayer Games

As in the single player game, there is one character who is the protagonist of the story. If this character dies, the game is over and the game must be reloaded, as in the single player game. The protagonist in the multiplayer session is identified by the stone highlight around the first character slot.

# Characters in Multiplayer Sessions

The characters in multiplayer may be created from scratch or may be imported into the game using the "Import" button. The character is created on the exact same screens as in the single player game (see page 8), subject to the restrictions set out by the leader of the



session in the Player Permissions submenu off this page (see below).

Once a character is created, it can be modified by clicking on the player name, which brings up a window allowing the player to create or delete (the active character must be deleted before a new one can be created in the same slot).

When the player is satisfied with the character that he has imported or created, he clicks on the small skull icon to the left of the character slot to "lock" the character and prevent changes. If a player wishes to change a character, that character must be "unlocked" by clicking on the skull icon before the character is editable.

## **Player Permissions**

Although both the leader and the other players in the session can view permissions on the Permissions screen, only players who have been assigned leadership privileges are able to modify permissions.

The leader can assign these permissions to any players that he chooses.

The permissions represent what players are able to do in the game. The permissions provided are:



the ability to modify characters



the ability to initiate dialogue



the ability to spend party gold/purchase items



the ability to view other characters records



the ability to initiate an area transition



the ability to pause the game



the ability to modify permissions/remove players from the game (leadership permission)

# **Import Options**

On the Permissions page the leader is able to set the options for importing by clicking on the "Import Options" button. This brings up a window with three settings: Stats only, Stats and XP (i.e. experience points and levels), or Stats, XP, and Items. By choosing one of these settings the leader limits the types of characters that can be brought into the multiplayer session from the single player game or other multiplayer sessions.

# Listen to Join Requests

Also on the Player Permissions page is a button, "Listen to Join Requests", which allows the leader to listen to requests to join the session or to turn off requests if there are enough players in the game. For example, the leader might only want to have one or two people in the game, so having people requesting to join could get annoying.


One interesting facet of multiplayer is that the player creating the session can choose to play solo. The advantage of this is that all characters in the party can then be created from scratch. (Note: While we specifically included this option due to popular request, we actually recommend playing the game with NPC's turned characters in the party – they'll have more personality.)

# Starting the Multiplayer Game



When all players have L-clicked on the skull icons to the left of their characters' slots, the "Done" button will become active on the leader's computer. The game

launches when the leader clicks "Done."



# Changing Options and Permissions in the Game

Both the Character Arbitration screen and the Player Permissions screen are available on the left side menu in the multiplayer game. These screens are treated identically in the actual game to what is described above.

# Playing a Multiplayer Game

# Chatting

Players can chat between themselves. There is a chat window – to enter a comment merely L-click on the entry area and enter a comment, press enter to send. To address the comment to a specific person (and only that person) type that player's name followed by a colon (":") then the comment – only that player will see your comment.

# Saving and Loading

The leader can Save games at any time during normal play, just as if playing the single player game. In order to Load a game, the leader must exit and reload the game.

# **General Notes Concerning Multiplayer**

When you are playing a multiplayer session, keep in mind the following notes:

- 1. **Asynchronous:** Baldur's Gate is an asynchronous game. If you happen to be playing with somebody whose system is very close by, you may see different things happen on each system. The point to remember is that while things happen somewhat differently, the result of the actions is always the same.
- 2. **Explorable Area:** When playing a multiplayer game of Baldur's Gate, you are limited to exploring one area in the game at a time. That is, the characters in the game can only spread out within the same above ground area. While they can enter structures and underground areas individually, they cannot travel to other above ground areas until all characters are at the edge of the area and ready to move on.
- 3. Loading Time: The loading time for any given level is slightly longer while playing multiplayer. This is because the interiors for each level must be loaded along with the exteriors for each area. The single player game does not need to do this, so loading is faster. Also, the multiplayer game is forced to wait for the system that loads the area the slowest.



- 4. **Party Gold:** Just as in the single player game, all gold is shared between the members of the party.
- 5. **Shared Experience:** Just as in the single player game, all characters in the party share in the awarding of experience points.
- 6. The Leader is in Charge: In case you haven't figured it out by now, the leader has control over everything that the player can do in the game, including kicking them out and reassigning their characters to other players. Make sure that the leader is playing the type of multiplayer game that you want to play. That is to say, if you want a hacked game, join that kind of game or start it up; if you want a clean game according to AD&D rules without interference from hacked or edited characters or players who don't want to play as a team, then you need to find those players.

# Volo's Guide to Baldur's Gate

**Manual II** 



# **Volo's Personal Introduction**

This suidebook is one of the very finest in my onsoins tour of the Realms - I can suarantee that you'll find no more diligent suide than your humble servant. Volothamp Geddarm. I've spent the past six months journeyins around the fine port city of Baldur's Gate and subjecting myself to horrors beyond belief in my quest to bring this information to light. Poor food, small beds, drafty accommodations - no peril is too vast for your friend and compatriot, Volothamp Geddarm.

In thy service!

Volothamp Geddarm



Volo? Aye (sigh). I've spoken to ye before about his "accuracy", but he is getting a little better. Maybe that makes his writing more tolerable. Perhaps.

Elminster



# Part I: BACKGROUND

# Overview of the Realms: the World of Baldur's Gate

elcome to the Forgotten Realms and the world of Faerûn! (Fay-ROON). A land of magic and adventure, Faerûn is a continent hugging a larger world, which in turn is the third world of eight orbiting a central sun, which is encapsulated in a crystal sphere within a swirling chaos, which is only one in a myriad of alternate dimensions. But for the races of Toril – for the elves and dwarves and gnomes and halflings and humans – Faerûn is a very important place: it is home.

Abeir-toril (Ah-BEER Tor-RILL), more commonly called Toril, is the name of the orb that Faerûn and the Forgotten Realms are set upon, just as Earth is the orb that Eurasia is set upon. The name is archaic, meaning "cradle of life," and is rarely used in everyday speech. Abeir-Toril is an Earth-sized planet dominated by a large continent in its northern hemisphere as well as a number of other large landmasses scattered about its surface. This northern continent is called Faerûn in the west, Kara-Tur in the east, and Zakhara in the south. It is the primary purpose of this tome to deal with the western portion of this huge landmass, in particular the region in Faerûn between the Sea of Swords and the Inner Sea, and more particularly the area around the city known as Baldur's Gate.

### The Sword Coast

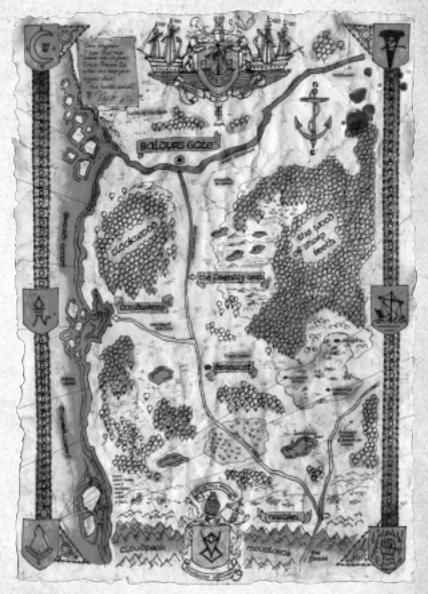
For years, the lands between Waterdeep, a huge city far north of Baldur's Gate; bustling Amn to the south; the Sea of Swords to the West; and the Wood of Sharp Teeth to the East have been thought of as the Empty Lands - a vast, stretch of wilderness folk venture into only to get from one place to another. Legends abound of grisly fates that befell unfortunate travelers at the hands of the orcs, trolls, hobgoblins (and worse!) said to infest the area in veritable armies. In recent times the caravans have begun to see a new menace - raiding parties of humanoids who plunder mainly the miners in the Cloud Peak mountains north of Amn. Thanks to both human and bestial predators, the trip has always been dangerous hence the name Sword Coast. Down through the ages, many folk have dreamed of founding a kingdom in this verdant valley hidden in the moors. The area is littered with the ruins of failed dreams abandoned villages, empty towers and dungeons - as well as the occasional town, city, or keep, such as Baldur's Gate, Beregost, Nashkel, the Friendly Arm Inn, and Candlekeep. This guidebook directs the traveller toward the sights and lodgings in the cities.

Those not travelling with a caravan in the Sword Coast are warned to hire escorts of armed, trustworthy adventurers!

Zane\* was not far wrong, but the Coast today is also home to one of the two largest and most powerful cities in the region, Baldur's Gate (the other, far inland, is Iraebor). From its gates south to Amn, the Coast on either side of the Coast Way road is pleasant, verdant farmland. North of the river Chionthar as far as the Way Inn, the land is more sparsely inhabited and more dangerous, but it serves as a hunting range for those who must kill wild game to eat and as homestead for lonely pioneer farmers. Travelers are warned that lawlessness is swiftly dealt with by ready, veteran patrols in the lands held by the nobles around Baldur's Gate. Throughout the rest of the Coast, the traveler's best protection is a ready blade and friendly magic close at hand. Brigands, dopplegangers, and kobolds are an ever- present danger. Many brigands stay in roving encampments, living off stolen livestock. From such bases they raid travelers, warehouses, and weak settlements at will, particularly at night or in bad weather. On the other hand, game is plentiful for travelers throughout this region.

\*Zane Hellar of Amn, the famous senior cartographer of the Merchants' League, on describing the coast between Waterdeep and Amn: "Leagues upon leagues of lawless waste, home to pirates and outlaws who prey on those who must go north or south while depending on the Sea of Swords as their guide, beeping it in sight so as not to lose their way."

- Volo



Map of the Sword Coast

Baldur's Gatem

# Candlekeep

I understand your home is Candlekeep, so you probably remember more about it than I do, my friend. All apologies for any errors! -Volo!

This citadel of learning stands on a volcanic crag, overlooking the sea. It is a many-towered fortress, once the home of the famous seer Alaundo, and it preserves his predictions along with all the written records and learning of the Realms that can be assembled. Candlekeep is certainly no tourist resort, but there is a store, a temple, and a fair inn here. The price for most travelers to enter the Keep proper is a book. Those wishing to examine any writing in the Keep's library must gift Candlekeep with a new tome of no less than 10,000 gp value.

This applies to you as well, even though you called the keep home for many years. The monks make few exceptions, and only their true membership is exempt from the entrance fee. It was apparently Gorion's influence alone that allowed you free access. Such strict enforcement of a rule is simply not to my tastes. -Volo



The monks of Candlekeep (who claim to be non-denominational, and call themselves the Avowed) also purchase certain books brought to them and even commission agents in great secrecy to procure writings they desire. Those who wish to browse in the library must normally be sponsored by a known mage of power, so many books given to Candlekeep in payment are minor spellbooks.

This community is ruled by the Keeper of the Tomes, assisted by the First Reader (the second in authority and traditionally the most learned sage of the monastery). There are up to eight Great Readers under these two offices, who are assisted by the Chanter, the Guide, and the Gatewarden. The Chanter leads the endless chant of Alaundo's prophecies, spelled in this duty by three assistants, the Voices of the North, South and East. The Guide is in charge of teaching acolytes, and the Gatewarden deals with visitors, the security of and supplies for the community, and with the clergy. The central, highest fortress of the Keep is surrounded by a terraced rock garden of many trees. There are rumours of vast dungeons beneath the keep, dating from ancient times, when they were used as burial chambers for the wisest scribes.

Except in rare cases no visitor can remain in Candlekeep for more than 10 days at a time, or enter the monastery less than a month after leaving it. Order in the Keep is kept by the Gatewarden's five underofficers: four Watchers and the Keeper of the Portal, all five of whom have a force of armed monks as assistants.

The Seekers are the lowest monks. They research and fetch and carry. Above them are the Scribes, who copy out works or compile books to sell from various sources in the library – the chief source of income for the community. Above the Scribes are the Chanter and the Readers. The current Keeper of the Tomes is Ulraunt, a proud and haughty minor mage. The current First Reader, Tethtoril, is often mistaken by visitors for the Keeper because of his intelligent, regal, and sensitive demeanour.

Candlekeep has but one absolute rule: "Those who destroy knowledge, with ink, fire, or sword, are themselves destroyed." Here, books are more valuable than people.

# **Baldur's Gate**

This port city is shelter and lifeline for the folk of the Coast. It offers the discerning shopper a wide selection of goods – there are a total of six major inns, six main taverns, seven general stores, six primary temples, and a full-service magic store, along with hundreds of lesser buildings. Baldur's Gate is a tolerant but well-policed city of merchants, and quiet trade and business are the general order of each day. The Flaming Fist Mercenary Company, over a thousand strong, is based in the city. Every tenth person or so is a member of the Fist or a watch agent (well, spy), skilled in battle and within a breath or two of numerous armed allies. The visitor can freely stroll and shop. The city has a system of magical lamps that provide light to its inhabitants in the evening and the night hours, which is one reason why the crime rate is so low (keeping the merchants and storekeepers happy!)

The city is named for the legendary sea faring explorer Balduran, who long ago sailed past the elven homeland Evermeet in search of the rich, fabled isles of Anchoromé (pronounced "Ang-kor-OH-may"). Balduran returned with tales of strange, vast lands across the seas. He also brought back great wealth, and scattered it about his sparsely-settled home harbour, commanding that some of it be spent on a wall to protect against tribal orc and barbarian raids (still a problem in the area, in those long-ago days). Then he set sail again for the wondrous lands he had found. Balduran never returned.

Whatever Balduran's true fate, his money was spent on a splendid city wall. Within its protection, building went on at a great pace, soon expanding beyond its confines. The wall was built by farmers who put it around their own holdings, excluding the actual harbour from its protection. This allowed them to tax all carts coming up from the docks to the protection of the walled city. The colleagues of Balduran, sea captains to whom the harbour was home, angrily insisted that the gate by which southern trade and the harbour traffic entered the city was "Baldur's Gate," and they refused to pay for entering. The strife ended in the overthrow of the enriched farmers and the seizure of the city (which came to be called Baldur's Gate) by the sea captains.

The four oldest captains, their days at sea drawing to a close, turned over their ships to younger sailors, who in turn supported their installation as rulers of the fledgling city. The four called themselves "dukes" as a joke, but the titles proved useful when dealing with other rulers, and they were later glorified by the appellation "grand." Now called the Council of Four, elected by the populace for life (or until resignation), the present grand dukes are Entar Silvershield (a high level fighter), Liia Jannath (a powerful wizard), the adventurer known only as Belt (a strong fighter), and Eltan (the commander of the Flaming Fist mercenary company).



Buildings in Baldur's Gate tend to be tall and narrow, with slit windows located high and covered with shutters to block out winter winds and nesting seabirds. Tall among them rises the grandlyspired ducal palace of the four ruling grand dukes, known as the High Hall - a place for feasts, court hearings, and administrative business. Not far from the palace stands the High House of Wonders, consecrated to the deity Gond. It is the by far the largest of the Gate's three temples. Its spreading eastern wings face the Hall of Wonders, also on Windspell Street, where the more successful of Gond's inventions are displayed to the public. Not far from the Hall of Wonders, near the Black Dragon Gate, is the Wide. This huge open space is the Gate's market. It bustles day and night, and is usually "open space" only in the sense that there are no buildings. Temporary stalls, bins, sale tables, and shoppers thronging to them usually crowd shoulder to shoulder. Outside the Wide, Baldur's Gate lacks colourful landmarks. The ever-present damp discourages the use of banners, open shops, and the like.

Those wishing to overindulge in drink and in the company of the opposite sex are directed to the Undercellar, a little-known, damp, dark warren of linked cellars entered just off the Wide.

These are but a few of the many landmarks of this fine city. For the rest, I refer you to the excellent city map I have prepared for would-be adventurers within Baldur's Gate. I've tried to indicate most of the inns, taverns, stores, and temples there for you, my friends - Volo

#### Hall of Wonders - Museum and Shop

This huge high-pillared stone hall displays the grandest glories of Gond to the faithful and the curious. Its cellars contain replicas of the wonders on display. Folk come from afar to see the marvels here. Many go away thoughtful, determined to create similar devices of their own and save themselves the awesome prices charged by the clergy of Gond. The Hall is dimly lit by enchanted glowing globes and is staffed by ever-watchful priests of Gond. It is crowded with gleaming mechanisms that represent the more successful inventions devised for the greater glory of Gond Wonderbringer, god of artifice, craft, and construction. The High House, its parent temple, faces it across Windspell Street. The Hall has held many marvels over the years. Currently on display are many small devices and a few large pieces. Many of the small devices seem to be locks or strongboxes so devised as to look like something else, from goblets to statues to chairs. The larger items include a mechanical scribe, a steam dragon, a pump of Gond, an everlight, a fan chair, and a farseer. Unless one tries to damage, move, or tamper with a device, or states a clear and serious intent to purchase, the priests are usually far too busy fending off everpresent, awe-struck gnomes - who travel to the Hall daily to gawk

tirelessly at the wonders there – to speak to visitors. The devices on display in the main Hall are the work of priests, who duplicated original prototypes, and the originals aren't for sale under any circumstances.

#### **Elfsong Tavern**

This tavern is the local watering hole, meeting place, and hiring spot for adventurers. A popular destination for pirates and outlaws on the loose in the Coastlands, it is a place the watch turns a blind eye toward, unless rowdiness and battle erupt. Those wishing to fence stolen goods, hire unusual folk for unrespectable tasks, and hear tall tales of daring adventure often come here early and stay late

The tavern is named for an unusual haunting – a ghostly female elven voice heard from time to time all over the establishment. It isn't loud, but can be heard clearly everywhere, and is both beautiful and mournful. No one is sure just who the singer is – although it's clear she's singing a lament for a lover lost at sea – or how the haunting came to be. No other music is permitted in the Elfsong.

The ground floor is devoted to a taproom that serves melted cheese sandwiches (spiced or unspiced, as you prefer), pickles, and fist-sized twists of dried herring – and drinks of all types, of course. Several dark, twisting stairs lead up to private meeting rooms that can be rented by the candle (the time it takes a short taper to burn down) or an evening. Those with enemies are warned that the dimness on the stairs has concealed many a seeking knife thrust or poisoned hand crossbow bolt.

The bartender has a prediliction to spread potentially useful gossip and rumours, but only when his palm is weighted and some drinks are quaffed. Patrons can – and are expected to – go armed when in the Elfsong, and the known rule is that all beings need to protect their own backs.

#### The Blade and Stars

This inn is named for its enchanted signboard, looted from a ruined village in Amn after a long-ago trade war. It's a large black sign displaying a curved saber held by a delicate, long-fingered female human hand. The sign is enchanted so that stars wink and slowly drift around the blade. The inn itself is less exciting, but still a good, safe, clean, pleasant place to stay.

The Blade is a long, tall building with attached stables and kitchens on one side and balconies opening out of upper rooms on the other. Its furnishings are clean and fairly new. There's a small



lounge off the front lobby for guests to meet citizens in. Vigilant stairwatchers on staff keep track of guests' comings and goings, discouraging street thieves and even dopplegangers, who are a growing problem.

Rowdy or reckless guests are warned, once – and if something else happens, firmly asked to leave. On cold nights, the proprietor, Aundegul Shawn, is happy to talk, but only when his palm is liberally greased with gold.

#### The Blushing Mermaid

The Mermaid is known up and down the Coast lands as a meeting place in which to conduct illicit business for folk who are dangerous or criminal. It is a noisy, brawling establishment. I can recommend it only to those who go well armed, who know how to use their weapons, and who bring lots of loyal friends with similar skills.

The Mermaid is a long, low, ramshackle place with a confusing maze of wings, outbuildings, stockaded enclosures, and stables surrounding it on three sides – the better to give cover to those trying to approach or leave unseen, most Baldurians say. It has at least four levels of cellars – many more, some say – and rumours abound of secret passages, or even connections to an underground stream connecting with the harbour.

Rooms at the Mermaid are low-ceilinged, dingy, and apt to be furnished with mismatched pieces that have seen better days. In general, they are loot-and-salvage pieces that have seen heavy use since their installation here. The visitor will find in the Mermaid an astonishing collection of smooth-tongued, old sea dogs nursing drinks at all hours. Each one is a contact person for this or that

# Maybe Volo means the sewers? Not a stream I would much fancy crossing - Elminster

cabal, thieving brotherhood, smuggler, mercenary band, fence, panderer, or other shady professional interest. Negotiations with such contacts usually consist of a nasty grin and a case of temporary deafness until at least a few coins are given – whereupon they recall their voice, hearing, and manners, and inquire as to your own fortune. Once satisfied the coins you've dropped are of good quality, he'll tell you what you want to know and arrange a meeting, or send you to a contact who can. I report all this secondhand, of course! A stay at the Mermaid is apt to be safe, so long as one avoids battle and does nothing overly insulting or stupid. Beer at the Mermaid is sea ale (thicker and more bitter than most tongues find enjoyable), stout, and a light, golden-hued lager from Mintarn. No wines are available, but one can get whisky

strong and smoky enough to strip paint or tar from wood. It brings tears to the eyes of most who drink it, and probably worse things to their insides!

#### The Helm and Cloak

This grand inn, rooming, and feasting house is favoured by those who've lots of coins to spare – both citizens of the Gate, who enjoy the dining room, and travelers. There's even a floor of long-term rental rooms. Most of these are currently occupied by members of the Knights of the Unicorn, romantic adventurers described by a regular patron as elegant buffoons. The Helm is the fashionable place to dine and chat, much favoured by those of power. Many an important business deal or alliance has been negotiated in its luxurious alcoves. The Helm avoids the haughty and gaudy, unerringly choosing the best of informal good taste, traditional furnishings, and thoughtful service. Warmed robe and slippers are brought to your room when you're heard to rise in the morn. There's also mead (very ordinary) and cinnamon-spiced milk available (hot or cold, as you prefer), but no beer of any sort to be had.

"We're not running a tavern, here m'lord," sniffed one of the senior servants to me, when I inquired why - Volo

#### Three Old Kegs

This cozy timber-and-stone inn has three old kegs hanging from a roof pole in place of a signboard. Those bold or whimsical enough to enter and stay will find one of the best inns in all Faerûn. Everything is comfortable and a little shabby, but the staff is quiet friendly. Where there aren't paintings, there are bookshelves crammed with old diaries, travel books, collections of ballads and legends, and grand and overblown histories of heroes. Regular patrons snooze and read the days away, rousing themselves from time to time for a glass of wine, mug of broth, or a game of dice, cards, or shove-skittles. Both the wine and the broth are excellent, but they, along with iced water and dark and nutty malt bread, are the only fare to be had in the place. The thick beastskin rugs, paneling, books, and tapestries absorb most sound. The Kegs is a quiet place. Come here for a reasonable and comfortable rest, a haven against the bustle of business or adventure. Patrons are asked to keep their weapons in their rooms, and excessive rowdiness is not permitted. Drunks often awaken in the morning to find themselves sleeping out back in the hav pile by the kitchen door. The innkeeper is a tall, quiet man with a mane of long, curly black hair and a sword scar that runs from his nose diagonally across one cheek. His name is Nantrin Bellowglyn, and he's a

Tethyrian noble's retired guard who fled that land when civil strife erupted and his lord was slain.

#### **Beregost**

Tired travelers on the Coast Way between Baldur's Gate and Amn often stop in Beregost. Beregost is located just off the road about a day's travel south of where the Way of the Lion branches off from the Coast Way. This town, while much smaller than Baldur's Gate, boasts three inns, two stores, a magic shop, a temple, and a decent tavern. It's within reach of the northern borders of Amn. Merchants of that land often use it as a rendezvous for caravan assembly before attempting the perilous overland runs north to Waterdeep or east to the Sea of Fallen Stars. As a result, this small town gets very crowded at unpredictable intervals.

Begun as a farming village under the protection of a school of wizardry, Beregost is now dominated by the Song of the Morning, a major temple to Lathander.



The other point of interest near Beregost is the ruin of Ulcaster's school. The mage Ulcaster, a conjurer of note, founded his school over 300 years ago – but grew too successful, attracting would-be wizards from all over the Sword Coast. Calishite mages came to fear the school's power and destroyed it in spell battle, though Ulcaster himself disappeared during the fray and was never found.

The school burned to an empty shell, which still stands on a hill east of the town. Local fear of the ruin, which is said to be haunted by spell-casting phantoms, has caused Beregost to expand to the west of the Coast Way road, leaving the hills east to the sheep. On a related note, Beregost has only one tavern, called the Burning Wizard (of course!).

The governor of Beregost is Kelddath Ormlyr. Although there is a five-person town council, the governor's word is law, and he is a tireless proponent of farming, business, and urban improvement. He is also Most Radiant of Lathander (high priest of the temple), and his temple troops police the town, keeping it safe. In this, he has two powerful allies: the wizard Thalantyr, a conjurer of great repute, and the smith Taerom "Thunderhammer" Fuiruim.

#### **High Hedge**

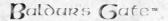
West of the main settlement of Beregost stands High Hedge, Thalantyr's estate. Thalantyr is a courtly man who can sometimes be seen walking about the countryside, his long, black staff in hand. Locals say he's interested in far-off places and things, and is sometimes absent for long periods. Those who've seen his abode say that it's a dark, turreted stone house.

#### Thunderhammer Smithy, Armour Maker and Weaponsmith

Taerom "Thunderhammer" Fuiruim is a burly giant. His chestnut hair and mutton-chop whiskers are now shot through with gray and white, but his huge hands remain strong and deft. He is a master armourer, and his warmongery equals the best in Faerûn. On several occasions he's made items for Thalantyr to enspell, and even dwarven smiths admire his work. Taerom keeps over a dozen apprentices busy with all the orders that come his way (mainly from Amn). He fights with a huge iron staff and has been known to slay gnolls with a single blow, but is generally a quiet man. He is not given to leadership, but is respected in town more than anyone else.

## The Burning Wizard

This tavern is a bustling place, favoured by the locals and visitors. Acolytes of Lathander are trained to keep lively conversations and entertainments going here. This is a good little place, with several small rooms adorned with bric-a-brac donated by loyal regulars. It's a delight to find enough cushions in a room to let one sit up in bed in comfort!



#### Feldepost's Inn

Named for its now-deceased founder, this is an old and comfortable place. Service is careful and kind, if a trifle slow, but a room comes with a fire alight (except in hot weather), and a warm bath that is filled by several old men of many smiles but few words. The food is superior. Don't miss the cheese and cucumber buns, or the onion and mushroom tarts served by the hearth in the evenings. (The tarts are free if you're ordering drinks). The inn cellar includes an excellent sherry.

#### The Red Sheaf

Folk come to the Sheaf for fast service. This inn prides itself on getting you to your room or to a board in the dining room as quickly as possible. If the weather is cold or wet, you'll find yourself in a warm house robe before a crackling fire just as quickly, with your wet things taken to the warming room behind the kitchen to dry on warmed stone shelves. This is Beregost's largest inn and is favoured by merchants wanting to hold business meetings or sit in quiet.

#### The Jovial Juggler

This inn is on the edge of town, on the west side of the road. Its huge sign depicting a laughing carnival juggler in jester-like garb identifies it instantly. It's an average roadhouse, but young Beregostans love it – it's their dancing and drinking club. It outpays Feldeposts for minstrels and other entertainers, and there's scarcely a night at the Juggler without some sort of loud revelry. In addition there is almost continuous feasting complete with oxen, hogs, and boars roasted whole. Thankfully, all of that's confined to one wing, so patrons can get some sleep!

# The Friendly Arm Inn

This walled hamlet located on the Coast Way several days north of Beregost consists of a stone keep (the inn) with stables, gardens, a horse pond, and caravan wagon sheds. It also shelters a few houses, a large meeting hall with a many-pillared entrance, a small store and magic shop, and a temple to Garl Glittergold, chief god of the gnomes. The Friendly Arm was once the hold of an evil priest of Bhaal who was destroyed in undead form by a band of adventurers led by the gnome thief and illusionist Bentley Mirrorshade. Bentley set his comrades-at-arms to work renovating the keep, and it soon opened as a fortified waystop on the Coast Way in territory often endangered by brigands and raiding bands of orcs, kobolds, bugbears, and trolls. Though these perils have lessened somewhat since the Arm was founded, the safe, clean inn is still a favourite stop.

#### The Temple of Wisdom

This low building has interior walls studded with gems and gold nuggets. Guarded by many illusions, it is a temple to Garl Glittergold, primary deity of the gnomes. Human worshippers, some of whom have dubbed the place the Shrine of the Short, are welcomed here

#### The Friendly Arm

Inside the walls of the Friendly Arm, peace is maintained by a common agreement among guests that this be one of the rare neutral havens in the Realms. Of course, there is always the magic and adventuring help Bentley can call on, and the rumour that some of the fetching barmaids are really iron golems concealed by powerful illusions! I was unable to confirm this belief beyond learning that one serving wench has a grip like iron – before she threw me back out of the bedroom she was tidying! (Perhaps the inn was named after her. She did help me up afterward.) The energetic, and affable hosts of the Arm are Bentley and his wife Gellana (who also presides over the temple). The pair are kind, perceptive, and could probably deal an Amnian merchant out of his last copper piece - no small task! The house they keep has large, airy rooms, and good, simple food. Everything is clean, cheerful, and uncrowded – unless there's a meeting going on - the Arm has become a favourite spot for business gatherings and negotiations alike.

#### **Nashkel**

South of Beregost and north of the Cloudpeak mountains is the village of Nashkel. Rumour is that it's a nice place, but I haven't had time to visit there myself. I have heard that it's a little smaller than Beregost, but has a temple, an inn, two stores (one reputed to sell some magical goods), and a fine tavern. I'll try and journey there in my next sojourn through the Sword Coast– if you hear that I stay away because I am frightened of kobolds or some evil presence in the mountains, I am here to say that is not the case!

# Gullykin

This small village of halflings is in the eastern part of the Baldur's Gate region. I didn't make it there after I heard about the kobolds around Nash... I mean, because I've never been partial to halfling holes. But the halflings have at least one temple, so it might be worth your while to have a look, if you're out that way, that is.



# Power Groups of the Sword Coast

n addition to the various cities and towns, there are a number of other powers within the Realms, all operating to their own ends, and often ignoring national boundaries. These are secret societies, cults, and adventuring companies that seek to put forward their own agenda to further their cause.

# The Harpers

The Harpers are a semi-secret society based in the Heartlands, The Harpers have seen a number of incarnations through the years, with rising and falling levels of political power. They are primarily a group that is allied with a number of good churches, and are receiving support from powerful neutral parties, including druidic circles. Their aim is to keep the dangers to civilisation at bay, including goblin raids, dragon flights, and the insidious control of other groups such as the Zhentarim, Red Wizards, the Commer, or the Cult of the Dragon. They believe in the power of individuals, the balance between the wild and the civilised. and the good of humankind and its allied sentient races. They also believe in preserving the tales of the past, so that one may learn from those tales for the future. The Harpers attract a wide variety of character types, but this society is most attractive to elves, rangers, and bards. Harpers are spread throughout the North and the Heartlands, often operating in secret. They are by their nature meddlers, and often operate alone or in small groups to achieve their ends, Except when battling long-term foes, it is unimportant to them if their name is connected with their actions (their own tales and songs are another matter). The Harpers are an amorphous organisation, and as such have no main base of operations. The Harpers are a force of good in the Realms, and goodaligned characters may find themselves being aided by unseen allies if their business aids the organisation. The only hint as to these allies' identity is the harp and moon symbol of the group.

#### The Iron Throne

Independent merchants generally tend to be individuals who deal on face value and (at least reputed) honesty. They also tend to stay out of politics, other than currying the favour of whoever or whatever is currently in charge of their favourite watering holes and way stops. Merchants trust to their luck but hire mercenaries as protection, and enough of their goods get through to make them profitable. The rulership of the lands they pass through is up to others, including retired members of their craft, whom they trust to give them a fair shake.

An apparent exception to this is the Iron Throne, a mysterious organisation which has been operating over the past few decades. Despite its long existence, little is known of its purpose or the identity of its backers. The Iron Throne operates through agents, mostly low-level thugs and brigands who have only recently taken legitimate employment and entered into the service of the merchant roster. The turnover is apparently high, since Iron Throne agents often seem to lapse into their old ways. The Throne denies all complicity in any criminal acts by their agents, and replaces them regularly. The Iron Throne wishes to maintain a patina of respectability, regardless of how thin. Recently, the veneer has become thin indeed, for the Iron Throne has been charged with attempted assassination of competition, extortion, and thuggery, trading weapons to humanoid tribes, and trafficking in smokepowder, poison, and contraband. There have been frequent reports of conflicts between Iron Throne caravans and agents and those sponsored by the Zhentarim. The Iron Throne has recently been banished for a year from acting within Cormyr, and many suspect them of branching out to new locales.

The masters of the Iron Throne are at present unknown, and have to this date resisted all attempts to magically divine their identities or intentions. This indicates some level of magical ability or protection on their parts, and rumours are rampant. Some say that the Iron Throne members are secretly agents of the Zhentarim, or of Cormyr, and previous actions against those groups are only to hide their trail. Some claim that a god is involved, such as Cyric or an even darker power (if such a thing is possible). Other rumours point to undead beholders, expired deities, sentient lizards, or paleblue sea giants as the true masters of the merchant company and the secret of its power. The truth remains to be seen.

#### The Red Wizards

The Red Wizards are the rulers of Thay, and the powerful ruling Zulkirs of that land are chosen from among their numbers. The Red Wizards are abroad throughout the Realms as spies and agents of their kingdom. Their actions are supposedly for the good of their home government, but each Red Wizard has his or her own agenda to pursue. The stated goal of the Red Wizards is to establish Thay as the superior political and magical force in the Realms. The Red Wizards encountered in the Realms may be working toward this end, advancing their own causes, or seeking to discredit others, including other Red Wizards. The Byzantine plots of the Red Wizards are so involved that it is often difficult to determine where one ends and another begins. The Red Wizards are many things, but one of the things that they are not is subtle. Swaggering, boastful, loud, insulting, and dangerous, yes, but never subtle.



It takes great control for a Red Wizard to affect personal humility, no matter how slight, or tolerate even the most subtle reproach to the superiority of the Thayvian people. Despite this, there are always (apparently) new Red Wizards to challenge adventurers.

#### The Shadow Thieves

The Shadow Thieves are a wide-ranging guild of thieves, spies. and assassins who perform particularly dangerous, evil-aligned, and lucrative ventures. Their activities, unlike those of most thieving guilds, are not limited to a single city, and they range the length of the Sword Coast from Luskan to Calimport. A group directly opposed to the Lords of Waterdeep and all their allies, the Shadow Thieves are based in Athkatla, in Amn (south of Baldur's Gate). where they have a massive training complex and a testing ground for the assassins they sponsor. This group was once the thieves guild of Waterdeep, until they were driven out of that city by the Lords of Waterdeep. The Shadow Thieves have sponsored an assassins guild in Athkatla with the eventual aim of slaving all of the Lords of Waterdeep. In the meantime, this secretive organisation appears to have reached some sort of agreement with the merchant lords of Amn, who would benefit from turmoil in their trade rival. Waterdeep (and perhaps also wish to avoid being on the assassins' list of targets themselves). Under this pact the merchant lords leave the Shadow Thieves alone and are in turn left alone. The Shadow Thieves operate up and down the Sword Coast; their trademark is a black silk mask impaled upon a stiletto blade (usually used in assassinations, or left behind at the scene if a garrote or poison is employed instead). No names, descriptions, or even numbers of Shadow Thieves are known; extremely experienced operators are thought to be few.

## The Zhentarim

The Black Network of the Zhentarim is a not-so-secret group of mages, priests, and warriors devoted to the task of dominating trade, and therefore power, throughout the Heartlands region. To that end they work to achieve the downfall of an ever-increasing list of opponents, including the Dalelands, the Harpers, rival Moonsea cities, the Cult of the Dragon, Cormyr, Sembia, and anyone else who gets in their way. That which cannot be infiltrated and controlled must be cowed into obedience or destroyed.

The Black Network is active throughout the Heartlands, but currently has three major bases of operations. Darkhold has been established as a base within the Far Hills (a few week's east of Baldur's Gate), and stands as a terminus in the Western Heartlands for caravans from the northern, southern, and eastern Realms. The

Citadel of the Raven, on the borders of Thar, is a major military base as well. The third headquarters, and birthplace of the organisation, Zhentil Keep, has been less influential over the years owing to the rise of the church of Cyric. Despite having a major figure in the church in their employ, the Zhentarim have been less than effective in dominating the new faith, in contrast to the degree of control they had over the church of Bane. As a result, most of the daily deviltry of the Black Network comes from the other two locations, which have the added advantage of having no native civilian population to get in the way (or lead a revolt).

Trade is a major component of the Zhentarim's income, and they are not limited morally to the transport of ores and finished goods – they also do business in poisons, contraband, weapons, and slaves. Conquest is also high on the Zhentarim agenda, often using the forces of Zhentil Keep or another catspaw such as Voonlar or Llorkh. They also make extensive use of humanoid tribes and mercenaries, usually promising payment with the spoils of pillage after the battle. The chief intent in battle is to punish enemies or weaken rivals, and it is usually implemented after failure to take over the community from within.

# The Mages of Halruaa

A rising presence in Faerûn comes from the South, from the mystical and near-legendary land of Halruaa. This land is reputed to be controlled by powerful wizards, and wizardry there is incorporated into common use. It is a land where castles float on the breeze, water runs uphill, and even the meanest scullery maid knows a few cantrips to make her job go smoother. The true nature of Halruaa is best described by those who have pierced its mountainous borders.

In Faerûn, these mages are best known for their flying ships, which are slung beneath great bags filled with volatile gases. These flying ships are the hallmark of the Halruaan mage, and often appear off the coasts of many port cities in the Realms, approaching from the water, in the manner of standard craft, but remaining "above it all." The merchant-mages who control these crafts seem above it all as well, dealing in few items, often of little worth to their owners, and paying extravagant prices. It is said that the Mages of Halruaa seek the perfect components for their mighty spells, while others say the act of trading is merely a cover for darker, more sinister acts committed when the ship is in port. What is known is that every sailor on these ships has magical abilities.

It has been increasingly apparent that the Mages have a second set of operatives at their command who work more quietly within the great trading cities of the North and the Heartlands. These are



shopkeepers, merchants, and common traders who act as the eyes and ears of the Halruaans, keeping abreast of new developments, particularly the appearance of powerful items of magic. Such artifacts are regularly sought out by the Halruaans, though whether to research them, destroy them, or merely keep them out of the hands of others is unknown. It is known that often after a powerful relic has been unearthed, the city where it appeared receives a visit from the great floating ships of the Mages of Halruaa.

Caution is advised when dealing with any of these factions. I fear some may be even more influential than Volo indicates.
-Elminster

# Major Characters of the Sword Coast

See above summary for more people – particularly the Dukes of Baldur's Gate and other notables in that fair city. These below are a few of note that I also wanted to mention to you, dear readers

—Volo

#### Drizzt Do'Urden

(Dritst Doe-URR-den) Drizzt the dark elf (Chaotic Good, drow elf male, ranger 16th level). A renegade drow ranger who has escaped the oppressive regime of his underground homeland, Drizzt Do'Urden is among the most famous of drow in the Realms owing to his deeds on the surface. He may be found abroad while engaged in acts of daring, particularly in rolling back the tribes of goblins and evil humans in the North. His fame and hatred of his former homeland. has made him a target of other drow who hope to earn favour with their evil goddess Lloth by killing the renegade. Drizzt wears mithril chain mail +4, a gift of King Bruenor. He wields two magical scimitars simultaneously. These scimitars are Icingdeath, a frostbrand +3, and Twinkle, a defender +5, which glows when enemies are near. His most prized possession is a figurine of wondrous power of an onyx panther. The panther's name is Guenhwyvar. He doesn't use the panther unless severely taxed, as he is limited to using it for a certain period of time each day.

#### **Elminster**

(El MINN-ster) Elminster the Sage (Chaotic Good, human male, wizard 29th level). The exact age of Elminster is unknown and his year of birth unrecorded. From his tales, it is suspected he learned his magical arts at the feet of Arkhon the Old, who died in what is now Waterdeep over 500 years ago, and he may have been in Myth Drannor near that magical realms final days. The exact nature of these claims remains unproven, but most Realms natives who know him consider Elminster an eternal force in the world. The Sage currently makes his abode in the tiny farm community of Shadowdale, living in a two-story house overlooking a fishpond with his aide and scribe, Lhaeo. He is often abroad, both elsewhere in the Realms and in other planes, where he hobnobs with the great and the not-so-great in a relentless pursuit of knowledge. Elminster may be the most knowledgeable and wellinformed individual in the Realms\*. His areas of specialisation are the Realms and its people, ecologies of various creatures, magical items and their histories, and the known planes of existence. Elminster no longer tutors or works for hire save in the most pressing cases. He seems to prize his independence and solitude, but on several occasions has opened his tower to newcomers and visitors. Many of Elminster's former students and allies include some of the most powerful good



individuals in the realms, including some of the Lords of Waterdeep; the Simbul, ruler of Aglarond; and the group known as the Harpers.

\*Though this may be only his own opinion, it is often voiced in his discussions with others -Volo

# Volothamp Geddarm

Volo (Chaotic Good, Human Male, Wizard 5th level). A roguish magician known for his neatly trimmed beard, stylish beret and acid tongue, Volo is a feature throughout the Realms – a brief feature, since his honesty in reporting often puts him at odds with the local merchants, constabulatory, and wizards. He has written a number of works, including a popular series of guides to various cities and Volo's Guide to All Things Magical, a suppressed work dealing with magic "for the common people." Volo is an eminent sage who concerns himself with wizards and with the geography and lore of the Realms.

## Eminent indeed! - Elminster

As a result, he is a fountain of knowledge on subjects and more than willing to share the juiciest portions with whomever will listen. As a result, Volo must move around a lot in order to stay alive, which adds to his storehouse of information on geography, Heroes may find Volo anywhere in the Realms, usually on the run from this irate wizard or that angry innkeeper.

# The price of fame, or infamy? - Elminster

## Bentley Mirrorshade, Friendly Arm Inn

Bentley (Chaotic Good, gnome male, illusionist 10th level/thief 10th level). This industrious gnome illusionist abandoned life as an adventurer to run the Friendly Arm Inn in a keep he and adventurer comrades seized and cleared of monsters some 20 seasons ago. A clever, alert, curly-haired innkeeper who has a habit of humming when deep in thought and of scratching his large nose when concerned, Bentley's always a step ahead of troublemakers and misfortune. A veteran travelling Coast merchant called him "a master anticipator." Aided by his wife Gellana, he has made the Arm a safe, friendly, clean, well-defended spot, a "must" stop for overland travelers. There are persistent rumours that Bentley sponsors adventuring bands and is involved in half a dozen covert schemes or shady merchant cabals. He certainly never seems short of money. On several occasions he's hired mercenaries to bolster his defenses in the dead of winter or hired wizards to teleport needed items from far-off cities.

# Gellana Mirrorshade, Friendly Arm Inn

Gellana (Neutral Good, gnome female, priest 10th level). This guiet, observant priestess of Garl Glittergold runs the Temple of Wisdom in the walled inn community known as the Friendly Arm and helps her husband Bentley run the inn as a safe, secure place. Where Bentley is an expert at sniffing out the schemes of living folk and seeing what they'll need, try, and want, Gellana takes a longer view and is always looking at the larger picture. She ordered and oversaw the digging of deeper wells for the inn's water supply and the rigging of secondary pumps in case the main ones fail or are wrecked by orcs. She also planned the inn gardens, adding window boxes and rooftop beds to the ground plots, and making all garden locations produce food or herbs for the inn kitchens. Gellana welcomes humans to her worship services, and has made many converts. She has also become something of a folk hero among gnomes in western Faerûn as "the quiet and true power behind a gnome who made it." Gnome mothers often speak of her to their daughters as someone they should emulate if they'd like to share as large a slice of success.

# Most Radiant of Lathander, Kelddath Ormlyr, Beregost

Kelddath (Neutral Good, human male priest, 16th level). Governor of Beregost and high priest of the temple to Lathander there, Kelddath is a patient, energetic supporter of local improvement. He's always advising or lending money to new local businesses and to farmers trying to expand or modernise their holdings. His temple troops police the town attentively and try to prevent adventurers and others from exploring local ruins. Any rowdiness or lawlessness is swiftly and harshly dealt with. Kelddath wants Beregost to have a reputation for being the safest Sword Coast town in order to encourage trade and travel.

# Taerom "Thunderhammer" Fuiruim, Beregost

Taerom (Neutral Good, human male, fighter 5th level). This master armourer has his own smithy in Beregost and is a smith whose work is admired even by dwarves. Though he's grown white-haired with the passing of years, he's still an active, burly giant of a man. He keeps to himself, working at his forge, but can slay gnolls with a single blow of his12-foot-long iron staff. Taerom has often made items fine enough for wizards to enchant, but these days he's more apt to make small, useful things like hooks, locks, hinges, and coffers. He sports magnificent muttonchop whiskers and stands almost 7 feet tall, with shoulders almost 4 feet broad. He has a distinctive rolling stride.



# First Reader, Tethtoril, Candlekeep

Tethtoril (Lawful Good, human male, priest of Mystra, 18th level). This tall, impressive, and soft-spoken man is often mistaken for the Keeper of Tomes of Candlekeep. He is more intelligent, regal, and sensitive than his superior Ulraunt, by far – and Ulraunt knows it. Yet Tethtoril is unfailingly loyal, and diligent in his duties, often anticipating troubles and preparing beforehand to spare Candlekeep troubles – or Ulraunt any embarrassment. Most Holy Mystra often whispers to Tethtoril in his dreams, bidding him to do this or that – and in this way has led him to unearth spells from forgotten tomes; kept Elminster, Khelben, and the Harpers tolerated in Candlekeep; and prevented Ulraunt from being seduced by darker powers (most recently, Cyric).

He may not know it, but Tethoril is one of the safest men in all of the Realms. No less than 3 separate deities (Mystra, Oghma and Deneir) will directly intervene if he is threatened. Do try to be polite in his presence.

Elminster

# Thalantyr the Conjurer, Beregost

Thalantyr (Neutral Good, human male, wizard 17th level). An archmage of note, Thalantyr is a courtly, solitary man who enjoys walks in the countryside while armed with his staff of power. He dwells in a guarded estate known as High Hedge, west of Beregost. Once an adventurer who eagerly sought the lost magic of Netheril in crumbling ruins, he's now retired. And although he's left the perils of that profession, he'll help other adventurers with advice and spells for fees. He'll also warn them that they may find a lot more than they intended to, as he did – but won't be much more specific. One gathers from long conversations with him that he met some sort of horrible monster and was enslaved for a time, escaping only through luck. He is said to have won his freedom with spellbooks and other magical relics of Netheril that make him self-supporting, so that he need not travel the planes or go adventuring in Toril any longer.

# Keeper of the Tomes, Ulraunt, Candlekeep

Ulraunt (Lawful Neutral, human male, wizard 9th level). The head of fortified Candlekeep, Ulraunt is a proud scholar, one of the most learned – and one of the most haughty – people in all Faerûn. His sharp tongue, large nose, and dark-eyed, hawklike gaze have earned him the nickname "the Old Buzzard" among acolytes down the years – a term that has even crept into general use in the Coast lands. Ulraunt has access to more spells than most wizards see in their lives, and he reportedly keeps in practice casting them in his private turret

chamber and in caverns deep beneath Candlekeep. A secret passage is said to connect these heights and depths. He bears a magical staff of office rumoured to be a staff of the magi with extra, extremely potent powers. Ulraunt and those among the Great Readers who are wizards have access to spell scrolls all over Candlekeep – scrolls hidden behind wooden panels and within false tomes. Ulraunt's chief interest is acquiring ever more information, His aims in life are unknown beyond making Candlekeep the seat of a land of scholars and a power on the political stage of Faerûn. Several tales link him with young ladies of various noble houses, Waterdeep, and Tethyr in his earlier years – and there's a newer rumour tying him romantically to some of the icy-cold, haughty elven ladies who come to the Sword Coast from Evermeet.

# Some Monsters of the Sword Coast

his is by no means a complete list of the monsters you will encounter, my friends; I have seen many more in the area of Baldur's Gate myself. These are a few of the most representative, at least for the safer areas.

You'll probably run into these first, and if you're lucky you won't see any more!

Try not to venture too far away from the taverns, friends! - Volo

#### Black bear

A rather common omnivorous mammal, the bear tends to avoid humans unless provoked. Exceptions to this rule can be a most unfortunate occurrence.

Bears are, in general, large and powerful animals which are found throughout the world's temperate and cooler climates. With dense fur protecting them from the elements and powerful claws protecting them from other animals, bears are the true rulers of the animal kingdom in the areas where they live.

The so-called black bear actually ranges in colour from black to light brown. It is smaller than the brown bear and the most widespread species by far.

## **Brown** bear

The brown bear, of which the infamous grizzly is the most well known variety, is a bear of very aggressive disposition. Brown bears are more carnivorous than their smaller cousins, the black bears. The grizzly in particular will often bring down large game such as deer and elk.

Other types of bears have been seen upon the Sword Coast, but most species mind their own business unless provoked! -Volo

## Carrion crawler

The carrion crawler is a scavenger of subterranean areas, feeding primarily upon carrion. However, when such food becomes scarce or when it is threatened, the carrion crawler will attack and kill living creatures.

The crawler looks like a cross between a giant green cutworm and a cephalopod. Like so many other hybrid monsters, the carrion crawler may well be the result of genetic experimentation by a mad, evil wizard.

The monsters head is covered with a tough hide, but the body is not well protected. The monster is accompanied by a rank, fetid odour which often gives warning of its approach.

A drunken adventurer claimed one of these somehow immobilised the party he was travelling with and slowly devoured them... Grizzly! -Volo

## Dryad

Dryads are beautiful, intelligent tree sprites. They are as elusive as they are alluring, however, and dryads are rarely seen unless taken by surprise – or when they wish to be spotted.

The dryad's exquisite features, delicate and finely chiselled, are much like an elf maidens. Dryads have high cheek bones and amber, violet, or dark green eyes.

Dryads often appear clothed in a loose, simple garment. The clothing they wear is the colour of the oak grove in the season they appear. They speak their own tongue, as well as the languages of elves, pixies, and sprites. Dryads can also speak with plants.

## **Ettercap**

Ettercaps are ugly bipedal creatures that get along very well with all types of giant spiders. These creatures of low intelligence are exceedingly cruel, cunning, and are skilled in setting traps – very deadly traps – much like the spiders that often live around them.

Ettercaps stand around six feet tall, even with their stooping gait and hunched shoulders. The creatures have a short, spindly legs, long arms that reach nearly to their ankles, and large pot-bellies. The hands of ettercaps have a thumb and three long fingers that end in razor sharp claws. Their bodies are covered by tufts of thick, wiry, black hair, and their skin is dark and thick. Ettercap's heads are almost equine in shape, but they have large reptilian eyes, usually blood-red in colour, and large fangs, one protruding downward from each side of the mouth. The mouth itself is large and lined with very sharp teeth.

#### Ghast

These creatures are so like ghouls as to be completely indistinguishable from them, and they are usually found only with a pack of ghouls. When a pack of ghouls and ghasts attacks it will quickly become evident that ghasts are present, for they exude a carrion stench.



#### Ghoul

Ghouls are undead creatures, once human, who now feed on the flesh of corpses. Although the change from human to ghoul has deranged and destroyed their minds, ghouls have a terrible cunning which enables them to hunt their prey most effectively.

Ghouls are vaguely recognisable as once having been human, but have become horribly disfigured by their change to ghouls. The tongue becomes long and tough for licking marrow from cracked bones, the teeth become sharp and elongated, and the nails grow strong and sharp like claws.

# Giant spiders

Spiders are aggressive predators, dwelling both above and below ground. Most are poisonous and bite prey before devouring them, because unconscious victims are easier to carry to a lair.

Spiders have eight legs and eight eyes. They usually fit into two categories: web-spinners, which have bulbous abdomens and sleek legs; and hunting spiders, which have smaller bodies, larger heads and fangs, and hairy bodies and legs.

Most giant spiders are simply much bigger versions of the webspinning large spiders. Their poison causes immediate death if the victim fails the saving throw.

An Amnian traveller once shared with me a frightening tale of a spider the size of a horse with swords for arms and a plated hide!

....unrely there are varieties even fiercer still! -Volo

# **Gibberling**

They come screaming, jabbering, and howling out of the night. Dozens, maybe hundreds, of hunchbacked, naked humanoids swarming forward. They have no apparent thought of safety, subtlety, or strategy, leaving others with little hope of stopping their mass assault. Then, having come and killed, the gibberlings move on, seemingly randomly, back into the night.

The first impression of gibberlings is of a writhing mass of fur and flesh in the distant moonlit darkness. The pandemonium is actually a mass of pale, hunchbacked humanoids, with pointed canine ears, black manes surrounding their hideous, grinning faces. Their eyes are black, and shine with a maniacal gleam.

#### Gnoll

Gnolls are large, evil, hyena-like humanoids that roam about in loosely organised bands.

While the body of a gnoll is shaped like that of a large human, the details are those of a hyena. They stand erect on two legs and have hands that can manipulate as well as those of any human. They have greenish gray skin, darker near the muzzle, with a short reddish gray to dull yellow mane.

# Hobgoblin

Hobgoblins are a fierce humanoid race that wage a perpetual war with the other humanoid races. They are intelligent, organised, and aggressive.

The typical hobgoblin is a burly humanoid standing at least 6 feet tall. Their hairy hides range from dark reddish-brown to dark gray. Their faces show dark red or red-orange skin. Large males have blue or red noses. Hobgoblin eyes are either yellowish or dark brown while their teeth are yellow. Their garments tend to be brightly coloured, often bold, blood red. Any leather is always tinted black. Hobgoblin weaponry is kept polished and repaired.

#### **Kobold**


Kobolds are a cowardly, sadistic race of short humanoids that vigorously contest the human and humanoid races for living space and food. They especially dislike gnomes and attack them on sight.

Barely clearing 3 feet in height, kobolds have scaly hides that range from dark, rusty brown to a rusty black. They smell of damp dogs and stagnant water. Their eyes glow like a bright red spark and they have two small horns ranging from tan to white. Because of the kobolds' fondness for wearing raggedy garb of red and orange, their non-prehensile rat-like tails, and their language (which sounds like small dogs yapping), these fell creatures are often not taken seriously. This is often a fatal mistake, for what they lack in size and strength they make up in ferocity and tenacity.

Some have also noted small humanoids called 'tasloi' and 'Xvarts.'
While all are nearly harmless met singly, they always attack in packs. This is a good reason to travel accompanied, dear reader, if not just for the company. -Volo

#### Ogre

Ogres are big, ugly, greedy humanoids that live by ambushes, raids, and theft. Ill-tempered and nasty, these monsters are often found serving as mercenaries in the ranks of orc tribes, evil clerics, or gnolls.



They mingle freely with giants and trolls. Adult ogres stand 9 to 10 feet tall and weigh 300 to 350 pounds. Their skin colours range from a dead yellow to a dull black-brown, and (rarely) a sickly violet. Their warty bumps are often of a different colour – or at least darker than their hides. Their eyes are purple with white pupils. Teeth and talons are orange or black. Ogres have long, greasy hair of blackish-blue to dull dark green. Their odour is repellent, reminiscent of curdled milk. Dressing in poorly cured furs and animal hides, they care for their weapons and armour only reasonably well. It is common for ogres to speak orcish, troll, stone giant, and gnoll, as well as their own guttural language. A typical ogre's life span is 90 years.

Some more advanced ogres can even cast spells! -Volo
A rather melodramatic description of (admittedly formidable)
Ogre-Magi, which are no longer as rare as the casual
traveller might wish. -Elminster

# **Ogrillon**

The ogrillon is a species of half-ogre, being the fruit of an (unnatural) union between ogres and orcs. The ogrillon displays the general tendencies of its larger cousin with some exceptions. It is even more brutish and violent, and it normally learns to speak only ogrish and a handful of words of common.

The ogrillon is the about the size of an orc, and closely resembles one. One in ten is born with features and colorations very similar to those of ogres; purple eyes with white pupils, black teeth, yellowish skin with dull, dark green hair. The skin of an ogrillon of either type is covered with small horn plates, giving it a superior armour class and enabling it to fight without weapons. An ogrillon disdains armour and most other material items, retaining only a handful of gold pieces as a treasured belonging. It is uncertain why they would keep gold, except perhaps for luck. Perhaps we'll never know.

#### Sirine

Sirines are beautiful, human-like females, at home in any aquatic environment. They have human skin tones ranging to a light yellow-green, and their hair can be almost any colour, though silver and dark green are the most common. Sirines have beautiful figures and wear scanty clothing at best.

Most sirines are antisocial, so they try to drive intruders away, with evil sirines taking stronger measures. Other sirines are hungry for social interaction, and try to lure male humans or humanoids to join them for a time.

Sirines speak their own language and the language of the nearest intelligent races. They can breathe water and air, and they have infravision to a range of 120 feet.

#### Skeleton

All skeletons are magically animated undead monsters, created as guardians or warriors by powerful evil wizards and priests.

Skeletons appear to have no ligaments or musculature which would allow movement. Instead, the bones are "magically joined" together during the casting of an Animate Dead spell. Skeletons have no eyes or internal organs.

Be wary of all undead beasts. Aside from the ghouls, ghasts, and skeletons listed here, there are animated corpses, warrior skeletons, and even revived wolves known as dread wolves. Some of the most powerful undead, such as the vampiric wolves, are not even affected by normal weaponry and require magics in order to kill! - Elminster

## Wild dog

Smaller than wolves, the appearance of the wild dog varies from place to place. Most appear very wolf-like, while others combine the looks of wolf and jackal.

#### Wolf

The wolf is a very active, cunning carnivore, capable of surviving in nearly every climate. Shrouded in mystery and suspicion, they are viewed as vicious killers that slaughter men and animals alike for the lack of better things to do.

Northern wolves exhibit colours from pure white to black. Southern wolves are reddish and brown in colour. Although fur colorations vary with climate, all wolves have various features in common. They are characterised by powerful jaws; wide strong teeth; bushy tails; tall, strong ears; and round pupils. Their eyes, a gold or amber colour, seem to have an almost empathic ability.

#### Worg

Worgs are an offshoot of wolf stock that have attained a degree of intelligence and tendency toward evil. Worgs have a primitive language and often serve as mounts of goblins.

# Time in The Realms

aytime is described by the use of a 24-hour clock, as the day of the world of Toril is 24 hours long. For simplicity the AM (for time before noon) and PM (for time after noon) conventions are used herein.

The following calendar is common enough to apply to all regions within the Realms (especially the Sword Coast). The year consists of 360 days: 12 months of exactly 30 days each. Three ten-day weeks are in each month, but herein we refer to days as they relate to the month (that is, one through 30, of a specific month, rather than specific days of the week). The months are summarised in the table below. Each month's name is followed by a colloquial description of that month, plus the roughly corresponding month of the Gregorian calendar in parentheses.

Name	Colloquial Description	Gregorian Month
Hammer	Deepwinter	January
Alturiak	The Claw of Winter or the Claws of the Cold	February
Ches	Of the Sunsets	March
Tarsakh	Of the Storms	April
Mirtul	The Melting	May
Kythorn	The Time of Flowers	June
Flamerule	Summertide	July
Eleasias	Highsun	August
Eleint	The Fading	September
Marpenoth	Leafall	October
Uktar	The Rotting	November
Nightal	The Drawing Down	December

Years are referred to by numbers, using the system known as Dalereckoning (DR): Dalereckoning is taken from the year that humans were first permitted by the Elven Court to settle in the more open regions of the forests.

#### The Roll of Years

The wide variety of competing and often conflicting calendars causes no end of pain to the historian and the sage. Most use the Roll of Years, a system by which each year has its own personal name. Names for the years are known collectively as the Roll of Years, as they are drawn from the predictions written down under that title by the famous Lost Sage, Augathra the Mad, with a few additions by the great seer Alaundo. The Roll is a long one; some more important years include the Year of the Worm (1356 DR), the Year of Shadows (1358 DR, the year of the Time of Troubles), the Year of the Turret (1360 DR), and 1373 DR (the current year). The Time of Troubles, in which the gods of the Forgotten Realms assumed mortal form and walked the Realms, started when the gods Bane and Myrkul stole the Tablets of Fate from Lord Ao. the overpower god of the Realms. In retribution for this act Ao banished all of the gods from their outer-planar domains (except for Helm who guards the Outer Planes). The Gods were forced to assume the forms of mortal Avatars until the end of the Time of Troubles. when the tablets were returned to their rightful owner. During the crisis, Mykstra's (god of magic) and Myrkul's (god of the dead) avatars were killed. Bane (god of evil and tyranny) was destroyed fighting Torm, and the human Cyric killed Bhaal (god of murder and assassins) in an epic struggle while competing for Bane's portfolio. After the dust settled, Cyric (death, evil, and madness) ascended to new godhood.

Rumour has it at least one of the (now-deceased) gods had some warning of his impending death and took steps towards preventing it...but failed, at least partially. - Elminster

# TimeKeeping in Baldur's Gate

A **game round** in Baldur's Gate is six seconds long in real time. The round in the AD&D game is sixty seconds, hence time in Baldur's Gate is compressed about ten-fold when compared to the standard AD&D rule set.

A **turn** is ten rounds, that is, sixty seconds. This term is used in some of the spell descriptions on pages 98-124.

A game **day** (representing 24 hours in the game, dawn to dusk to dawn again) is just over 2 hours long in real time, again about a ten-fold reduction in time in the game.

Each time the party **rests** eight hours passes (the equivalent of about 45 minutes of running game time).



# PART II: RULES

# **AD&D® Rules - An Introduction**

that you are adventuring in is a strange one. There are many things to learn, particularly if you haven't been here before, and perhaps the best way is to start exploring some of the scrolls that various sages have put together over the ages, which in the interests of saving my own time I have compiled and loosely edited for your reading pleasure, below. However. research and editing can be dry work indeed, so dry that I feel a need to guench my thirst...I'll be back in a short while after I pay a visit to the Helm and Cloak for a drop of Saerloonian glowfire. In the meantime, read, and enjoy!



things in life, my wizardly friend! -Volo

# About the Advanced Dungeons & Dragons® Game

The Advanced Dungeons & Dragons game is a role playing system that allows players to explore worlds of fantasy and high adventure – one of the myriad of AD&D worlds is the Forgotten Realms, the world in which Baldur's Gate takes place. The world you are entering is a complex one, but it is said that artificial assistants called... computers... in other worlds have been invoked at times to simplify things. Defining such a vast world in even a series of intricate tomes would be difficult, but for the sake of brevity we have summarised things in the span of a few pages. This is by no means easy, but we outline some of the major features of the rules and how they may have been interpreted by the computer scribes, below.

You don't have to know much about the AD&D game rules to play Baldur's Gate (the computer takes care of that for you), but it is helpful. Accordingly, most of the AD&D rules have been summarised, and in places explained how they may have been revised slightly to apply to the game of Baldur's Gate.

## How Baldur's Gate uses the AD&D rules: discussion of the real time modification to the turn-based AD&D rules

Baldur's Gate uses the same weighting system for spells and weapons as in the Advanced Dungeons & Dragons game. In addition, we have applied the same concept of the initiative round to the individual monster and character rather than to the party. That is, instead of a group based turn, when first one side then the other performs all actions, everyone is always in real time mode, but on a personal initiative round.

The personal initiative round is six seconds long, and this represents a ten to one reduction in the time of the round in the AD&D rules (which is 60 seconds long). This is consistent with movement rates (we have balanced these such that a character moving at sixty feet per round, which is the average humanoid movement rate in the AD&D rules, can travel the screen in approximately one round), and with the reduction in global game time

Most importantly, you can pause (or unpause) the action at any time. This is achieved by hitting the space bar or by L-clicking on the clock. When you are paused you can assign any action to any character, and then resume the game by unpausing. This pause feature allows fans of turn-based combat to effectively play the game that way. One important exception: we do not allow pausing of the game to occur when you look into your inventory (this is to simulate the effects of changing armour on the fly) – so be careful to have everything equipped that you need!

**Note:** There are also options to have the game pause automatically when certain events occur in order that you don't miss them. These are also found under "Autopause" in the Gameplay section of the option screen.



## **Character Actions**

he basic actions you can perform in the Realms are simple. You can wander the landscape, speak with the denizens, and occasionally swing a sword or two. The basic actions you can perform are described below, along with a few effects that may modify these basic actions.

#### Movement

There is one constant movement rate in Baldur's Gate – this is approximately equivalent to 60' in AD&D game terms. Your characters can move more quickly if you cast a Haste spell on them. You can group select characters and easily move them into various formations (this is discussed in more detail in the other manual under the interface descriptions. See pages 11-18 in the Game Guide)

## Dialogue

Killing everything you meet eventually leads to problems. First, you'll never finish the quests in the game if you kill everything – no one will be left to talk to in order to find out what you need to do. Second, at some point your reputation will fall to the level that you will be attacked on sight by every guard in the game. You won't survive this. Sometimes the best thing to do is talk, whether it's casual conversation, hardball negotiation, jovial rumour-swapping, or intimidating threats. Not everything you meet, human or otherwise, is out to kill your character. Help often appears in the most surprising forms. Thus it often pays to take the time to talk to people (or creatures...).

## **Fighting**

There are times when you don't want to or can't run away; (Running all the time is not that heroic), and there are times when you know talking is not a good idea. Sooner or later, your character(s) will have to fight. The real trick is knowing when to fight and when to talk or run.

## **Effects of Fatigue**

Your characters have to rest every so often, both to memorise spells as well as to gain back their strength. If your characters start complaining that they are tired, it would be prudent to stop and make camp for the night. Go to all characters' priest or mage spell

pages, and after configuring any spells that you want to memorise, click on the "rest" icon. You will rest for eight hours, unless your sleep is interrupted, and awaken refreshed. If your party was injured, party members will gain a few hit points every time they rest. A character can continue to operate at peak efficiency for 24 hours game time (2 hours real time). After this time, the characters will start to complain of fatigue, and for every 4 hours beyond this 24 hour mark the player will receive a -1 luck penalty (-1 to all of their rolls). As soon as the characters rest, all of their penalties will be removed.

Note: Characters resting in rented rooms while visiting an Inn will heal more or less based on the quality of the room.

#### **Effects of Encumbrance**

Each character has a certain number of slots free, along with a number of slots associated with a paper doll representation of the character. One item may be placed in each slot. In addition, how much weight a character may carry is based on the Strength of that particular character. The weight allowances for your characters are listed in the tables at the end of this manual (see pg 134).

#### **Effects of Intoxication**

All the better inns serve a variety of intoxicants, and drinking to excess will, of course, impair your characters ability to function in combat. Sufficient drink bolsters the morale, but the tradeoff in effectiveness hardly makes it worth it. The number of drinks you can have before suffering penalties is closely related to your constitution, though recovery is uniform. A character with a Constitution of 3 will find himself quite tipsy after one drink, though regardless of the amount, a good night's sleep will negate all effects.

Indeed, I have seen fellows with heroic constitutions drink seemingly endless amounts and suffer no visible effects. -Volo

Perhaps "heroic" is the wrong choice of word in this instance.
-Elminster

## **Effects of Poison**

Poison is an all-too-frequent hazard faced by characters. Bites, stings, deadly potions, drugged wines, and bad food all await characters at the hands of malevolent wizards, evil assassins, hideous monsters, and incompetent innkeepers. Fortunately, there



are many ways a character can be treated for poison. Several spells exist that either slow the onset time, enabling the character the chance to get further treatment, or negate the poison entirely. Note that Cure spells do not negate the progress of a poison.

## **Effects of Reputation and Alignment**

#### Reputation

The party has a reputation, which influences the manner in which Non-Player Characters (NPC's) associate with the party. The player begins with a reputation based on the alignment of the lead character. The reputation chart consists of 20 levels. Each level changes how NPC's interact with the party. See the table on page 143 for actions that change reputation, either positively, or negatively, based on the current reputation of the party. Be warned, evil-doing parties are likely to become the targets of bounty hunters and guards.

#### Alignment

Alignment has less effect on actual game play than reputation does. A characters starting alignment determines a starting reputation. Alignment is the backbone of who your character is and what he or she represents, and reputation is the practical application of those beliefs. If your reputation does not match with your alignment, your character may suffer consequences. Characters who join your party may or may not agree with the current reputation of the party based on their alignment or may decide they are unhappy with the party reputation while you are playing.

Alignment	Starting Reputation		
Lawful Good	12		
Neutral Good	П	413,000	
Chaotic Good	ii.		
Lawful Neutral	10	CON.	
Neutral	10	100	
Chaotic Neutral	10		
Lawful Evil	9		
Neutral Evil	9		
Chaotic Evil	8	CHI ATT	

A player who starts with a paladin or a ranger has to watch his reputation very carefully. If at any time the party's reputation falls below 6, the character will lose his status as a paladin; or in the case of a ranger, the loss of abilities will occur at a reputation of 4. In either case, if the reputation of the party falls below the acceptable level, that character will become a fighter. A paladin or ranger who loses that status cannot regain it.

#### **Encounter Adjustments**

Whenever the party encounters a NPC, a reaction roll will be made. This will be a simulated roll of two 10-sided dice. Modifiers will be applied according to the party leader's Charisma, and the reputation of the party. The specific NPC may also have a modifier to the encounter adjustment. Encounter adjustments affect how people that you are talking to perceive you. It will affect whether they are willing to give you much information, and it will also improve prices of items in stores, if you purchase them when you have a good encounter adjustment. See the reaction adjustment table on pg 144.

#### Note to the unwary:

Some spells improve the charisma of your party relative to others - for example the *Charm* spells. However, these spells so alter the perception of the recipient that they may forget dealings they have had with you. they will also be hostile towards you when the spell wears off, so be careful whom you target. You could potentially close off quests you could have completed otherwise.

## **Reputation Effects on Party Members**

Each party member has five different states determined by their alignment. These states are happy, neutral, unhappy, angry, and breaking point. Each of these states correspond to the four different verbal dialogue cues that a character has (that is, a character won't complain if he or she is happy, but if the character is in any other state, complaints will be heard). A table shows how the party's reputation will alter their state (based on the characters alignment) on pg 145.

A happy life is a good life! -Volo

## Combat in Baldur's Gate

s discussed above, Baldur's Gate follows the AD&D rule system closely. The main difference lies in the real-time adaptations to the personal initiative rounds. The computer takes care of most of the underlying rules, to allow you to become more immersed in the story and the world of the game.

## More Than just Hack and Slash

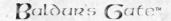
As important as fighting is to the AD&D game, it isn't the be-all and end-all of play. It's just one way for characters to deal with situations. If characters could do nothing but fight, the game would quickly get boring – every encounter would be the same. Because there is more to the game than fighting, we'll cover much more than simple hack-and-slash combat here. In addition to explaining the basic mechanics of hitting and missing, there are rules for turning undead, special ways to attack and defend, poison, heroic feats, and more. Remember that we follow a modified round based system – as described below. Everyone (characters, NPC's, monsters) is on their own personal initiative rounds. Any time you want you can pause the game (click on the clock or hit the space bar) and assign commands – then restart the game by unpausing, in the same way.

# Personal Initiative Round, Speed factors, and Casting times

In Baldur's Gate, to allow for the realtime based combat and movement, each character and monster is on an independent **personal initiative round**, which is six seconds long. Within the personal initiative round, all of the rules of the AD&D game are used, including speed factors for weapons and casting time for spells. For higher level characters who can attack more than once per round with a given weapon, the speed factor of the weapon determines when exactly in the six second round the attacks will occur.

**Speed factors** are numbers between 1 and 10 (indicating 1/10 of a round and 10/10ths of a round respectively for a character that can attack once per round with a weapon).

Casting times for priests and wizards are exactly analogous to speed factors of weapons – the casting times are between 1 and 10, and represent how quickly a mage or priest can release a spell (the lower the number, the faster the cast, just as for speed factors).



**Initiative** is determined by a combination of ability, situation, and chance. In Baldur's Gate initiative is used as a random variation on how quickly characters can initiate their attacks or spells. It adjusts the speed factor of a spell or weapon slightly.

**Armour Class** (AC) is the protective rating of a type of armour. Armour provides protection by reducing the chance that a character is attacked successfully (and suffers damage). Armour does not absorb damage, it prevents it. A fighter in full plate mail may be a slow-moving target, but penetrating his armour to cause any damage is no small task. Armour Class is measured on a scale from 10, the worst (no armour), to less than zero. The lower the number, the better (armour classes less than -10 occur only with very powerful magical armours). Shields and helmets can also improve the AC of a character.

Abilities and situations can also affect a characters Armour Class, High Dexterity gives a bonus to Armour Class, for example.

**THACO** is an acronym for "To Hit Armour Class 0." This is the number a character, NPC, or monster needs to attack an Armour Class 0 target successfully. THACO depends on a characters class and level. The THACO number can be used to calculate the number needed to hit any Armour Class.

At the heart of the combat system is the **Attack Roll**, the die roll that determines whether an attack succeeds or fails. The number a player needs in order to make a successful attack roll is also called the "to hit" number, which is determined by the computer by taking a characters THACO and adjusting according to the Armour Class of the target. Attack rolls are used for attacks with swords, bows, rocks, and other weapons, as well as blows from fists, and other hand-to-hand attacks. In Baldur's Gate the "to hit" roll is done behind the scenes for you – if your character is successful, he hits – if not, he swings and misses.

## The Attack Roll

When an attack is made, the Armour Class of the opponent being attacked is subtracted from the THACO of the attacker. The resulting number is the what the attacker must 'roll' in order to hit the opponent. This "roll of the die" is done with a d2o, or twenty sided die, resulting in a number between 1 and 2o. If the attacker rolls the number necessary or higher, then the attack is successful, and damage is done. If the attack is unsuccessful, then the attacker missed completely or was unable to penetrate the opponent's armour.



For example, a 3rd-level fighter fighter has a THACO of 18. He is attacking a hobgoblin with an AC of 5. The AC of the hobgoblin is subtracted from the THACO, giving a "to hit" number of 13. If the fighter rolls a 13 or higher on the twenty-sided die, he hits successfully and does damage.

In Melee combat, not every swing is intended to hit. A character in Baldur's Gate may make a "cosmetic"swing during the 6-second round aside from his actual attempt to deliver damage. This swing fills out an otherwise empty round, and adds to the frenetic nature of combat.

#### Critical Hits and Misses

If a character rolls a 'natural' 20 to hit (that is, the attack roll before modifiers are applied is a 20) then a critical hit occurs and damage for that attack will be doubled. A roll of 'natural' 1 is considered a critical miss and imposes a time penalty on the character to recover. Regardless of Armour Class, a 'natural' 20 always hits, a 'natural' 1 always misses.

## Improving the Odds in Combat

In combat, many factors can modify the number a character needs for a successful hit. These variables are reflected in modifiers to the to-hit number or to the attack roll.

**Strength Modifiers:** A characters Strength can modify the die roll, altering both the chance to hit and the damage caused. This modifier is always applied to melees and attacks with hurled missile weapons (a dagger or an axe).

**Magical items:** The magical properties of a weapon can also modify combat. Items that impart a bonus to the attack roll or Armour Class are identified by a plus sign. For example, a sword + 1 improves a characters chance to hit by one and inflicts +1 damage if the attack is successful. A suit of  $chain \ mail + 1$  improves the Armour Class of the character by one beyond normal, "non-magical" chain mail (which means you subtract one from the characters AC, changing an AC of 5 to an AC of 4, for example). Cursed items have a negative modifier (a penalty), resulting in a subtraction from the attack roll or an addition to Armour Class. There is no limit to the number of modifiers that can be applied to a single die roll. Nor is there a limit to the positive or negative number (the total of all modifiers) that can be applied to a die roll.

## **Dexterity Modifiers for Missile Weapons**

Dexterity affects the characters ability to attack with a missile weapon. Like Strength modifiers, higher Dexterity will increase the chances to hit, lower Dexterity will lessen the chances of attacking effectively. Dexterity only affects the chances to hit and does not affect the amount of damage inflicted by a missile weapon.

## Missile weapons in combat - Rate of fire

Bows, crossbows, and many other missile weapons have different **rates of fire** (ROF) – the number of missiles they can shoot in a single round. Arrows can be notched and let loose at a rate of up to two shots per round. Some weapons (such as heavy crossbows) take a long time to load and can be fired only once every round. Darts can be hurled at a rate of several per round. Whatever the ROF, multiple missile shots are handled the same way as other multiple attacks for the purposes of determining initiative. The ROF of each missile weapon is listed in the Weapons Tables on page pg 141.

## **Casting Spells**

Both wizards and priests use the same rules for casting spells. To cast a spell, the character must first have the spell memorised. If it is not memorised, the spell cannot be cast. The caster must be able to speak (not under the effects of a Silence spell or gagged) and have both arms free (not paralysed, for example). If the spell is targeted on a person, place, or thing, the caster must be able to see the target. It is not enough to cast a Fireball 150 feet ahead into the darkness; the caster must be able to see the point of explosion and the intervening distance. Once the casting has begun, the character must stand still. (If you choose not to have a spell caster cast a spell after you have selected the spell, but before you have selected a target, you can R-click to cancel the spell and it will not be lost from memory.)

## **Spell Disruption**

If the spellcaster is struck by a weapon or fails to make a saving throw before the spell is cast, the caster's concentration is disrupted. The spell is lost in a fizzle of useless energy and is wiped clean from the memory of the caster until it can be rememorised. Spellcasters are well advised not to stand at the front of any battle, at least if they want to be able to cast any spells!



## **Saving Throws**

Saving Throws are measures of a characters resistance to special types of attacks – poisons, magic, and attacks that affect the whole body or mind of the character. The ability to make successful saving throws improves as the character increases in level. If a saving throw is made this may reduce damage or prevent the effects of a spell or attack entirely. Some spells (e.g. the *Protection* spells) greatly improve saving throws against different type of attacks.

Save vs. Paralysation, Poison, and Death Magic: This is used whenever a character is affected by a paralysing attack (regardless of source), poison (of any strength), or certain spells and magical items that otherwise kill the character outright (as listed in their descriptions).

**Save vs. Rod, Staff, or Wand:** As its name implies, this is used whenever a character is affected by the powers of a rod, staff, or wand, provided another save of higher priority isn't called for.

Save vs. Petrification or Polymorph: This is used any time a character is turned to stone (petrified) or polymorphed by a monster, spell, or magical item (other than a wand).

**Save vs. Breath Weapon:** A character uses this save when facing monsters with breath weapons, particularly the powerful blast of a dragon.

**Save vs. Spell:** This is used whenever a character attempts to resist the effects of a magical attack, either by a spellcaster or from a magical item, provided no other type of saving throw is specified. This save can also be used to resist an attack that defies any other classification.

## **Modifying Saving Throws**

Saving throws can be modified by magical items, specific rules, and special situations. These modifiers can increase or decrease the chance of a successful saving throw.

- Magical items like cloaks and rings of protection give bonuses to a characters saving throw.
- Magical armour allows a saving throw bonus only when the save is made necessary by something physical, whether normal or magical.
- Specific spells and magical items have effects, both good and ill, on a characters saving throws. Some spells force the victim to save with a penalty, which makes even the most innocuous spell quite dangerous. (Specific information can be found in the spell descriptions below.)



#### Morale

Each creature has a base morale level that affects whether it fights or runs during a battle. The only character that is unaffected by morale is the first character you create – other characters joining your party have morale dialogue and scripts. Every creature is scripted to react somewhat differently when morale breaks – and often they will break at different levels of morale, or choose different types of attack depending on what the current morale level is (melee if morale is high, ranged attacks if morale is lower, for example). Each creature has a recovery time which indicates how long it takes for that creatures morale to return to its base level – if someone's morale fails, it will slowly creep back to the baseline. If someone in your party fails a morale check their selection circle will turn yellow (from green).

Morale is positively influenced by having a leader (the topmost character in the portraits) with high Charisma, by the environment that the creature is located in (e.g. kobolds and drow like being underground more than they do wide open spaces outside), by some spells (e.g. Remove Fear), and by the type of enemies that are visible (easy enemies will raise morale). Morale is negatively influenced by factors such as being attacked by powerful magic, by seeing someone in the party killed or knocked unconscious, by losing a lot of hit points, or by spotting a difficult foe.

## **Combat Effects and Recovery**

Damage, wounds, and death are what can happen to a character when an opponent attacks him successfully. Damage can also occur as a result of poison, fire, falling, acid, and by trying anything even remotely dangerous in the real world. Damage from most attacks is measured in **hit points** (hp). Each character has a current hit point total and a maximum hit point total. Each time a character is hit, he suffers points of damage. These points are subtracted from the characters current hit point total. When this reaches 0, the character is dead. If one of your characters suffers massive damage, he or she will be forever dead, beyond hope of resurrection.

## **Healing and Hit Points**

Once a character is wounded, the player should naturally want to get him healed. Characters can heal either by natural or magical means. Natural healing is slow, but it's available to all characters, regardless of class. Magical healing may or may not be available, depending on the presence (or absence) of spellcasters or magical devices. The only limit to the amount of damage a character can recover through healing is the maximum hit points the character has. (Note: some necromantic spells can improve maximum hit points, but only for a limited period of time.)



#### **Natural Healing**

Characters heal naturally at a rate of several hit points per period (eight hours) of rest. Rest is defined as low activity. If a character rests in a comfortable room in an inn, he or she will recover progressively more hit points the better the room – but of course this costs more. Camping in the wilds will allow for memorisation of spells, but will not allow many hit points to be regained. Resting is only possible when there are no enemies within visible range of your party – if there are, you must move away, or make them your friends (Charm, dialogue, etc.) before you can rest. Some creatures may attack your party while resting; if this happens, you will not heal or memorise spells.

A good reason to rest at an Inn! -Volo

#### **Magical Healing**

Healing spells, potions, and magical devices can speed the process of healing considerably. The specifics of such magical healing methods are described in the spell descriptions below. By using these methods, wounds close instantly and vigour is restored. The effects are immediate.

Magical healing is particularly useful in the midst of combat or in preparation for a dangerous encounter. Remember, however that the characters' opponents are just as likely to have access to magical healing as the characters – an evil high priest is likely to carry healing spells to bestow on his own followers and guards. Healing occurs to the maximum hit point total for a given character only, never beyond this.

## Raising the Dead

Curative and healing spells have no effect on a dead character – he can only be returned to life with a *Raise Dead* or *Resurrection* spell (or a device that accomplishes one of these effects). A newly raised character will be quite weak (one hit point) and will require additional healing to be effective in combat.

## **Paralysis**

A character or creature affected by paralysis becomes totally immobile for the duration of the spells effect. The victim can breathe, think, see, and hear, but he is unable to speak or move in any manner.

#### Poison

A character or creature that is attacked with a poisoned weapon or by a venomous creature must make a saving throw vs poison. Depending on the type of poison, this saving throw will either negate the effects of the poison or lessen them. Poisons are usually deadly within hours, so finding quick treatment is recommended.

## **Experience and Gaining Levels**

very time a character goes on an adventure he learns something. He may learn a little more about his physical limits, encounter a creature he has never seen before, try a spell as yet unused, or discover a new peculiarity of nature. A character also improves by increasing his power – as levels are gained, new hit points, more spells, or a better chance to hit with an attack can be achieved. These gains are made by earning **experience points** (XP). An experience point is a concrete measure of a characters improvement. It represents a host of abstract factors: increased confidence, physical exercise, insight, and on-the-job training. When a character earns enough experience points to advance to the next experience level, these abstract factors translate into a measurable improvement in the abilities of the character. Just what areas improve and how quickly improvement occurs all depend on the characters class.

## **Group Experience Awards - Quest Experience**

Experience points are earned through the activities of the characters, which generally relate to their adventuring goals. Thus all characters on an adventure receive some experience points for overcoming their enemies or obstacles. The experience gained for slaying monsters and finishing quests is shared equally between the characters in your party.

# Experience Points for Multi- and Dual Classed Characters in Baldur's Gate

**Multiclassed** characters (non humans) have multiple classes that are defined when they are created. They gain in levels in either two or three classes for their entire careers, and can use the abilities of any of their classes at any time. Experience points are evenly divided among all of their classes, and they gain in levels according to the experience point tables for each class.

**Dual classed** characters choose to focus on a second career at some point. At this point they stop gaining levels in their original class, and start gaining levels in a new class. They cannot, however, use any of the abilities of their old class until they have gained at least one more level in their new class than in their old class. After this point, they can choose freely between the abilities of each class.

The available abilities for both multi- and dual classed characters are shown by the available buttons at the bottom of the main interface screen when that character is selected. There is one proviso for both multi- and dual classed characters, however - if they are wearing armour or using weapons that are not allowed by one of their classes, their abilities in that class are disabled (dimmed) until they stop wearing that armour or using that weapon.

## **Character Attributes**



very person in the Realms has defining traits which set them apart from all others. The most pronounced differences will be in the areas of Race, Class, and Abilities.

#### Race

Race defines the characters species: human, elf, dwarf, gnome, half-elf, or halfling. Race puts some limitations on the characters Class.

Human: Humans are the predominant race in Faerûn. Humans rule most of the significant empires and kingdoms in the Forgotten Realms. They are the most social and tolerant of races, excepting perhaps the halflings. The only special ability that a human possesses is that they may advance as any class, and advance to any level.

**Dwarves:** Dwarves are short stocky fellows, easily identifiable by their size and shape. They have ruddy cheeks, dark eyes, and dark hair. Dwarves tend to be dour and tacitum. Dwarves have a natural resistance to magic and poison. They possess infravision, which allows them to see in the dark. They gain a bonus to their Constitution, but incur a penalty to their Charisma and Dexterity.

Elves: Elves tend to be shorter and slimmer than normal humans. Their features are finely chiselled and delicate, and they speak in melodic tones. Elves are looked upon as being frivolous and aloof. Elves have a natural resistance to charm and sleep magics. They can see in the dark with infravision, and they are very skilled in the use of the bow and long sword. They have a bonus to their Dexterity, but incur a penalty to their Constitution.

**Gnomes:** Kin to dwarves, gnomes are noticeably smaller than their distant cousins. Gnomes, as they proudly maintain, are also less rotund than dwarves. Most have dark tan or brown skin, white hair, and rather large noses. Gnomes have natural resistance to magic. They can see in the dark with infravision. They gain a bonus to their Intelligence scores, but incur a penalty to their Wisdom.

Halflings: Halflings are short, generally plump people, very much like small humans. Their faces are round and broad, and often quite florid. Their hair is typically curly, and the tops of their feet are covered with coarse hair. Halflings are highly resistant to poisons and magic. They are naturally skilled with slings as weapons, and have a limited ability to see in the dark. They receive a bonus to their Dexterity, and incur a penalty to their Strength.

**Half-Elves:** Half-elves are a mix of human and elven blood. They are handsome folk, with good features of each of their races. A half-elf has the curiosity, inventiveness, and ambition of their human ancestors, and the refined senses, love of nature, and artistic tastes of their elven ancestors. Half-elves have a limited resistance to *Charm* and *Sleep* spells. They can see in the dark with infravision.

## **Ability Scores**

Ability scores are the six natural traits that represent the basic definition of a character. See Table 1 on pages 134-137 for ability bonuses and penalties.

**Strength:** Strength measures a characters muscle, endurance, and stamina. It is the prime requisite of warriors.

**Constitution:** Constitution measures a characters fitness, health, and physical resistance to hardship, injury, and disease.

**Dexterity:** Dexterity measures a characters hand-eye coordination, agility, reflexes and balance. It is the prime requisite of the thief.

**Intelligence:** Intelligence measures a characters memory, reasoning, and learning ability. It is the prime requisite of the mage.

**Wisdom:** Wisdom measures a characters enlightenment, judgement, and common sense. It is the prime requisite of priests.

**Charisma:** Charisma measures a characters persuasiveness, personal magnetism, and ability to lead. This ability is important to the druid, bard and paladin.

## Class

A characters class is similar to a profession or career. It is what your character has worked and trained at while growing up. The character classes are divided into four groups according to general occupations: warrior, wizard, priest, and rogue. Within each group are several similar character classes.

Multiclassed characters are available to non-humans only. Human characters can choose to become dual class later in the game.

#### Warriors

**Fighter:** The fighter is a champion, swordsman, soldier, and brawler. He lives or dies by his knowledge of weapons and tactics. Fighters can be found at the front of any battle, contesting toe-to-toe with monsters and villains. A good fighter needs to be strong and healthy if he hopes to survive.

Special Abilities: Advanced Weapon Specialisation

Restrictions: None

**Ranger:** The ranger is a hunter and a woodsman. He is skilled with weapons and is knowledgeable in tracking and woodcraft. The ranger often protects and guides lost travelers and honest peasantfolk. A ranger needs to be strong and wise in the ways of nature to live a full life.

Special Abilities: Weapon Specialisation, Racial Enemy, Stealth, charm person/mammal

Restrictions: Human or Half-Elf only, must be of Good alignment

**Paladin:** A paladin is a warrior bold and pure, the exemplar of everything good and true. Like the fighter, the paladin is a man of combat. However, the paladin lives for the ideals of righteousness, justice, honesty, piety, and chivalry. He strives to be a living example of these virtues so that others might learn from him as well as gain by his actions.

Special Abilities: Weapon Specialisation, Lay Hands, Turn Undead, +2 all Saving Throws, Protection from Evil, Detect Evil Restrictions: Human only, must maintain Lawful Good alignment


## Priests

**Cleric:** The cleric is a generic priest (of any mythos) who tends to the spiritual needs of a community. He is both protector and healer. He is not purely defensive, however. When evil threatens, the cleric is well suited to seek it out on its own ground and destroy it.

Special Abilities: Turn Undead, Spell Casting

Restrictions: Can not use bladed or piercing weapons.

**Druid:** The druid serves the cause of nature and neutrality; the wilderness is his community. He uses his special powers to protect it and to preserve balance in the world.



Special Abilities: Shape Change, Spell Casting

Restrictions: Human or Half-Elf only; leather armour and bucklers only; can only wield clubs, darts, spears, daggers, slings, and staffs.

## Rogues

**Thief:** To accomplish his goals, for good or ill, the thief is a skilled pilferer. Cunning, nimbleness, and stealth are his hallmarks. Whether he turns his talent against innocent passers-by and wealthy merchants or oppressors and monsters is a choice for the thief to make. There are four thief abilities in Baldur's Gate. At first level a thief character will receive 30 points to allocate among his abilities. Every level thereafter he will gain an extra 20 points. See Table 2 on pg 138 to see how a thief's abilities are modified according to race and dexterity.

Special Abilities: Stealth (and Backstab), Pick Pockets, Pick Locks, Find Traps, Remove Traps

Restrictions: cannot be of Lawful Good alignment; cannot wear any armour other than leather or studded leather cannot use any shield except for bucklers; can only wield clubs, daggers, darts, crossbows, short bows, slings, long swords, short swords, and quarterstaffs

**Bard:** The bard is also a rogue, but he is very different from the thief. His strength is his pleasant and charming personality. With it and his wits he makes his way through the world. A bard is a talented musician and a walking storehouse of gossip, tall tales, and lore. He learns a little bit about everything that crosses his path; he is a jack-of-all- trades but master of none. While many bards are scoundrels, their stories and songs are welcome almost everywhere.

Special Abilities: Pick Pockets, Bard Songs, Spell Casting, High Lore ability.

Restrictions: Human and Half-Elf only; must be of partially Neutral alignment; cannot use a shield or armour heavier than chainmail.

## **Wizards**

**Mage:** The wizard strives to be a master of magical energies, shaping them and casting them as spells. To do so, he studies strange tongues and obscure facts and devotes much of his time to magical research. A wizard must rely on knowledge and wit to survive. Wizards are rarely seen adventuring without a retinue of fighters and men-at-arms. Because there are different types (or

schools) of magic, there are different types of wizards.

The generalist mage studies all types of magic and learns a wide variety of spells. His broad range makes him well suited to the demands of adventuring.

Special Abilities: Spell Casting

Restrictions: cannot wear armour, can only wield daggers, staffs, darts, and slings

**Specialist Wizards:** Mages that specialise in a specific school of magic are allowed to memorise an extra spell of each level (once they are able to use spells of the appropriate level). They are prohibited from learning spells in their opposition schools, and cannot be combined in a multiclass character (though gnomish characters can become Fighter/Illusionists). Human specialist wizards can dual class if they wish.

See Table 4 on pg 139 for opposition schools.

**Abjurer:** A wizard who specialises in protective magics.

**Conjurer:** A wizard who specialises in creating creatures and objects to assist him.

**Diviner:** A wizard who specialises in detection and divining magics.

**Enchanter:** A wizard who specialises in manipulating the minds of sentient beings.

**Illusionist:** A wizard who specialises in creating illusions to confuse and mislead.

**Invoker:** A wizard who specialises in Invocation/Evocation magic.

**Necromancer:** A wizard who specialises in magic dealing with death.

**Transmuter:** A wizard who specialises in magic that alters physical reality.

## **Multiclassed Characters (nonhuman)**

**Fighter/Thief:** This character can use the abilities of a thief and a fighter, though they cannot use their thieving skills while wearing more than studded leather armour.

**Fighter/Cleric:** This character can use the abilities of a fighter and a cleric, though weapons are restricted to only those allowed by the cleric's ethos.

**Fighter/Druid:** This character can use the abilities of a fighter and druid, though weapons are restricted to only those allowed by the druid's ethos.

**Fighter/Mage:** This character can use the abilities of a fighter and a mage, though they cannot cast mage spells while wearing armour. Gnomes can choose this multi-class, but become fighter/illusionists by default. Gnomes are the only race that can combine a specialist mage class in a multi-class.

**Fighter/Mage/Cleric:** This character can use the abilities of a fighter, mage, and cleric, though they cannot cast spells while wearing any armour, and are restricted to weapons allowed by the cleric's ethos.

**Fighter/Mage/Thief:** This character can use the abilities of a fighter, mage, and thief. They cannot use their thieving skills while wearing studded leather, and cannot cast spells while wearing any armour at all.

Mage/Cleric: This character can use the abilities of a mage and a cleric, though weapons are restricted to only those allowed by the clerics ethos, and mage spells cannot be cast while wearing armour.

**Mage/Thief:** This character can use the abilities of a mage and a thief, mage spells cannot be cast while wearing armour.

**Cleric/Ranger:** This character can use the abilities of a cleric and ranger, though weapons are restricted only those allowed by the cleric's ethos.

**Thief/Cleric:** This character can use the abilities of a thief and cleric, though weapons are restricted to only those allowed by the cleric's ethos.

## Alignments

Alignment reflects a characters basic attitude toward society and the forces of the universe. There are nine different alignments, and each is described below:

**Lawful Good:** Characters of this alignment believe that an orderly, strong society with a moral government can work to make life better for the majority of the people. When people respect the laws and try to help one another, society as a whole prospers. Therefore, lawful good characters strive for those things that will bring the greatest benefit to the most people and cause the least harm. Lawful good characters keep their word.

**Neutral Good:** These characters believe that a balance of forces is important, but that the concerns of law and chaos do not moderate the need for good. Since the universe is vast and contains many creatures striving for different goals, a determined pursuit of good will not upset the balance; it may even maintain it. If fostering good means supporting organised society, then that is what must be done.



If good can only come about through the overthrow of existing social order, so be it. Social structure itself has no innate value to them.

Chaotic Good: Chaotic good characters are strong individualists marked by a streak of kindness and benevolence. They believe in all the virtues of goodness and right, but they have little use for laws and regulations. They have no use for people who "try to push folk around and tell them what to do." Their actions are guided by their own moral compass which, although good, may not always be in perfect agreement with the rest of society.

Lawful Neutral: Order and organisation are of paramount importance to characters of this alignment. They believe in a strong, well-ordered government, whether that government is a tyranny or benevolent democracy. Laws must be created and obeyed. The benefits of organisation and regimentation far outweigh any moral questions raised by their actions. An oath is binding, regardless of consequences. A completely impartial magistrate, or a soldier who never questions his orders are good examples of lawful neutral behaviour.

(True) Neutral: True neutral characters believe in the ultimate balance of forces, and they refuse to see actions as either good or evil. True neutrals do their best to avoid siding with the forces of either good or evil, law or chaos. It is their duty to see that all of these forces remain in balanced contention. True neutral characters sometimes find themselves forced into rather peculiar alliances. To a great extent, they side with the underdog, sometimes even changing sides as the previous loser becomes the winner. A true neutral druid might join the local barony to put down a tribe of evil gnolls, only to drop out or switch sides when the gnolls were brought to the brink of destruction.

Chaotic Neutral: Chaotic neutral characters believe that there is no order to anything, including their own actions. With this as a guiding principle, they tend to follow whatever whim strikes them at the moment. Good and evil are irrelevant when making a decision. Chaotic neutral characters are extremely difficult to deal with. Such characters have been known to cheerfully and for no apparent purpose gamble away everything they have on the roll of a single die. They are extremely unreliable.

Lawful Evil: These characters believe structure and organisation elevate those who deserve to rule. They prefer a clearly defined hierarchy between master and servant. If someone is hurt or suffers because of a law that benefits lawful evil characters, too bad. Lawful evil characters obey laws out of fear of punishment or pride of power. Because they honour any contract or oath they have made, lawful evil characters are very careful about giving their word. Once given, they break their word only if they can find a way to do it legally, within the laws of the society.

**Neutral Evil:** Neutral evil characters are primarily concerned with themselves and their own advancement. Their only interest is in getting ahead. If there is a quick and easy way to gain a profit, whether it be legal, questionable, or obviously illegal, they take advantage of it. Although neutral evil characters do not have the every-man-for-himself attitude of chaotic evil characters, they have no qualms about betraying their friends and companions for personal gain. They typically base their allegiance on power and money, which makes them quite receptive to bribes.

Chaotic Evil: Chaotic evil characters are motivated by the desire for personal gain and pleasure. The strong have the right to take what they want, and the weak are there to be exploited. When chaotic evil characters band together, they are not motivated by a desire to cooperate, but rather to oppose powerful enemies. Such a group can be held together only by a strong leader capable of bullying his underlings into obedience. Since leadership is based on raw power, a leader is likely to be replaced at the first sign of weakness by anyone who can take his position away from him by any method.

## **Weapon Proficiencies**

Weapon proficiency represents a characters knowledge and training with a specific weapon. When a character is created he or she has a few initial slots which must be filled immediately before the character embarks on his first adventure. A character can assign weapon proficiency slots only to those weapons allowed by his or her character class. As a character reaches higher experience levels, he also earns additional weapon proficiency points that can be assigned. The rate at which proficiencies are gained depends on the characters class. Warriors, who concentrate on their martial skills, learn to handle a great number of weapons. They gain weapon proficiencies quickly. Wizards, who spend their time studying magical arts, have little time to practice with weapons. They gain additional weapon proficiencies very slowly.

A character who has a specific weapon proficiency is skilled with that weapon and familiar with its use. Hence, if you have assigned one proficiency point to a character, he or she can attack without penalty using that weapon. If you equip a character with a weapon that he or she is not proficient with, a -1 to hit and -1 damage penalty applies.



#### **Proficiencies**

Proficiencies are a characters trained abilities with weapons. If a character lacks a proficiency with a type of weapon, they receive penalty when using it. Warrior characters can specialise in weapons, which allow them bonuses when using weapons of that type.

- **Bow:** This weapon class allows the character to use long bows, composite bows, and short bows. Only fighters, rangers, and paladins can use the composite long bow. Thieves can choose this category, but are restricted to short bows only.
- **Spiked Weapons:** This weapon class allows the character to use morning stars and flails.
- **Small Sword:** This weapon class allows the character to use daggers and short swords. A mage or druid can select this class, but they are restricted to daggers only.
- Large Sword: This weapon class allows the character to use bastard swords, Two-handed swords, and long swords. The thief is able to take this weapon class, but he is only allowed to use the long sword.
- **Axe:** This weapon class allows the character to use battle axes and throwing axes.
- **Blunt Weapons:** This weapon class allow the character to use maces, clubs, warhammers, and the staff. Druids and thieves can choose this category, but are limited to the club and staff only. Mages can choose this category, but are limited to the staff alone.
- Missile Weapons: This weapon class allows the character to use slings, darts, and crossbows. Mages, druids, and thieves can choose this category but are restricted to slings and darts. Clerics can choose this category but are restricted to slings alone.
- **Spear:** This weapon class allows the character to use spears and halberds. Druids can choose this category, but are restricted to spears only.

## **Special Abilities**

**Find Traps** 

Thieves can select the find traps mode, and thereafter they will continually scan for traps. If a thief chooses any other action, he is unable to find traps until this mode is reselected.

## **Detecting Secret Doors**

Each character has their secret door detection ability on at all times.

Their chances are calculated using the following:

Mage: 5% Thief: 15% Fighter: 10% Cleric: 10%

Depending on Race, they also get a bonus: Elf: 20% Dwarf: 10% Halfling: 5%

When a thief has his find traps ability on, he has a 100% chance to detect secret doors.

#### **Druidic Shape Change**

At higher levels druids can change their shape into three different animals, each once per day. They can choose to transform into either a brown bear, black bear, or wolf. The animals will perhaps have more hit points, faster movement rates, or claw and bite attacks that are quite damaging. These can come in quite handy in combat situations.

#### **Racial Enemy**

Rangers tend to focus their efforts against one particular type of creature. When the ranger encounters that enemy, he gains a +4 bonus to his attack rolls. However, the Ranger suffers a -4 penalty to all encounter reactions with these creatures as well.

#### Hit Dice

As characters go up levels, their number of hit points increase based on their **Hit Dice**. Each class has a different hit die which reflects their ability to avoid damage in combat. For example, fighters have a d10, which indicates that they gain between 1 and 10 hit points when going up a level. A mage, on the other hand, being a poor fighter, gains only 1 to 4 hit points when going up a level. The number of Hit Dice each class receives is shown on pg 139.

## **Identify Items**

Whenever you R-click on an item, the lore skill of your character is compared to the lore value of the item under consideration. If the lore skill is high enough, you successfully identify the item so that you can see what it does. If you cannot identify an item with any of your characters you can always cast the *Identify* item or take the item to a store or temple and have it identified (for a price!).

#### Infravision

Infravision allows you to see more clearly in the dark by revealing the heat generated by bodies. All warm blooded creatures appear as red shapes if they are in the dark, at night. Undead or cold blooded creatures are not affected by this spell or ability. Elves, half-elves, gnomes, and dwarves use this ability automatically at night or in dark conditions. Mages can cast it as a spell.

#### **Lay Hands**

A paladin can heal himself or others by laying his hands upon them. A paladin can heal 2 hit points per experience level in this manner. This ability is usable once per day.

#### Lore

Each character has a lore rating. Every item has a lore value. If a characters lore rating is equivalent or higher than an items lore value, then he may identify that item. As characters gain levels, they are able to identify items based on their experience. This is listed in the table below:

Bard: 10 lore rating per level. Thief: 3 lore rating per level. Mage: 3 lore rating per level.

All other classes: 1 lore rating per level.

The player receives bonuses and penalties to their lore based on their Intelligence and Wisdom. The modifier is not cumulative with each level, but each ability bonus is applied separately. It is a one time bonus at character creation. See the tables on page 136 for ability bonuses and modifiers.

(E.g. A character with 18 Wisdom (+10) and 15 Intelligence (+5) would have +15 to Lore.)

#### **Magic Resistance**

Magic resistance enables a creature to ignore the effects of spells and spell-like powers. If a creature fails to avoid a spell due to magic resistance, he or she can still make a saving throw against that spell to avoid the effects.

#### Protection from Evil

Paladins have an innate ability to provide protection from the forces of evil. They can use this ability at will through the Special Abilities button. The effect is identical to the 1st-level wizard spell Protection from Evil.

## **Specialisation**

Fighters, paladins, and rangers can train and hone their weapons skills to higher levels than other classes. This is accomplished by assigning more proficiencies to a single weapon. The effects of specialisation are shown below:

Level of Proficiency	Points Spent	Bonus To Hit	Bonus Damage	Attacks per Round***
Proficient	I	0	0	1
Specialised*	2	+1	+2	3/2**
Master	3	+3	+3	3/2
High Master	4	+3	+4	3/2
Grand Master	5	+3	+5	2

- \*Note that paladins and rangers cannot hone their weapon skills beyond "specialised."
- \*\*Note that bows and crossbows do not receive the additional multiple attacks per round, though they do get bonuses to hit and to damage.
- \*\*\* Note that this refers to attacks with melee weapons only, and that Fighters, Rangers and Palaclins also gain an extra 1/2-attack at level 7.

#### **Spell Casting**

See Magic and the Spell System in Baldur's Gate on pg 95.

#### Stealth (Hide in Shadows/Move Silently) and Backstab

Thieves can choose to enter the stealth mode – effectively becoming invisible for a time – by selecting the stealth mode. Once invisible, their next attack is a backstab for either 2x, 3x, or 4x damage – depending on the level of the thief. Moving around risks detection. As well, once a thief attacks the stealth mode is ended until successfully reselected. The thief must be out of his enemy's direct line of sight before he can hide once more.

#### Thieving (Pick Pockets, Open Locks, Remove Traps)

Thieves can pick pockets (random chance of an item carried by the hapless victim), pick locks, and remove traps as well. This is achieved by selecting the thieving button and clicking on the target.

#### **Turning Undead**

One important, and potentially life-saving, combat ability available to priests and paladins is the ability to turn undead. Druids cannot turn undead. Through the priest or paladin, the deity manifests a portion of its power, terrifying evil, undead creatures or blasting them right out of existence. However, since the power must be channelled through a mortal vessel, success is not always assured. This ability is a mode selection for that character – nothing else can be attempted while he or she is attempting to turn undead. Good priests and paladins can turn undead so they lose morale and run away, or (less often) destroy them outright. Evil priests can sometimes gain control of undead, who can then perform actions for the priest.

One may in fact gain certain abilities in addition to these during the course of thy travels - as to what these might be, thou wilt have to see! - Elminster

## Magic and the Spell System

ome of the most powerful weapons player characters have at their disposal in the AD&D game are magical spells. Through spells a player character can call lightning out of the sky, heal grievous injuries, hurl explosive balls of fire, and learn secrets long forgotten. At the levels of characters in Baldur's Gate, magic and spells are somewhat more modest (only 1st through 4th-level spells are learnable, though some 5th-level spells are available for use via scrolls and by NPC's). Not every character is capable of casting spells, however. Wizards (including specialists) and priests (or their cousins, the druids) can cast Wizard and Priest spells, respectively. A few character classes have a limited ability to cast spells in addition to their other attributes. Regardless of their source, all spells fall into the categories of Wizard or Priest.

## **Wizard Spells**

Wizard spells range from spells of simple utility to great and powerful magics. Although characters can use spells, the workings of magic are dimly understood at best. For the most part, it is enough to know that "when you do this, that happens."

Casting a wizard spell is a complicated ordeal. First, a wizard can only use spells from his spell book. Beginning wizards start with only a few basic spells; over time, they obtain spell scrolls to add to their magical knowledge. (To add the spell found on a scroll to his spell book, the wizard must scribe it into the book – this is done from the Item Information page, which is brought up by R-clicking on a spell scroll). A wizard's mind can comprehend only a certain number of spells. The number of spells he can have in his book is limited by his Intelligence.

Ultimately, it is daily spell memorisation that is most important. Every day, the wizard must memorise spells from his spellbook. To draw on magical energy, the wizard must shape specific mental patterns in his mind. He uses his spell book to force his mind through mental exercises, preparing it to hold the final twisted patterns. This process is called memorisation. Once a wizard memorises a spell, it remains in his memory (as potential energy) until he uses the prescribed words, motions, and components to trigger the release of the energy. Upon casting, the energy of the spell is spent, wiped clean from the wizard's mind – lost until the wizard studies and memorises that spell again. The number of spells a wizard can memorise is given by his level; he can memorise the same spell more than once, but each memorisation counts as one spell toward his daily memorisation limit. Memorisation is not a thing that happens immediately. The wizard must have a clear head gained from a restful night's sleep and then must spend time studying his spell book. Spells remain memorised until they are cast or wiped from the characters mind at the spell memorisation screen.

## **Priest Spells**

The spells of a priest, while sometimes having powers similar to those of the wizard, are quite different. The priest's role, more often than not, is as defender and guide for others. Thus the majority of his spells work to aid others or provide some service to the community. Few of his spells are truly offensive, but many can be used cleverly to protect or defend. The knowledge of what spells are available to the priest becomes instantly clear as soon as he advances in level. This knowledge and the power for the spells themselves are bestowed by the priest's deity. Priests memorise their spells in a similar way to wizards, but they do not have to use a spell book. Instead, once they gain access to a level of spells granted by the powers they worship, they can memorise any spells from the priest spells in this level, up to their maximum memorisable number of priest spells. Priests must pray (this is done when the party rests, much as a wizard memorises spells when the party rests) to obtain spells.

## **Schools of Magic**

Although all wizard and priest spells are learned and memorised the same way, they fall into nine different schools of magic. A school of magic is a group of related spells.

**Abjuration** spells are specialised protective spells.

**Alteration** spells cause a change in the properties of some already existing thing, creature, or condition.

Conjuration/Summoning spells bring something to the caster from elsewhere. Conjuration normally produces matter or items from some other place. Summoning enables the caster to compel living creatures and powers to appear in his presence or to channel extraplanar energies through himself.


**Enchantment/Charm** spells cause a change in the quality of an item or the attitude of a person or creature. Enchantments can bestow magical properties on ordinary items, while charms can unduly influence the behaviour of beings.

**Divination** spells enable the wizard to learn secrets long forgotten, to predict the future, and to uncover things hidden or cloaked by spells.

**Illusion** spells deceive the senses or minds of others.

Invocation/Evocation spells channel magical energy to create specific effects and materials. Invocation normally relies on the intervention of some higher agency (to whom the spell is addressed), while evocation enables the caster to directly shape the energy.

**Necromancy** is one of the most restrictive of all spell schools. It deals with dead things or the restoration of life, limbs, or vitality to living creatures.



Offensive spell icons are red, defensive spell icons are blue, and information spell icons are white.

## Spells in Baldur's Gate - by level

he spells are organised according to their group (priest or wizard) and level. Within each level, the spells are arranged alphabetically. At the start of each spell description is the following important game information:

Name: Each spell is identified by name. In parentheses after the name is the school to which that spell belongs. When more than one is listed, that spell is common to all schools given.

**School:** In parentheses after the spell name is the name of the school of magic to which the spell belongs. For wizard spells, this defines which spells a wizard specialist can learn, depending on the wizard's school of specialisation. For priest spells, the school notation is used only for reference purposes, to indicate which school the spell is considered to belong to. The spells of a given school have similar colours and casting effects – so you can gauge what an enemy is casting by the colour and appearance of the effects as he casts it.

Range: This lists the distance from the caster at which the spell effect occurs or begins, in feet. A "0" indicates the spell can be used on the caster only, with the effect embodied within or emanating from him. "Touch" means the caster can use the spell on others if he can physically touch them (that is, score a successful to hit roll).

**Duration:** This lists how long the magical energy of the spell lasts. Spells of instantaneous duration come and go the moment they are cast, although the results of these spells may be permanent and unchangeable by normal means. Spells of permanent duration last until the effects are negated by some means, usually by a dispel magic. Some spells have a variable duration.

**Casting Time:** This represents a fraction of the spell caster's six second personal initiative round which is used performing the chants and motions necessary to cast the spell. This time is exactly equivalent to the speed factor of a weapon. The spell casting time is varied by an initiative roll that is performed each time a spell is cast.

**Area of Effect:** This lists what is affected by the spell, be it an area, or a group of creatures. Some spells (such as bless) affect the friends or enemies of the caster. In all cases, this refers to the perception of the caster at the time the spell is cast.

**Saving Throw:** This lists whether the spell allows the target a saving throw and the effect of a successful save: "Neg." results in the spell

having no effect; "1/2" means the character suffers half the normal amount of damage; "None" means no saving throw is allowed.

**Spell Description:** The text provides a complete description of how the spell functions.

## Mage Spells - Level 1

## **Armour (Conjuration)**

Range: 0 Duration: 9 hours Casting Time: 1 round Area of Effect: The caster Saving Throw: None



By means of this spell, the wizard creates a magical field of force that serves as if it was scale mail armour (AC 6). Its effects are cumulative with Dexterity and, in the case of fighter/mages, with the shield bonus. The *Armour* spell does not hinder movement, adds no weight or encumbrance, nor does it prevent spell casting. It lasts until successfully dispelled or until the duration runs out.

#### Blindness (Illusion/Phantasm)

Range: Sight of caster Duration: 10 minutes Area of Effect: 1 creature Savina Throw: Nea.

Casting Time: 2



This spell blinds its target. A saving throw is allowed, and if successful there are no harmful effects. If a victim is blinded he receives -4 to hit on his attack rolls, and has a 4 point Armour Class penalty.

## **Burning Hands (Alteration)**

Range: 0 Duration: Instantaneous Area of Effect: The caster Savina Throw: 1/2

Casting Time: 1



When the wizard casts this spell, a jet of searing flame shoots from his fingertips. His hands must be held so as to send forth a fanlike sheet of flames: the wizard's thumbs must touch each other and fingers must be spread. The burning hands send out flame jets of five-foot length in a horizontal arc of about 120 degrees in front of the wizard. Any creature in the area of the flames suffers 1d3 hit points of damage, plus 2 points for each level of experience of the spell- caster, to a maximum of 1d3 + 20 points of fire damage. Those successfully saving vs. spell receive half damage.

#### Charm Person (Enchantment/Charm)

Range: Sight of caster Duration: 17 rounds Castina Time: 1 Area of Effect: 1 person Saving Throw: Neg. \*

This spell affects any single person it is cast upon. The term "person" includes any bipedal human, demihuman, or humanoid of man-size or smaller, such as brownies, dryads, dwarves, elves, gnolls, gnomes, goblins, half-elves, halflings, half-orcs, hobgoblins, humans, kobolds, lizard men, nixies, orcs, pixies, sprites, troglodytes, and others. Thus, a 10th-level fighter could be charmed, but an ogre could not. The person receives a saving throw vs. spell to avoid the effect., with — A recipient who fails a saving throw vs. spell regards the caster as a trusted friend and ally to be heeded and protected. The caster may give him orders, and the charmed individual will carry them out as quickly as possible.

If the caster harms, or attempts to harm, the charmed person by some overt action, or if a dispel magic spell is successfully cast upon the charmed person, the *Charm Person* spell is broken. If two or more charm effects simultaneously affect a creature, the most recent charm takes precedence. Note that the subject has full memory of the events that took place while he was charmed. No charmed creatures may leave the area or attack non-hostile targets.

Casting Charm on everyone thou might meet is not advisable as they may forget some information they might have otherwise told thee. Especially aggravating if they forget to pay thee or lose interest in a quest they gave thee! - Elminster

## Chill Touch (Necromancy)

Range: 0 Duration: 10 rounds Casting Time: 1 Area of Effect: The caster Saving Throw: Neg.



When the caster completes this spell, a blue glow encompasses his hand. This energy attacks the life force of any living creature upon which the wizard makes a successful melee attack. The touched creature must make a saving throw vs. spell or suffer 1-8 points of damage and receive a -2 THACO modifier. The spell is especially useful for Fighter/Mages, as the enhancement uses the Blunt weapon proficiency for purposes of attack roles and number of attacks per round.

#### **Chromatic Orb (Evocation)**

Range: Sight of caster Duration: special Castina Time: 1 Area of Effect: 1 creature Saving Throw: Neg.

(0)

This spell causes a 4-inch-diameter sphere to appear in the caster's hand. When thrown, the sphere heads unerringly to its target. The effect the orb has upon the target varies with the level of the mage who cast the spell. A 1st-level sphere inflicts 1-4 damage and blinds the target for one round. A 2nd-level sphere inflicts 1-6 damage and inflicts pain upon the victim. A 3rd-level sphere deals 1-8 damage and blums the victim. A 4th-level sphere deals 1-10 damage and blinds the target for 10 rounds. A 5th-level sphere deals 1-12 damage and stuns the target for 3 rounds. The 6th-level sphere deals 2-16 damage and causes weakness in the victim. The 7th-level sphere deals 2-16 damage and paralyses the victim for 20 rounds. A save against this spell negates both the damage and the other effects.

## Colour Spray (Alteration)

Range: 0 Duration: Instantaneous Area of Effect: 5' x 20' x 20' wedge

Saving Throw: Neg.

Casting Time: 1

Upon casting this spell, the wizard causes a vivid, fan-shaped spray of clashing colours to spring forth from his hand. From one to six creatures (1d6) within the area are affected in order of increasing distance from the wizard. All creatures in the area must make a saving throw or be rendered unconscious.

#### Friends (Enchantment/Charm)

Range: 0 Area of Effect: The caster Duration: 1d4 rounds Saving Throw: Special

+ 1 round/level Casting Time: 1

A *Friends* spell causes the wizard to temporarily gain 2d4 points of Charisma. Those who view the caster tend to be very impressed with the spellcaster and make an effort to be his friends and help him, as appropriate to the situation. Officious bureaucrats might decide to become helpful; surly gate guards might wax informative;

decide to become helpful; surly gate guards might wax informattacking orcs might spare the caster's life, taking him captive instead.

Grease (Conjuration)


Range: 10 yards Area of Effect: 30' x 30' area Duration: 3 rounds + 1 round/level Saving Throw: Special

Casting Time: 1

A *Grease* spell covers a material surface with a slippery layer of a fatty, greasy nature. Any creature entering the area or caught in it







when the spell is cast must save vs. spell or slip and skid, unable to move at normal rates. Those who successfully save can reach the nearest non-greased surface by the end of the round. Those who remain in the area are allowed a saving throw each round until they escape the area.

## **Identify (Divination)**

Range: 0 Area of Effect: 1 item Duration: 1 round/level Savina Throw: None

Casting Time: Special

When an *Identify* spell is cast, the magical item subsequently touched by the wizard can be identified. The chance of identifying the item is 100%. The spell identifies the items name, what it does. and if it is cursed

#### Infravision (Divination)

Area of Effect: 1 creature Range: 0 Duration: 10 turns Saving Throw: None

Castina Time: Special

The recipient of this spell gains the ability to see with infravision, just as an elf or dwarf.

## Larloch's Minor Drain (Necromancy)

Range: Sight of caster Area of Effect: 1 creature Duration: Instant Savina Throw: None

Casting Time: 1

With this spell the wizard drains the life force from a target and adds it to his own. The target creature suffers 1-4 damage, while the wizard gains 1-4 hit points. If the wizard goes over his maximum hit point total with this spell, he loses them after 10 rounds.

## Magic Missile (Evocation)

Range: Sight of caster Area of Effect: 1 creature Duration: Instantaneous Savina Throw: None

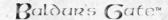
Casting Time: 1

Use of the Magic Missile spell, one of the most popular 1st-level spells, creates up to five missiles of magical energy that dart forth from the wizard's fingertip and unerringly strike their target, which must be a creature of some sort. Each missile inflicts 1d4+1 points of damage. For every two extra levels of experience, the wizard gains an additional missile - he has two at 3rd level, three at 5th level, four at 7th level, etc., up to a total of five missiles at 9th level.









#### **Protection from Evil (Abjuration)**

Range: Touch Duration: 10 rounds Castina Time: 1

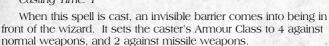
Area of Effect: The caster Saving Throw: None

When this spell is cast, it creates a magical barrier around the recipient at a distance of one foot. The barrier moves with the recipient and has two major effects: First, all attacks made by evil or evilly enchanted creatures against the protected creature receive a penalty of -2 to each attack roll, and any saving throws caused by such attacks are made by the protected creature with a +2 bonus.

#### Shield (Evocation)

Range: 0 Area of Effect: The caster Saving Throw: None Duration: 5 turns

Castina Time: 1



#### **Shocking Grasp (Alteration)**

Ranae: Touch Area of Effect: 1 creature Saving Throw: None Duration: Special

Castina Time: 1

When the wizard touches a creature while this spell is in effect. an electrical charge will deal 1-10 damage to the creature. The wizard only has one charge, and once an opponent has been touched the spells energies have been used. The spell always hits unless the mage is disrupted.

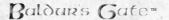
## Sleep (Enchantment/Charm)

Range: Sight of caster Area of Effect: Special Duration: 5 rounds/level Saving Throw: Neg.

Castina Time: 1

When a wizard casts a Sleep spell, he causes a comatose slumber to come upon one or more creatures (other than undead and certain other creatures specifically excluded from the spells effects). All creatures to be affected by the Sleep spell must be within 30 feet of each other. Creatures in the area of effect must make a saving throw at a -3 penalty or fall asleep. Monsters with 4+3 Hit Dice (4 Hit Dice plus 3 hit points) or more are unaffected. The centre of the area of effect is determined by the spellcaster. Magically sleeping opponents can be attacked with substantial bonuses.





## Mage Spells - Level 2

#### Agannazar's Scorcher (Evocation)

Range: 20 yards Area of Effect: 2-foot by 60-foot jet.

Duration: Instantaneous Saving Throw: None

Casting Time: 3

Upon casting this spell a jet of flame appears at the caster's fingertips and bursts out toward one target of the caster's choice. That target is hit by this flame for 3-18 points of damage, as is anyone who stands in the path of the flame. There is no saving throw against this spell, though anti-fire capabilities such as fire resistance will apply and may reduce or eliminate the damage.

#### Blur (Illusion/Phantasm)

Range: 0 Area of Effect: The caster Duration: 3 rounds + 1 round/level Saving Throw: None

Casting Time: 2

When a Blur spell is cast, the wizard causes the outline of his form to become blurred, shifting and wavering. This distortion causes all missile and melee combat attacks against the caster to be made with -3 penalties. The wizard also gains a +1 to all of his saving throws.

#### **Detect Invisibility (Divination)**

Range: 10 yards/level Area of Effect: Special Duration: 4 turns Saving Throw: None

Casting Time: 2

When the wizard casts a *Detect Invisibility* spell, he is able to see clearly any objects or beings that are invisible, as well as any that are astral, ethereal, or out of phase. In addition, it enables the wizard to detect hidden or concealed creatures (e.g., thieves in shadows, halflings in underbrush, and so on). It does not reveal the method of concealment or invisibility, except in the case of astral travelers (where the silver cord can be seen). It does not reveal illusions or enable the caster to see through physical objects. Note: if an invisible creature enters the area of effect after the spell has already been cast, the creature will remain invisible.

## **Ghoul Touch (Necromancy)**

Range: 0 Area of Effect: The caster Duration: 5 rounds Saving Throw: Neg.

Casting Time: 3

When the caster completes this spell, a green glow encompasses his hand. When the wizard makes a successful melee attack against a creature, that creature is paralysed by the negative energy. The touched creature must make a saving throw vs







spell or be paralysed for 5 rounds. The spell is especially useful for Fighter/Mages, as the enhancement uses the Blunt weapon proficiency for purposes of attack rolls and number of attacks per round.

#### Horror (Necromancy)

Range: Sight of caster Area of Effect: 30-foot cube Duration: 10 rounds Saving Throw: Neg.

Casting Time: 2

All enemies within the area of effect when this spell is cast must save vs. spell or flee in terror. Certain creatures are immune to the effects of fear, including all undead.

#### Invisibility (Illusion/Phantasm)

Range: Touch Area of Effect: 1 creature
Duration: Special Saving Throw: None

Casting Time: 2

This spell causes the creature touched to vanish from sight and be undetectable by normal vision or even infravision. Of course, the invisible creature is not magically silenced, and certain other conditions can render the creature detectable. Even allies cannot see the invisible creature or his gear, unless these allies can normally see invisible things or employ magic to do so. Items dropped or put down by the invisible creature become visible, items picked up disappear if tucked into the clothing or pouches worn by the creature. The spell remains in effect until it is magically broken or dispelled, until the wizard or recipient cancels it, until the recipient attacks any creature, or until 24 hours have passed. Thus the invisible being can open doors, talk, eat, climb stairs, etc., but if he attacks, he immediately becomes visible, although the invisibility enables him to attack first.

#### Knock (Alteration)

Range: Sight of caster Area of Effect: Locked door or chest Duration: Special Saving Throw: None

Castina Time: 1

The *Knock* spell opens locked, held or wizard locked doors. It opens secret doors, as well as locked boxes or chests. It does not raise barred gates or similar impediments.

## **Know Alignment (Divination)**

Range: 10 yards Area of Effect: 1 creature
Duration: instant Saving Throw: Neg.

Casting Time: 1 round

A Know Alignment spell enables the mage to exactly read the aura of a creature. The caster must remain stationary and concentrate on the subject for a full round. If the creature rolls a successful saving throw vs. spell, the caster learns nothing about









that particular creature from the casting. Certain magical devices negate the power of the *Know Alignment* spell. Evil creatures will glow red, neutrals blue, and friendly creatures will glow green for a brief period.

#### Luck (Enchantment/Charm)

Range: 10 yards Area of Effect: 1 creature
Duration: 3 rounds Saving Throw: None

Casting Time: 2

The recipient of this spell is lucky in every thing that he does for the next 3 rounds. He receives a bonus +1 to any of his actions. This includes saving throws, to hit chances, thieving skills, etc.

#### Melf's Acid Arrow (Conjuration)

Range: Sight of caster Area of Effect: 1 creature Duration: Special Saving Throw: Special

Casting Time: 2

By means of this spell, the wizard creates a magical arrow that speeds to its target unerringly. The arrow has no attack or damage bonus, but it inflicts 2d4 points of acid damage. (There is no splash damage.) For every three levels that the caster has achieved, the acid lasts for another round, unless somehow neutralised, inflicting another 2d4 points of damage each round. So at 3rd-5th level, the acid lasts two rounds, at 6th-8th level, the acid lasts for three rounds, etc.

## Mirror Image (Illusion/Phantasm)

Range: 0 Area of Effect: 6-foot radius Duration: 3 rounds/level Savina Throw: None

Casting Time: 2

When a *Mirror Image* spell is invoked, the spellcaster causes from two to eight exact duplicates of himself to come into being around him. These images do exactly what the wizard does. Since the spell causes a blurring and slight distortion when it is cast, it is impossible for opponents to be certain which are the illusions and which is the actual wizard. When an image is struck by a melee or missile attack, magical or otherwise, it disappears, but any other existing images remain intact until struck. The images shift from round to round so that an enemy must first hit every image before being able to hit the wizard.





#### **Protection from Petrification (Abjuration)**

Range: 0 Area of Effect: 1 creature
Duration: 3 rounds/level Saving Throw: None

Casting Time: 1

This spell grants the recipient immunity to all petrification attacks. This includes basilisk and medusa gaze, cursed scrolls of petrification, etc.

## Resist Fear (Abjuration)

Range: 10 yards Area of Effect: 1 creature Duration: 1 hour Saving Throw: Special

Casting Time: 1

 $\bigcirc$ 

This mage spell instills courage in the spell recipient, raising his morale to its highest. The recipients morale will gradually reset to normal as the duration runs out. If the recipient is affected by magical fear, this spell is negated.

## Stinking Cloud (Evocation)

Range: Sight of caster Duration: 1 round/level Area of Effect: 20-foot cube Saving Throw: Special

Casting Time:2

The Stinking Cloud spell creates a billowing mass of nauseous vapours up to 30 yards away from the wizard. Any creature caught within the cloud must roll a successful saving throw vs. poison at +2 or be reeling and unable to attack because of nausea, for 1 round following. Those who make successful saving throws can leave the cloud without suffering any ill effects, although those remaining in the cloud must continue to save each round. These poisonous effects can be slowed or neutralised by appropriate magic.

## Strength (Alteration)

Range: Touch Area of Effect: 1 person
Duration: 1 hour/level Saving Throw: None

Casting Time: 1 turn



Application of this spell increases the Strength of the character to 18/50. The character receives any strength bonuses appropriate. If a character has higher than 18/50 strength, then this spell will actually lower the strength of the recipient.

#### **Vocalise (Alteration)**

Range: Touch Area of Effect: 1 spell caster
Duration: 10 rounds Saving Throw: None

Casting Time: 2



The recipient of this spell can cast spells with a verbal component without having to make any noise, so long as the casting takes place entirely within the duration of the *Vocalise* spell.



Only the verbal requirement of spells is deleted. This spell has no effect on other noises or speech – it simply removes a spell's verbal component.

This spell is of great use when quiet is desired in spell casting or the individual has been magically silenced.

#### Web (Evocation)

Range: 5 yards/level Area of Effect: Special Duration: 2 turns/level Saving Throw: 1/2

Casting Time: 2



A *Web* spell creates a many-layered mass of strong, sticky strands similar to spider webs but far larger and tougher. Creatures caught within webs, or simply touching them, become stuck among the gluey fibres. Anyone in the area when the spell is cast must roll a saving throw vs. spell with a -2 penalty. If the saving throw is successful, two things may have occurred. If the creature has room to escape the area, then it is assumed to have jumped free. If there is no room to escape, then the webs are only half strength. Half strength webs allow for a person to slowly make his way out of the web. He may not make any physical attacks while within the web.

# Mage Spells - Level 3

# Clairvoyance (Divination)

Range: Special Area of Effect: Special Duration: 1 round Saving Throw: None

Casting Time: 3



The *Clairvoyance* spell empowers the wizard to see in his mind the geographical features and buildings of the region he is currently exploring. It extends to a great range, but cannot reveal creatures or their movement. the spell does not function indoors or underground.

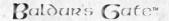
#### Dire Charm (Enchantment/Charm)

Range: 20 yards Area of Effect: 1 creature Duration: 20 rounds Saving Throw: Neg.

Casting Time: 3



This spell works in a manner very similar to the *Charm Person* spell. However, the affected creature goes into a berserk state, wanting no one to harm his master (the spell caster). Thus, the creature will fight enemies of the caster, even former allies. The spell is limited in the same manner as *Charm Person Spell*. The spell can affect any bipedal human, demihuman, or humanoid of man-size or smaller, such as brownies, dryads, dwarves, elves,



gnolls, gnomes, goblins, half-elves, halflings, half-orcs, hobgoblins, humans, kobolds, lizard men, nixies, orcs, pixies, sprites, troglodytes, and others. Thus, a 10th-level fighter could be charmed, but an ogre could not.

### Dispel Magic (Abjuration)

Range: Sight of caster Duration: Instantaneous Casting Time: 3 Area of Effect: 30-foot cube Saving Throw: None

A Dispel Magic spell removes magical effects upon anyone within the area. This includes effects given from spells, potions and effects from certain magical items. It does not, however, affect magical items themselves.

This spell can wreak havoc on thy allies and enemies alike.

Cast it wisely! - Elminster

#### Fireball (Evocation)

Range: Sight of caster Duration: Instantaneous Area of Effect: 20-foot radius Saving Throw: 1/2



Casting Time: 3

A Fireball spell is an explosive burst of flame, which detonates with a low roar and delivers damage proportional to the level of the wizard who cast it: 1d6 points of damage for each level of experience of the spellcaster (up to a maximum of 10d6). The wizard points his finger and speaks the range (distance and height) at which the fireball is to burst. A streak flashes from the pointing digit and, unless it impacts upon a material body or solid barrier prior to attaining the prescribed range, blossoms into the fireball (an early impact results in an early detonation). Creatures failing their saving throws suffer full damage from the blast. Those who roll successful saving throws manage to dodge, fall flat, or roll aside, receiving half damage.

# Flame Arrow (Conjuration/Summoning)

Range: sight of caster Duration: 1 round Casting Time: 3 Area of Effect: Special Saving Throw: None



This spell enables the caster to hurl fiery bolts at opponents within range. Each bolt inflicts 1d6 points of piercing damage, plus 4d6 points of fire damage. Only half of the fire damage is inflicted if the creature struck saves vs. spell. The caster receives one bolt for every five experience levels (two bolts at 10th level, three at 15th level, etc.). Bolts must be used on creatures within 20 yards of each other and in front of the wizard.

#### **Ghost Armour (Conjuration)**

Area of Effect: 1 creature Range: Touch Duration: 10 turns Savina Throw: None

Casting Time: 1



By means of this spell, the wizard creates a magical field of force that serves as if it were plate armour (AC 2). It is cumulative with Dexterity effects and, in the case of fighter/mages, with the shield bonus. The Ghost Armour spell does not hinder movement, adds no weight or encumbrance, nor does it prevent spellcasting. It lasts until dispelled or until the duration runs out.'

#### Haste (Alteration)

Range: Sight of caster Area of Effect: 40' cube, 1 creature/level

Duration: 3 rounds + 1 round/level Savina Throw: None

Casting Time: 3

When this spell is cast, each affected creature functions at double its normal movement and attack rates. A hasted creature gains a -2 initiative bonus. Thus, a creature moving at 6 and attacking once per round would move at 12 and attack twice per round. Spellcasting and spell effects are not sped up. All affected by the Haste spell must be in the designated area of effect. Note that this spell negates the effects of a Slow spell. This spell is not cumulative with itself or with other similar magic.

## Hold Person (Enchantment/Charm)

Range: Sight of caster Area of Effect: special Duration: 1 round/level Saving Throw: Neg.

Castina Time: 3



This spell holds 1-4 humans, demihumans, or humanoid creatures rigidly immobile and in place for five or more rounds. The Hold Person spell affects any bipedal human, demihuman, or humanoid of mansize or smaller, including brownies, dryads, dwarves, elves, gnolls, gnomes, goblins, half-elves, halflings, halforcs, hobgoblins, humans, kobolds, lizard men, nixies, orcs, pixies, sprites, troglodytes, and others. Thus, a 10th-level fighter could be held, while an ogre could not. The effect selects the enemies closest to the target and holds them. Enemies making their saving throws are totally unaffected by the spell. Undead creatures cannot be held. Held creatures cannot move or speak, but they remain aware of events around them and can use abilities not requiring motion or speech. Being held does not prevent the worsening of the subjects' condition due to wounds, disease, or poison.

### **Lightning Bolt (Evocation)**

Range: Sight of caster Duration: Instantaneous

Castina Time: 3

Area of Effect: Special Saving Throw: 1/2

Upon casting this spell, the wizard releases a powerful stroke of electrical energy that inflicts 1d6 points of damage per level of the spellcaster to each creature within its area of effect (maximum damage of 10d6). A successful saving throw vs. spell reduces this damage to half (round fractions down). When the lightning bolt intersects with a wall it will rebound until it reaches its full length – hitting the same enemy multiple times, or even members of your own party.

# Monster Summoning I (Conjuration/Summoning)

Range: Sight of caster Area of Effect: Special

Duration: 3 rounds + 1 round/level Saving Throw: None

Casting Time: 4

Within one round of casting this spell, the wizard magically conjures 8 Hit Dice of monsters. These appear within spell range and attack the caster's opponents, until the spell duration expires, or the monsters are slain. These creatures do not check morale and vanish when slain. If no opponent exists to fight, and the wizard can communicate with them, the summoned monsters can perform other services for the wizard.

## Nondetection (Abjuration)

Range: Sight of caster Area of Effect: 1 creature or item

Duration: 20 turns Saving Throw: None

Casting Time: 3

By casting this spell, the wizard makes the creature or object touched undetectable by divination spells such as *Clairaudience*, *Clairuoyance*, *Locate Object*, *ESP*, and detect spells. It also prevents location by such magical items as *crystal balls* and *ESP medallions*. It does not affect the *Know Alignment* spell.

# **Protection from Normal Missiles (Abjuration)**

Range: Touch Area of Effect: 1 creature

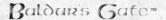
Duration: 1 turn/level Savina Throw: None

Casting Time: 3

By means of this spell, the wizard bestows total invulnerability to all non magical hurled and projected missiles, such as arrows, axes, bolts, javelins, small stones, and spears. Note, however, that this spell does not provide protection from such magical attacks as Fireballs, Lightening Bolts, Magic Missiles or magically enhanced projectiles.







### Skull Trap (Necromancy)

Range: 20 yards Duration: Until triggered Casting Time: 3

Area of Effect: 30-foot radius Saving Throw: None



Upon casting this spell, a skull is thrown by the caster at the target area. The skull floats in the area until a creature comes within 20 feet of it. When this happens the skull is triggered and explodes, damaging everyone within a 30 foot radius. The damage inflicted is equal to 1-6 hit points per level of the caster. When casting this spell it is wise to set it far away from the party, lest they set it off accidently.

### Slow (Alteration)

Castina Time: 3

Range: Sight of caster Duration: 10 rounds

Area of Effect: 40-foot cube Saving Throw: Neg.



A Slow spell causes creatures to move and attack at 1/2 of their normal rates. It negates *Haste*, but does not otherwise affect magically speeded or slowed creatures. Slowed creatures have an Armour Class penalty of +4 to AC, and an attack penalty of -4. Creatures save at -4 vs the spell.

## Vampiric Touch (Necromancy)

Range: Touch Area of Effect: 1 creature Duration: Instantaneous Saving Throw: None

Casting Time: 3

Casting Time: 4



When the caster successfully touches an opponent in melee. the opponent loses 1-6 hit points for every two caster levels, to a maximum drain of 6-36 for a 12th-level caster. These hit points are added to the caster's total, with any hit points over the caster's normal maximum total treated as temporary additional hit points. The temporary hit points last for 5 turns.

# Mage Spells - Level 4

#### Confusion (Enchantment/Charm)

Range: Sight of caster Area of Effect: Up to 60-foot cube Duration: 2 rounds + 1 round/level

Saving Throw: Special



This spell causes confusion in one or more creatures within the area, creating indecision and the inability to take effective action. All creatures within the area of affect are allowed saving throws vs. spell with a -2 penalty. Those successfully saving are unaffected by the spell. The spell lasts for two rounds plus one round for each level of the caster. Those who fail their saving throws will either go

berserk, stand confused or wander about for the duration of the spell. Wandering creatures move as far from the caster as possible, according to their most typical mode of movement (characters walk, fish swim, bats fly, etc.). Any confused creature that is attacked perceives the attacker as an enemy and acts according to its basic nature.

#### **Dimension Door (Alteration)**

Range: 0 Area of Effect: The caster Duration: Instantaneous Saving Throw: None

Casting Time: 1

This spell transports the caster to any place within the visual range of the caster. When the spell is cast a dimensional portal opens up in front of the caster, which he immediately steps through.

### Improved Invisibility (Illusion/Phantasm)

Range: Touch Area of Effect: 1 creature
Duration: 10 rounds Saving Throw: None

Casting Time: 4

This spell is similar to the *Invisibility* spell, but the recipient is able to attack, either by missile discharge, melee combat, or spellcasting, and remain unseen. However, telltale traces, a shimmering, allow an observant opponent to attack the invisible spell recipient. These traces are only noticeable when specifically looked for (after the invisible character has made his presence known). Attacks against the invisible character suffer a -4 penalty to attack rolls, and the invisible characters saving throws are made with a +4 bonus.

## Minor Globe of Invulnerability (Abjuration)

Range: 0 Area of Effect: 5-foot-radius sphere
Duration: Lround/level Savina Throw: None

Duration: 1 round/level Saving Throw: None

Casting Time: 4

This spell creates an immobile, faintly shimmering magical sphere around the caster that prevents any 1st-, 2nd-, or 3rd-level spell effects from penetrating (i.e., the area of effect of any such spell does not include the area of the *Minor Globe of Invulnerability*). This includes innate abilities and effects from devices. However, any type of spell can be cast out of the magical sphere, and these pass from the caster of the globe to their subject without affecting the minor globe. Spells of the 4th- level and higher are not affected by the globe. The globe can be brought down by a successful *Dispel Magic* spell.





#### Monster Summoning II (Conjuration/Summoning)

Range: Sight of caster
Duration: 3 rounds + 1 round/level
Castina Time: 4

Area of Effect: Special Saving Throw: None



This spell is much like the 3rd-level Monster Summoning I spell, except that this spell summons 12 Hit Dice of monsters. These appear anywhere within the spell range and attack the caster's opponents, until the spell duration expires, or the monsters are slain. These creatures do not check morale; they vanish when slain. If no opponent exists to fight and the wizard can communicate with them, the summoned monsters can perform other services for the summoning wizard.

# Mage Spells - Level 5

#### Animate Dead (Necromancy)

Range: 10 yards Duration: Instantaneous Casting Time: 5 rounds Area of Effect: Special Saving Throw: None



This spell creates the lowest of the undead monsters, skeletons or zombies, usually from the bones or bodies of dead humans, demihumans, or humanoids. The spell causes these remains to become animated and obey the simple verbal commands of the caster, regardless of how they communicated in life. The skeletons or zombies can follow the caster, remain in an area and attack any creature (or just a specific type of creature) entering the place, etc. The undead remain animated until they are destroyed in combat or are turned; the magic cannot be dispelled. The caster can animate one skeleton or one zombie for each experience level he has attained.

### Cloudkill (Evocation)

Range: 10 yards Duration: 1 round/level Casting Time: 5 Area of Effect: 40' wide, 20' high, 20' deep cloud Saving Throw: Special



This spell generates a billowing cloud of ghastly yellowish green vapours that is so toxic as to slay any creature with fewer than 4+1 Hit Dice, cause creatures with 4+1 to 6 Hit Dice to roll saving throws vs. poison with -4 penalty or be slain. Holding one's breath has no effect on the lethality of the spell. Those above 6th level (or 6 Hit Dice) must leave the cloud immediately or suffer 1d10 points of poison damage each round while in the area of effect.

#### Monster Summoning III (Conjuration/Summoning)

Range: Sight of caster Area of Effect: Special Duration: 4 rounds + 1 round/level Saving Throw: None

Casting Time: 5

This spell is much like the 3rd-level Monster Summoning I spell, except that this spell summons 16 Hit Dice of monsters. These appear within spell range and attack the caster's opponents, until the spell duration expires, or the monsters are slain. These creatures do not check morale and vanish when slain. If no opponent exists to fight, and the wizard can communicate with them, the summoned monsters can perform other services for the wizard.

#### Shadow Door (Illusion/Phantasm)

Range: 10 yards Area of Effect: Special Duration: 1 round/level Saving Throw: None

Casting Time: 2

By means of this spell, the wizard creates the illusion of a door. The illusion also permits the wizard to appear to step through this "door" and disappear. In reality he has darted aside and can flee, totally invisible, for the spell duration. A *True Seeing* spell, a *gem of seeing*, or similar magical means can discover the wizard.

# Priest Spells – Level 1

#### Bless (Conjuration/Summoning)

Range: Sight of caster Area of Effect: 50-foot cube
Duration: 6 rounds Saving Throw: None

Casting Time: 1 round

Upon uttering the *Bless* spell, the caster raises the morale of friendly creatures and any saving throw rolls they make against fear effects by +1. Furthermore, it raises their attack dice rolls by +1. The caster determines at what range (up to 60 yards) he will cast the spell. At the instant the spell is completed, it affects all creatures in a 50-foot cube cantered on the point selected by the caster (thus, affected creatures leaving the area are still subject to the spells effect; those entering the area after the casting is completed are not).

## Command Word: Die (Enchantment/Charm)

Range: Sight of caster Area of Effect: 1 creature
Duration: 1 round Saving Throw: None

Casting Time: 1

This spell enables the priest to command another creature to "die" (sleep) for a single round. At the end of the round the creature awakens unharmed.







### **Cure Light Wounds (Necromancy)**

Range: Touch Area of Effect: 1 creature Duration: Instantaneous Saving Throw: None

Castina Time: 5

When casting this spell and laying his hand upon a creature, the priest causes 1-8 points of wound or other injury damage to the creatures body to be healed. This healing cannot affect creatures without corporeal bodies, nor can it cure wounds of creatures not living or of extraplanar origin. Curing is permanent only insofar as the creature does not sustain further damage.

## **Detect Evil (Divination)**

Range: Sight of Caster Area of Effect: Sight Duration: 1 turn Saving Throw: None

Castina Time: 1 round

This spell discovers emanations of evil from any creature. Any evil creature within the range of the spell will glow red briefly.

#### **Entangle (Alteration)**

Range: Sight of caster Area of Effect: 40-foot cube Duration: 1 turn Saving Throw: Neg

Casting Time: 4

By means of this spell, the caster is able to cause plants in the area of effect to entangle creatures within the area. The grasses. weeds, bushes, and even trees wrap, twist, and entwine about the creatures, holding them fast for the duration of the spell. A creature that rolls a successful saving throw vs. spell avoids entanglement. All creatures have a +3 bonus to their saves. An entangled creature can still attack

# Magical Stone (Enchantment)

Range: Sight of Caster Area of Effect: Special Savina Throw: None Duration: Special

Casting Time: 4

By using this spell, the priest can temporarily enchant a small pebble. The magical stone is then hurled or slung at an opponent. The stone deals 1-4 damage to whomever it hits. The stone is considered a +1 weapon for determining if a creature can be struck (those struck only by magical weapons, for instance), although it does not have an attack or damage bonus.







#### Protection from Evil (Abjuration)

Area of Effect: 1 creature Range: Touch Duration: 10 rounds Savina Throw: None

Casting Time: 1

When this spell is cast, it creates a magical barrier around the recipient at a distance of one foot. This barrier moves with the recipient and all attacks made by evil or evilly enchanted creatures against the protected creature receive a penalty of -2 to each attack roll, and any saving throws caused by such attacks are made by the protected creature with a +2 bonus.

## Remove Fear (Abjuration)

Area of Effect: 1 creature/4 levels Range: 10 yards Duration: 1 hour

Saving Throw: Special

Casting Time: 1

This priest spell instills courage in the spell recipient, raising his morale to its highest. The recipients morale will gradually reset to normal as the duration runs out. If the recipient is effected by magical fear, this is removed.

#### Sanctuary (Abjuration)

Area of Effect: The caster Range: 0 Saving Throw: None Duration: 10 rounds

Castina Time: 4

When the priest casts a Sanctuary spell, it causes all of his opponents to ignore his existence: it as if he is invisible. While protected by this spell, the subject cannot take direct offensive action without breaking the spell, but may use non-attack spells or otherwise act in any way that does not violate the prohibition against offensive action. This allows a warded priest to heal wounds, for example, or to *Bless* himself. He cannot cast spells on other creatures without ending the spell.

# Shillelagh (Alteration)

Range: Touch Area of Effect: Special Duration: 4 rounds + 1 round/level Saving Throw: None

Casting Time: 2

This spell enables the caster to create a magical cudgel that has a +1 bonus to its attack roll and inflicts 2d4 points of damage on opponents. This spell is especially useful for Fighter/Clerics, as the enhancement uses the Small Swords weapon proficiency for purposes of attack rolls and number of attacks per round.







# **Priest Spells - Level 2**

#### Aid (Necromancy, Conjuration)

Area of Effect: 1 creature Range: Touch Duration: 1 round + 1 round/level

Savina Throw: None

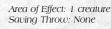
Casting Time: 5

The recipient of this spell gains the benefit of a Bless spell (+1 to attack rolls and saving throws) and a special bonus of 1d8 additional hit points for the duration of the spell. The Aid spell enables the recipient to actually have more hit points than his full normal total. The bonus hit points are lost when the recipient takes damage; they cannot be regained by curative magic.

#### Barkskin (Alteration)

Range: Touch Duration: 4 rounds + 1 round/level

Casting Time: 5





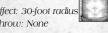
When a priest casts the Barkskin spell upon a creature, its skin becomes as tough as bark, increasing its base Armour Class to AC 6, plus 1 AC for every four levels of the priest: Armour Class 5 at 4th level. Armour Class 4 at 8th. and so on. In addition, saving throw rolls vs. all attack forms except magic gain a +1 bonus. This spell can be placed on the caster or on any other creature he touches.

#### Chant (Conjuration/Summoning)

Ranae: 0 Duration: 5 rounds

Casting Time: 1 round

Area of Effect: 30-foot radius Saving Throw: None



By means of the Chant spell, the priest brings special favour upon himself and his party, and causes harm to his enemies. When the Chant spell is completed, all attack and damage rolls and saving throws made by those in the area of effect who are friendly to the priest gain +1 bonuses, while those of the priest's enemies suffer -1 penalties. Multiple chants are not cumulative.

#### Charm Person or Mammal (Enchantment/Charm)

Range: Sight of caster Area of Effect: 1 person or mammal

Duration: Special Saving Throw: Neg.

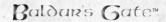
Casting Time: 5

The effects of this spell are identical to the 1st-level wizard spell Charm Person

# **Draw Upon Holy Might (Invocation)**

Area of Effect: The caster Range: 0 Saving Throw: None Duration: 10 rounds Casting Time: 2





The priest calls upon his god to grant him power for a short period. When he does this his Strength, Constitution and Dexterity all are raised by 1 point for every 3 levels of the caster. A 3rd-level caster would have his abilities raised by 1, while a 12th-level caster would have all his abilities raised by 4.

#### **Find Traps (Divination)**

Range: Sight of caster Duration: 3 turns

Casting Time: 5

Area of Effect: 10-foot path Saving Throw: None

When a priest casts a *Find Traps* spell, all traps – concealed normally or magically, of magical or mechanical nature – become apparent to him, much as if he or she were a thief. A trap is any device or magical ward that meets three criteria: it can inflict a sudden or unexpected result, the spellcaster would view the result as undesirable or harmful, and the creator specifically intended the harmful or undesirable result as such. Thus traps include alarms, glyphs, and similar spells or devices.

#### Flame Blade (Evocation)

Range: 0 Area of Effect: 3 foot-long blade Duration: 4 rounds + 1 round/2 levels Saving Throw: None Casting Time: 4



With this spell, the caster causes a blazing ray of red-hot fire to spring forth from his hand. This blade-like ray is wielded as if it were a scimitar. If the caster successfully hits with the flame blade in melee combat, the creature struck suffers 1d4 + 4 points of damage, with a damage bonus of +2 (i.e., 7-10 points) if the creature is undead or is especially vulnerable to fire. If the creature is protected from fire, the damage inflicted is reduced by 2 (i.e., 1d4 + 2 points). Fire dwellers and those using fire as an innate attack form suffer no damage from the spell. However, it is not a magical weapon in the normal sense of the term, so creatures (other than undead) struck only by magical weapons are not harmed by it. This spell does not function underwater. This spell is especially useful for Fighter/Clerics or Fighter/Druids, as the enhancement uses the Small Sword weapon proficiency for purposes of attack rolls and number of attacks per round.

## Goodberry (Alteration, Evocation)

Range: 0
Duration: Permanent
Castina Time: 1 round

Area of Effect: Special Saving Throw: None



Casting a *Goodberry* spell creates 5 magical berries that the caster can carry with him. These berries cure one point of physical damage for each one eaten.

#### Hold Person (Enchantment/Charm)

Range: Sight of caster Area of Effect: Special Duration: 2 rounds/level Saving Throw: Neg.

Casting Time: 5

The effects of this spell are identical to the 3rd-level wizard spell Hold Person.

## **Know Alignment (Divination)**

Range: 10 yards Area of Effect: 1 creature
Duration: Instantaneous Saving Throw: Neg.

Casting time: 1 round

A Know Alignment spell enables the priest to exactly read the aura of a creature. The caster must remain stationary and concentrate on the subject for a full round. If the creature rolls a successful saving throw vs. spell, the caster learns nothing about that particular creature from the casting. Certain magical devices negate the power of the Know Alignment spell. Evil creatures will glow red, neutrals blue, and friendly creatures will glow green for a brief period.

#### Resist Fire and Cold (Alteration)

Range: Touch Area of Effect: 1 creature Duration: 1 round/level Saving Throw: None

Casting Time: 5

When this spell is placed upon a creature by a priest, the creatures body is toughened to withstand heat and cold. Complete immunity to mild conditions (standing naked in the snow or reaching into an ordinary fire to pluck out a note) is gained. The recipient can somewhat resist intense heat or cold (whether natural or magical in origin), such as red-hot charcoal, a large amount of burning oil, flametongue swords, fire storms, fireballs, meteor swarms, red dragon's breath, frostbrand swords, ice storms, wands of frost, or white dragon's breath. In all of these cases, the temperature affects the creature to some extent. The recipient has all damage sustained by fire or cold reduced by 50%.

## Silence, 15' Radius (Alteration)

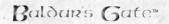
Range: Sight of caster Area of Effect: 15-foot-radius sphere

Duration: 2 rounds/level Saving Throw: Neg.

Casting Time: 5

Upon casting this spell, complete silence prevails in the affected area. All sound is stopped: conversation is impossible and spells cannot be cast. Each creature in the area must make a saving throw Vs Spell at -5; if the save is failed then they are silenced for the duration of the spell. This spell does not continue to affect the area after being cast; only those in the area at the time of the casting are affected by the silence.





#### Slow Poison (Necromancy)

Range: Touch Area of Effect: 1 creature Duration: Instantaneous Saving Throw: None

Casting Time: 1

When this spell is placed upon a poisoned individual, it greatly slows the effects of venom, actually neutralising all but the most deadly poisons.

## **Spiritual Hammer (Invocation)**

Range: 10 uards/level Area of Effect: Special Duration: 3 rounds + 1 round/level Saving Throw: None

Casting Time: 5

By calling upon his deity, the caster of a Spiritual Hammer spell brings into existence a magical hammer. The priest for the duration of the spell may use the magic weapon. It strikes as a magical weapon with a bonus of +1 for every six experience levels (or fraction) of the spellcaster, up to a total of +3 to the attack roll and +3 to the damage roll for a 13th-level caster. The base damage inflicted when it scores a hit is exactly the same as a normal war hammer, Id 4+1.

# **Priest Spells - level 3**

# Animate Dead (Necromancy)

Area of Effect: Special Range: 10 uards Saving Throw: None Duration: Instantaneous

Castina Time: 1 round

The effects of this spell are identical to the 5th-level wizard spell Animate Dead

# Call Lightning (Alteration)

Range: 0 Area of Effect: 360-foot radius

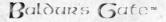
Duration: 1 turn/level Saving Throw: 1/2

Casting Time: 1 turn

When a Call Lightning spell is cast, it must be cast outside, otherwise it will not work. The caster is able to call down bolts of lightning. The caster can call down one bolt per turn. The spell has a duration of one turn per caster level. Each bolt causes 2-8 points of electrical damage, plus an additional 1d8 points for each of the caster's experience levels. Thus, a 4th-level caster calls down a 6d8 bolt (2d8 + 4d8). The bolt of lightning flashes down in a vertical stroke at any of the priest's enemies. The caster does not choose the targets of the spell, though the lighting will not strike any of his allies.







### **Dispel Magic (Abjuration)**

Range: Sight of caster Area of Effect: 30-foot cube Duration: Instantaneous Saving Throw: None

Castina Time: 6

The effects of this spell are identical to the 3rd-level wizard spell Dispel Magic.

### Glyph of Warding (Abjuration, Evocation)

Area of Effect: Special Range: Touch Saving Throw: Special Duration: Permanent until

discharged

Castina Time: Special

A Glyph of Warding is a powerful inscription, magically drawn to prevent unauthorised or hostile creatures from passing, entering, or opening. It can be used to guard a small bridge, to ward an entry, or as a trap on a chest or box. Any creature violating the warded area is subject to the magic it stores. A successful saving throw vs. spell enables the creature to escape the effects of the glyph. When the spell is cast, the priest weaves a tracery of faintly glowing lines around the warding sigil. When the glyph is activated, it deals 1-4 points of electrical damage per level of the caster to the victim.

#### Hold Animal (Enchantment/Charm)

Range: Sight of caster Area of Effect: Special Saving Throw: Neg. Duration: 2 rounds/level

Castina Time: 5

This spell holds animals rigidly immobile and in place. Only normal and giant-sized animals are affected by this spell. Monsters such as wyverns, ankhegs, and carrion crawlers do not count as animals. The effect is cantered on the creature selected by the caster. Every enemy within 5 feet of the target is also affected. Those who succeed on their saving throws are totally unaffected by the spell. Held creatures cannot move or speak, but they remain aware of events around them and can use abilities not requiring motion or speech. Being held does not prevent the worsening of the subjects' condition due to wounds, disease, or poison.

## **Invisibility Purge (Divination)**

Range: Sight of caster Area of Effect: 30 foot radius Duration: instantaneous Savina Throw: None

Casting Time: 8

Any invisible creatures within the area of effect have their invisibility dispelled. This includes creatures that are in Sanctuary. Improved Invisibility, Shadow Door, Invisibility, etc.







#### Miscast Magic (Enchantment/Charm)

Range: Sight of caster Area of Effect: 1 creature
Duration: 1 turn Saving Throw: Neg.

Casting Time: 5

Any spell-casting creature that is affected by this spell has its casting ability severely impaired. When the creature attempts to cast a spell it has an 80% chance of failure. A creature can save vs. spell to avoid the affect, but does so at -2.

#### **Protection from Fire (Abjuration)**

Range: Touch Area of Effect: 1 creature Duration: Special Saving Throw: None

Casting Time: 6



The effect of a *Protection From Fire* spell differs according to the recipient of the magic – either the caster or some other creature. In either case, the spell lasts no longer than one turn per caster level. When the spell is cast it confers complete invulnerability to normal fires (torches, bonfires, oil fires, and the like) and significant resistance to exposure to magical fires such as fiery dragon breath, spells such as burning hands, fireball, fire seeds, fire storm, flame strike, meteor swarm, hell hound or pyrohydra breath, etc., absorbing 80% of all the damage dealt by such magical sources.

#### Remove Curse (Abjuration)

Range: Touch Area of Effect: Special Duration: Instantaneous Saving Throw: Special

Casting Time: 6



Upon casting this spell, the priest is usually able to remove a curse on an object, on a person, or in the form of some undesired sending or evil presence. Note that the *Remove Curse* spell does not remove the curse from a cursed shield, weapon, or suit of armour, for example, although the spell typically enables the person afflicted with any such cursed item to get rid of it. Certain special curses may not be countered by this spell, or may be countered only by a caster of a certain level or more.

# Remove Paralysis (Abjuration)

Range: 10 yards/level Area of Effect: 1 creature
Duration: Instantaneous Saving Throw: None

Casting Time: 6



By the use of this spell, the priest can free one creature from the effects of any paralysation or from related magic (such as ghoul touch, or a *Hold* spell).



#### Rigid Thinking (Enchantment/Charm)

Range: Sight of caster Duration: 24 turns Area of Effect: 1 person or mammal

Saving Throw: Neg.

Castina Time: 5

The target of this spell must make a saving throw vs spell or come under its effects. When under the effects of the *Rigid Thinking Spell*, the victim will randomly wander, attack the nearest person, or stand confused.

#### Strength of One (Alteration)

Range: 0 Area of Effect: The party

Duration: 1 turn Saving Throw: None

Casting Time: 3

When this spell is cast, the entire party is given an 18/76 Strength. If a party member has a strength higher than this (either naturally, or through a magical item) then his Strength is lowered to 18/76. The spell lasts for a single turn, whereupon everyone's strength returns to normal.

# Priest Spells – Level 4

#### Animal Summoning I (Conjuration, Summoning)

Range: Sight of caster Area of Effect: Special Duration: Special Saving Throw: None

Casting Time: 24 turns

By means of this spell, the caster calls up to eight animals that have 4 Hit Dice or less, of whatever sort the caster names when the summoning is made. The type of animals that come depend on the surroundings of the caster at the time of the spell.

## **Cure Serious Wounds (Necromancy)**

Range: Touch Area of Effect: 1 creature
Duration:Permanent Saving Throw: None

Casting Time: 5

This spell is a more potent version of the Cure Light Wounds spell. When laying his hand upon a creature, the priest heals 17 points of wound or other injury damage to the creatures body. This healing cannot affect noncorporeal, nonliving, or extraplanar creatures.

#### Free Action (Abjuration, Enchantment)

Range: Touch

Area of Effect: 1 creature

Duration: 1 turn/level

Saving Throw: None

Casting Time: 7

This spell enables the creature touched to move and attack normally for the duration of the spell, even under the influence of magic that impedes movement (such as Web or Slow spells) or while under water. It even negates or prevents the effects of Paralysis and Hold spells. Under water, the individual moves at normal (surface) speed and inflicts full damage, even with such







smashing weapons as flails, hammers, and maces, provided that the weapon is wielded in the hand rather than hurled. The Free Action spell does not, however, allow water breathing without further appropriate magic.

#### **Neutralise Poison (Necromancy)**

Range: Touch Area of Effect: 1 creature Duration: Instantaneous Saving Throw: None

Castina Time: 1

When this spell is placed on a poisoned individual, it immediately neutralises any poison and restores 1 to 8 lost hit points.

#### Priest Spells - Level 5

Animal Summoning II (Conjuration/Summoning)

Range: Sight of caster Area of Effect: Special Duration: 24 turns Savina Throw: None

Casting Time: 8 By means of this spell, the caster calls up to six animals that have 8 Hit Dice or less. Only animals within range of the caster at the time the spell is cast will come. The animals summoned aid the caster by whatever means they possess, staying until the spell duration expires. Only normal or giant animals can be summoned;

fantastic animals or monsters cannot be summoned by this spell

(no chimera, dragons, gorgons, manticores, etc.). **Cure Critical Wounds (Necromancy)** 

Area of Effect: 1 creature Range: Touch Duration: Instantaneous Saving Throw: None

Casting Time: 8

The Cure Critical Wounds spell is a very potent version of the cure light wounds spell. The priest lays his hand upon a creature and heals up to 27 points of damage from wounds or other damage. The spell does not affect creatures without corporeal bodies, those of extraplanar origin, or those not living.

#### Flame Strike (Evocation)

Range: Sight of caster Area of Effect: 1 creature Duration: Instantaneous Saving Throw: 1/2

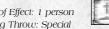
Casting Time: 8

When the priest calls down a Flame Strike spell, a vertical column of fire roars downward in the exact location called for by the caster. The target must roll a saving throw vs. spell. Failure means the creature sustains 8d8 points of damage; otherwise, the damage is halved.

## Raise Dead (Necromancy)

Range: Sight of caster Duration: Instantaneous Castina Time: 1 round

Area of Effect: 1 person Saving Throw: Special









When the priest casts a Raise Dead spell, he can restore life to a dwarf, gnome, half-elf, halfling, elf or human. Note that the body of the person must be whole, or otherwise missing parts are still missing when the person is brought back to life. The person has but 1 hit point when raised and must regain the rest by natural healing or curative magic.

# **Equipment**

he Inventory Page and how to equip items are discussed in the interface section on Inventory in the Game Guide. (See Tables 8a-b on page 142 for listings of Armour Class bonuses.)

#### Armour

**Full Plate Armour:** The best (and heaviest) armour a warrior can buy, both in appearance and protection. The perfectly fitted interlocking plates are specially angled to deflect arrows and blows, and the entire suit is carefully adorned with rich engraving and embossed detail.

Plate Mail: A combination of chain armour with metal plates covering the vital areas such as the chest, abdomen and groin. The weight is distributed over the whole body and the whole thing is held together with buckles and straps.



**Splint Mail:** A variant of banded mail in which the metal strips are applied vertically to the backing of chain, leather, or cloth rather than horizontally as in banded mail. Since the human body does not swivel in mid-torso as much as it flexes back to front, splint mail is more restrictive in battle.



**Chain Mail:** Chain mail is made of interlocking metal rings. It is always worn over a layer of padded fabric or soft leather to prevent chafing and lessen the impact of blows.



**Studded Leather:** This armour is made from leather (not hardened as with normal leather armour) reinforced with close-set metal rivets



**Leather:** This armour is made of leather hardened in boiling oil and then shaped into breastplate and shoulder protectors. The remainder of the suit is fashioned from more flexible, somewhat softer materials.



#### Shields

Large Shield: Also known as the kite or tower shield, this massive metal or wooden shield reaches nearly from the chin to the toe of the user. It must be firmly fastened to the forearm and the shield hand must firmly grip it at all times.



Medium Shield: This shield is carried in the same manner as a small shield. Medium shields are usually made of metal, range from 3'-4' in diameter, and can be of any shape, from round to square to a spread dragon's wings. A typical medieval shield resembles a triangle with one point facing downward.



**Small Shield:** The small shield is usually round and is carried on the forearm, gripped with the shield hand. Its light weight as compared to a medium shield permits the user to carry other items in that hand, although he cannot wield or carry another weapon.



**Buckler:** Bucklers are slightly smaller versions of small shields.



#### Miscellaneous Wearables

Amulets: Amulets are jewelry (sometimes magical) that are worn around the neck, suspended from a chain. The type of chain that comes with an amulet generally increases the items aesthetic value, not its magical properties (if any). Only one amulet can be worn at a time



**Boots:** Boots are normally hand-made by cobblers. Common boots are made by using a form, but good boots are designed for the foot of an individual.



**Bracers:** These thick bands of metal or leather are strapped, belted, or tied to a characters forearm.



**Cloak:** Cloaks can be made in every possible shape with just about every type of fabric. The most common forms are a circular piece of fabric with a hole in the centre for the head, and fabric draped from neck, connected by a chain, brooch, cord, or pins.



Gauntlets: Gauntlets are armoured gloves. They can be made of leather, metal plates, or chain mail. Every suit of armour is assumed to include gauntlets of an appropriate type. Magical gauntlets tend to be finer, lighter, and more easily worn than normal varieties.



**Girdles:** Girdles are similar to belts. Unlike belts, girdles are not used to hold up pants and dungarees, but to carry pouches, scabbards, and the like.



**Helmets:** Helmets, made of reinforced leather or metal, cover most of the head, save the face and neck.



**Necklace:** A necklace is a piece of ornamental metal jewelry usually made of silver, gold, platinum, or other precious metal, and adorned with gems. A necklace is always worn on the neck and can be of any length.



**Rings:** Rings are worn on the fingers and often carry an enchantment. One can be worn on each hand.



# Weapons

See Tables 6&7 on pg 141 for listing of weapon cost, type, restrictions, damage, speed factors, and size.

#### Bows:

**Short Bow:** This is the earliest form of bow. Short bows are about 5 feet long. As the years passed, attempts were made to increase bow ranges. Bows were either made longer or flexibility was increased with no change to the length. The former resulted in the long bow.

**Long Bow:** The long bow is similar to the short bow, except that the bow is about as long as the archer is tall, usually 6 or more feet. It has better range than the short bow.



**Composite Bow**: Composite bows are long bows made from more than one type of material. This gives greater flexibility, and thus better range. These were developed after the normal long bow.



**Arrows:** The flight arrow, as its name implies, is built for distance. These are lightweight arrows and are often used for hunting. Most of these arrows are made of ash or birch and are 30 to 40 inches long.



# **Spiked Weapons:**

**Flail:** The flail is a sturdy wooden handle attached to an iron rod, a wooden rod with studs, or a studded iron ball. Between the handle and its implement is either a hinge or chain link.



Morning Star: The morning star is a wooden shaft topped with a metal head made up of a spiked iron sheath. Morning stars have an overall length of about four feet. Some such weapons have a round, oval, or cylindrical shaped head studded with spikes. Extending from most morning star heads, regardless of design, is a long point for thrusting.



### **Small Swords:**

**Dagger:** The typical dagger has a pointed, double-edged blade, as opposed to a knife, which has a single edge and is a bit shorter.



**Short Sword:** The short sword is the first type of sword to come into existence. A short sword has a double-edged blade about two feet long. The sword tip is usually pointed, ideal for thrusting.



**Throwing Dagger:** Similar to a dagger, but balanced for throwing.



# Large Swords:

Long Sword: These swords are usually referred to as doubled-edged swords, war swords, or military swords. In many cases, the long sword has a single-edged blade. There is no single version of the long sword, and they vary in length from 35 inches to 47 inches. In the latter case, the blade is known to take up as much as 40 inches of the total length. Most long swords have a double-edged blade and a sharp point at the tip. Despite the tip, the long sword is designed for slashing, not thrusting.

**Two-Handed Sword:** The two-handed sword is a derivative of the long sword. The blade was lengthened to 6 feet or more, and the handle extended. Two hands became necessary to properly swing the sword.



**Bastard Sword:** Also known as the hand-and-a-half sword, the bastard sword derives its name from the fact that it is halfway between the two-handed sword and the long sword. The bastard sword has a double-edged blade and a long grip. The overall length of the bastard sword ranges between four feet and four feet ten inches.

#### Axes:

**Throwing Axe:** The hand axe or throwing axe is also known as a hatchet. The axe blade has a sharp steel tip, counterbalanced by a pointed fluke. The short handle has a point of the bottom and the head may have a spike on the top.



**Battle Axe:** The most common version of the battle axe is a stout pole about four feet in length with a single-edged, trumpet-shaped blade mounted on one end. Battle axes are also called broad axes.



# **Blunt Weapons:**

**Club:** Most clubs are stout, hardwood sticks, narrow at the grip and wider at the end. This simple weapon has been used since mankind first began using tools. Anyone can find a good stout piece of wood and swing it; hence the club's widespread use.



**Mace:** The mace is a direct descendant of the basic club, being a wooden shaft with a stone or iron head. The head design varies; some being flanged, and others having pyramidal knobs.



**Quarterstaff:** The quarterstaff is a length of wood ranging six to nine feet in length. High quality staves are made of stout oak and are shod with metal at both ends. The quarterstaff is wielded with both hands.



**Warhammer:** The warhammer is consists of a wooden or metal shaft capped with a metal head. The head is usually a block, a cylinder, or a wedge with a flat or slightly rounded face. The heft of the head makes the hammer ideal for swinging and crushing through armours of all types.

# Missile Weapons:

**Crossbow:** A crossbow is a bow mounted crosswise on a wooden or metal stock. The crossbow fires a quarrel (also called a bolt).



**Quarrel:** A quarrel (also 'bolt') is the ammunition fired by crossbows regardless of the weapons size.



**Sling:** The basic sling consists of a leather or fabric strap with a pouch for holding a missile. The weapon is held by both ends of the strap and twirled around the wielder's head. When top speed is attained, the missile is launched by releasing one of the straps ends.



**Bullet:** A bullet is a pellet of hardened clay or lead cast specifically as ammunition for the sling.



**Dart:** The dart is a small missile weapon that is thrown rather than fired from a bow or other launcher.



#### Polearms:

**Spear:** One of man's earliest weapons, dating back to the most primitive of times, the first spears were wooden sticks sharpened at one end. When man mastered metals, spearheads were made from iron and steel.



**Halberd:** The halberd consists of a cleaver-like axe blade mounted on a staff averaging six feet in length. The axe blade is balanced at the rear with a fluke, and surmounted by a sharp spike. A halberd combines features of both a spear and an axe.

# **Magical Items and Treasure**

Treasure can come in many forms. The value of money is readily apparent. It gives characters wealth, and with wealth comes power and influence. However, there are other treasures, very desirable ones, that your characters will not want to sell or give away. These are the magical items that your characters find and use. Although at high level (beyond that achievable in Baldur's Gate) priests and wizards can actually make magical items, it is far more common for characters to find these items during adventures.

Magical items are powerful aids. With them, characters can gain bonuses in combat, cast spells with a mere word, withstand the fiercest fire, and perform feats impossible by any other means. Not all magical items are beneficial, however. Some are cursed, the result of faulty construction or rarely the deliberate handiwork of a mad or evil wizard.

**Magical Weapons:** There can be a magical version of nearly any type of normal weapon. By far the most common magical weapons are swords and daggers. A magical weapon typically gives a +1 or greater bonus, increasing a characters chance to hit and cause damage. Perhaps magical swords are quicker on the attack, or maybe they're sharper than normal steel. Whatever the reason, magical weapons give results far beyond those of even the finest-crafted non-magical blade. A rare few weapons have even greater powers.

When you find a magical weapon, more than likely you will not know its properties. These properties must be learned through research and spells. Identify spells and characters' lore abilities can provide information about the properties of the weapon.

Magical Armour: Enchanted armours are the complements to magical weapons. These armours have a +1 or better bonus to their normal Armour Class, being made stronger and finer than non-magical armour. In rare instances, armour may possess extraordinary powers. Although such armours are generally finely made and elaborately engraved, characters can discover the armours' powers only by the same methods they use to discover the powers of magical weapons.

Potions and Oils: Magical potions and oils are easily found but hard to identify. They come in small bottles, jugs, pots, or vials and clearly radiate magic. The basic function of a potion may be apparent, but whether it is truly beneficial or not is only evident in the drinking. The results can be quite varied. The imbiber may discover he can resist great heat or cold, heal grievous wounds, or fearlessly face the greatest dangers. He may also find himself hopelessly smitten by the first creature he sees, or struck dead by a powerful poison.

Scrolls: Scrolls are a convenience and luxury for spell casters. By reading the incantation written on the pages, the priest or wizard can instantly cast that spell. He does not need to memorise it. Some scrolls are usable by all characters, granting special but temporary protections from various dangers – evil creatures, werewolves, powerful beings from other planes, etc. Other scrolls bear hideous or humourous curses, brought into effect at the time of their use. The only way to know what a scroll contains is to Identify its contents. For scrolls containing wizard spells, this requires the use of a Read Magic spell, which can be cast at will by all mages. Wizards can also use wizard scrolls to inscribe spells into their spellbooks. This option appears on the items information page.

**Rings:** Magical rings are usable by many different classes and can bestow a wide range of powers. As with all magical items, some rings can harm your character. Cursed rings can be removed only with the aid of spells.



Wands, Staves, and Rods: These are among the most powerful of magical items. Wands are commonly used by wizards, allowing them to cast powerful spells with the flick of a wrist. Staves can be used by either a wizard or a priest. Staves can be truly destructive, dwarfing even the potential of a wand. Rods are the rarest of all, the accoutrements of witch-kings and great lords. With rods come dominance and power. Few of these items are cursed or dangerous to handle. Wands, staves, and rods are not limitless in their power. Each use drains them slightly, using up a charge.

**Miscellaneous Magic:** Miscellaneous magical items are where the true variety of magical treasures lies. Each item



possesses some unique power. There are girdles that grant great strength, caps to make your character smarter, rare tomes that increase ability scores, and much, much more.

Listed below is a smattering of magical items that I have come across in my travels and conversations. There are undoubtably more scattered all about the Sword Coast, but I'd be cautious when hunting for these items. Those who wield them are that much more powerful. -Elminster

# Magical Items in Baldur's Gate

#### Battle axe +2: 'Battleaxe of Mauletar'

During the Tethyr civil war, the *Battleaxe of Mauletar* was in the possession of the house of Ossyind. This noble family was betrayed while trying to flee the country, and Mauletar, lead guard and personal friend, took up the axe and sacrificed himself to buy enough time for his companions to flee. His battle cry was favoured by the gods, and was echoed across the lands as a symbol of devoted friendship and loyalty. Thus, the magical axe was used to uphold these virtues, to be used against those who lacked honour and courage.

## Boots of speed: 'The Paws of the Cheetah'

These enchanted boots were once the property of a deadly assassin fond of chasing down his prey. He moved with such speed that his targets often didn't have the opportunity to respond, even on horseback. Over time the assassin's fame spread, and though his name was never known, all knew to fear the words last heard by his victims: "you can hide, but you cannot run!"

#### Bracers of defence ac 6: 'Bracers to the Death'

These bracers were held for decades by an undefeated gladiator, and found extensive use in arena combat. The death of this champion marked the disappearance of this magical item, but rumours persist that they are used to this day in competitive combat across the lands

#### Cloak of the wolf: 'Relair's Mistake'

Great irony surrounds the creation of this magical cloak. Relair was a mage who overestimated the amount of control he had over magic. In the course of creating this garment, he apparently inflicted lycanthropy upon himself. The wearer can change form whenever he wishes. Relair was not so lucky.

#### Gauntlets of dexterity: 'The Brawling Hands'

This pair of gauntlets was likely developed in Kara-Tur to aid masters of the martial arts. Legends speak of such masters from the Far East bringing these items with them on their journeys, though details remain sketchy.

#### Girdle of bluntness: 'Destroyer of the Hills'

Having lost friends and loved ones to a series of raids by hill giants, Garrar The Powerful made it his mission to cleanse his homeland of them. It is not known where he acquired this item, but with it he single handedly dispatched dozens of the creatures, all the while protected from the blows of their clubs. The remaining giants fled to neighbouring lands; lands that lacked a similar champion and did not fare as well.

#### Helm of defence: 'Gift of Peace'

Prized for its noble origin as much as for its benefits to the wearer, this helm was originally intended to be a simple gift. There was no great crisis at hand, nor dangerous evil to be overthrown; just a wish for friend to give a gift to another. It could just have easily been a good book or bottle of wine, but adventurers are eminently more practical in their gift giving. The helm has seen many great battles since its creation, but the simple virtue at its core is what has always been remembered.

#### Light crossbow of speed: 'The Army Scythe'

A short-lived outpost of humans in the Frozen Forest unearthed this weapon, and many others, from the ruins of an ancient settlement deep within that cold land. Never knowing the names of their extinct benefactors, the colonists used these weapons to carve a large territory for themselves, though in the end it was for naught. Crushed by a superior number of hobgoblins, these unfortunate souls have joined the ancients in their anonymity.

#### Plate mail +1: 'Fallorain's Plate'

Captain Fallorain, leader of Calimshan's 12th Cavalry Brigade, wore this enchanted armour for the last time during the Battle of the Spider Swamp. There he lost his life and army trying to drive an unrecorded evil from the area.

# Ring of protection +1: 'Ring of the Princes'

This ring and several of its type were originally crafted to protect the sons of King Castter De'wess, though who created the rings is unknown. History records that the rings remained within that family for at least 13 generations, though they were all apparently lost within the space of one. Enmity between the King and the family of the creator may be to blame.

These are merely a small portion of the many magical items I have heard tales of. You'll have to find- and identify- the rest yourself! -Volo

# **Tables**

**Table 1: Character Ability Scores** 

	Strength	R75496			Dexterity			Constitution
Ability Score	Hit Adj	Dam. Adj	Wt Allow	Bashing %	Miss. Att Adj	AC Adj	HP Adj	Res. Surv.
3	-3	-1	5	3	-3	+4	-2	40
4	-2	4	15	4	-2	+3	-L	45
5	-2	1	15	4	-1	+2	·l	50
6	-1	0	30	6	0+1	-1	55	
7	-1	0	30	6	0	0	0	60
8	0	0	50	8	0	0	0	60
9	0	0	50	8	0	0	0	70
10	0	0	70	10	0	0	0	75
II	0	0	70	10	0	0	0	80
12	0	0	90	12	0	0	0	85
13	0	0	90	12	0	0	0	90
14	0	0	120	14	0	0	0	92
15	0	0	120	14	0	-1	+1	94
16	0	+l	150	16	+l	-2	+2	96
17	+1	+1	170	18	+2	-3	+2(+3)	98
18	+I	+2	200	20	+2	-4	+2(+4)	100
18/01-50	+1	+3	220	25	33.472	ALC:	Evyla	Mary.
18/51-75	+2	+3	250	30			4955	
18/76-90	+2	+4	280	35	7-32			
18/91-99	+2	+5	320	40	07.583			400
18/00	+3	+6	400	45		8.44	760	
19	+3	+7	500	50	+3	-4	+2(+5)	100
20	+3	+8	600	55	+3	-4	+2(+5)	100
21	+4	+9	700	60	+4	-5	+2(+6)	100
22	+4	+10	800	65	+4	-5	+2(+6)	100
23	+5	+II	1000	70	+4	-5	+2(+6)	100
24	+6	+12	1200	75	+5	-6	+2(+7)	100
25	+7	+14	1600	80	+5	-6	+2(+7)	100

#### Strength

Hit Adj: Added or subtracted from the attack roll during combat. A positive number makes the opponent easier to hit.

Dam Adj: Added or subtracted from the damage inflicted by a successful melee attack.

Wt Allow: The characters weight allowance -- how much they can carry without being encumbered.

Bashing %: This is the percentage chance a character has to bash open a locked door or chest.

### Dexterity

Miss. Att Adj: Added or subtracted from the to hit roll when using a ranged weapon. A positive number makes the opponent easier to hit.

AC Adj: Added or subtracted from the characters AC. Since a lower AC is better, a lower or more negative number is better.

#### Constitution

HP Adj: This number is added to the Hit Point roll a character makes when going up a level or when starting the game. Numbers in parenthesis are for warriors only.

Res. Surv.: The percentage chance the character will successfully be Resurrected or Raised from the dead by magic.

0.12		Intellig	ence	797	1000	Charisma			
Ability Score	Spell Level	% to Learn Spell	Max # Spells/Level	Lore Bonus	Mag Def Adj	Bonus Spells	% Spell Failure	Lore Bonus	Reaction Adj
3				-20	-3	198.2	50	-20	-5
4	25.76	All the	(P35)	-20	-2		45	-20	-4
5	200	Mary.	7	-20	0.15	NEW P	40	-20	-3
6	200	Calcu		-20	-1	Mark S	35	-20	-2
7		4.74	All I	-10	-1	Mary.	30	-10	-I
8	3332	Hality.		-10	0	Y.C.	25	-10	0
9	4th	35	6	-10	0	0	20	-10	0
10	5th	40	1	0	0	0	15	0	0
II	5th	45	7	0	0	0	10	0	0
12	6th	50	1	0	0	0	5	0	0
13	6th	55	9	0	0	lst	0	0	+I
14	7th	60	9	0	0	lst	0	0	+2
15	7th	65	II	+3	+I	2nd	0	+3	+3
16	8th	70	11	+5	+2	2nd	0	+5	+4
17	8th	75	14	+7	+3	3rd	0	+7	+4
18	9th	85	18	+10	+4	4th	0	+10	+5
19	9th	95	All	+12	+4	lst,4th	0	+12	+8
20	9th	96	All	+15	+4	2nd,4th	0	+15	+9
21	9th	97	All	+20	+4	3rd,5th	0	+20	+10
22	9th	98	All	+25	+4	4th,5th	0	+25	+11
23	9th	99	All	+30	+4	5th,5th	0	+30	+12
24	9th	100	All	+35	+4	6th,6th	0	+35	+13
25	9th	100	All	+40	+4	6th,7th	0	+40	+14

#### Intelligence

Spell Level: The highest level of spells a wizard with this intelligence can comprehend and use.

% to Learn Spell: The percentage chance that a wizard can learn a spell and add it to his spellbook. This number also represents the wizard's chance to successfully cast a spell from a scroll. For every spell level higher than the wizard can comprehend, the wizard receives a –10% penalty. For example, a wizard who can cast 3rd-level spells trying to use a 5th-level spell scroll, has a –20% penalty.

Max # Spells/Level: This is the maximum number of spells that a wizard can have in his spell book per level of spell. That is, a 3rd-level wizard with an Intelligence of 16 could learn a maximum of 11 1st-level and 11 2nd-level spells.

Lore Bonus: This bonus is added to the characters Lore ability. This is cumulative with the Lore bonus for Wisdom.

#### Wisdom:

Mag Def Adj: Applies to saving throws against magical spells that attack the mind.

Bonus Spells: This is the number of additional spells a priest receives for exceptional Wisdom. The bonus spells are cumulative as you move down the table. Thus, a priest with a 17 in Wisdom gains two 1st-, two 2nd-, and one 3rd-level spell as bonuses to their normal spellcasting abilities. These spells become available only when the priest can normally access spells of the appropriate level.

% Spell Failure: The chance that a spell attempt by a priest or druid character will fail before being successfully cast.

Lore Bonus: This bonus is added to the characters Lore ability. This is cumulative with the Lore bonus for Intelligence.

#### Charisma

Reaction Adj: This is the penalty or bonus due the character when dealing with NPCs or intelligent creatures.

For encounter reactions, the computer generates a number between 8 and 12, and then applies the modifier. The results indicate the reaction of the encounter to your party:

1-7: Hostile reaction8-14: Neutral reaction15-20: Friendly reaction

**Table 2: Thieving Ability Modifiers** 

Race	Dexterity	Pick Pickets (15)	Open Locks (10)	Detect Traps (5)	Stealth (10)
					(Move Silently/ Hide in Shadows
Dwarf		100 - 100 C	+10	+15	
Elf		+5	-5		+10
Gnome			+5	+10	+5
Half Elf	12	+10	176,300		+5
Halfling		+5	+5	+5	+15
	9	-15	-10	-10	-20
	10	-10	-5	-10	-15
	11	-5		-5	-10
	12				-5
	13-15			40.00	
	16		+5	280	TREATMENT OF
	17	+5	+10		+5
	18	+10	+15	+5	+10
	19	+15	+20	+10	+15
	20	+20	+25	+15	+18
	21	+25	+30	+20	+20
	22	+30	+35	+25	+23
	23	+35	+40	+30	+25
	24	+40	+45	+35	+30
	25	+45	+50	+40	+35

 $<sup>^\</sup>star$  The numbers in parentheses reflect the base ability of a 1st-level thief before racial/Dexterity modifiers are applied.

# Table 3a-d: Experience Tables

3a. Warriors

3b. Rogue

Level	Fighter	Paladin/Ranger	Hit Dice (d10)
Late 17	0	0	25.11 SE
2	2,000	2,250	2
3	4,000	4,500	3
4	8,000	9,000	4
5	16,000	18,000	5
6	32,000	36,000	6
7	64,000	75,000	7
8	125,000	150,000	8

Level	Thief/Bard	Hit Dice (d6)
	0	117
2	1,250	2
3	2,500	3
4	5,000	4
5	10,000	5
6	20,000	6
7	40,000	7
8	70,000	8

3c. Priests

3d. Wizards

Level	Cleric	Druid	Hit Dice (d8)
	0	0	V. J.Levi
2	1,500	2,000	2
3	3,000	4,000	3
4	6,000	7,500	4
5	13,000	12,500	5
6	27,500	20,000	6
7	55,000	35,000	7
8	110,000	60,000	8

Level	Wizard	Hit Dice (d4)
1	0	12 18
2	2,500	2
3	5,000	3
4	10,000	4
5	20,000	5
6	40,000	6
7	60,000	7
8	90,000	8

Table 4: Colours of the Schools of Magic

Specialist	School	Spell Effect Colorations	Opposition School*
Abjurer	Abjuration	Green	Alteration
Transmuter	Alteration	Blue	Abjuration, Necromancy
Conjurer	Conjuration/Summoning	Orange	Divination
Diviner	Divination	White/Pearl	Conjuration/Summoning
Enchanter	Enchantment/Charm	Magenta	Invocation
Illusionist	Illusion	Multicolored	Necromancy
Invoker	Invocation	Red Conjuration/Summoning	Enchartment/Charm,
Necromancer	Necromancy	Ice/Blue	Illusion

<sup>\*</sup> The opposition schools are the schools of magic that the specialist cannot comprehend or cast spells from.

# Tables 5a-c: Spell Progression

5a. Wizard   level	4	2	3	4	5	6	7	8	9
		100	1000	42.00	- Tri-17	2 N = (T)	- L/		1000
2	2	me or		100	7.	DOM: N	30.103		*
3	2	1	4.4	25.70	14.10	B. (1)	100.00	0.00	177. ·
4	3	2	11.1	10.75	100 No	100-	20-60		
5	4	2	S. (7.1)			- T	1/4.04		O'Sel
6	4	2	2	0.00	100	100	77.LT	4	7.0
7	4	3	2	5400	1.0		10.00	UC-D	18/10

Note: Specialist Wizards get one extra spell per level but are prohibited from learning spells of their opposition schools (see spell descriptions and Table 4 for opposing schools).

5b. Priest / Druid Level	1	2	3	4	5	6*	7**
11/4 V	101674	Acres No.	17 - LUE		0.00	JH-2006	177
2	2	175-100	1000	0.0	6,(-15)	1000	1,000
3	2	7.10.3	17.0/10	1900 to 1	N. W.	W. Serra	
4	3	2	12.00	05.		201-103	
5	3	3	To The Party		110	100.000	100
6	3	3	2	10.00	- p)-1	-6 V-113	
7	3	3	2	7/4/1977	303-500	180	10.
8	3	3	3	2	-7.0	10.00	1000

Note: Priests with high Wisdom receive additional spells.

<sup>\*\*</sup> usable by priests with 18 or greater wisdom

5c. Bard Level	ı	2	3	4	5	6
The state	- 100	NAME OF	100 201		15/19/20	
2	- Inch	2000	500 C C C C		Arthur V	200.0
3	2		200,000			
4	2	Con Decar	War to the same			
5	3	3.01	Sylvenia .		3	(3.0)
6	3	2	19 3 - 37 3		2711-300	100
7	3	2	Qe-1	FIGURE 1	NO 1011	7.00e
8	3	3	0			

<sup>\*</sup>usable by priests with 17 or greater wisdom

**Table 6: Melee Weapons** 

Weapon	I or 2 handed	Type <sup>1</sup>	Speed Factor <sup>3</sup>	Damage	Usable by <sup>3</sup>
Arrow	788 F=0300	р	100000	I-6	G-171-178
Bolt	CAN-CAC.	р	1 CON - PERSON	1-10	17/27 - 2-49
Battle Axe	STATE OF STA	S	7	1-8	F,R,P,B
Dagger/ Throwing Dagger	( ) ( I	P	2	1-4	F,R,P,T,B,M,D
Club		b	4	1-6	F,R,P,T,B,C,D
Flail	25 to 10 to	Ь	7	1-6+1	F,R,P,B,C
Mace	(UPS 10 20)	Ь	7	1-6+1	F,R,P,B,C
Throwing Axe	000 L 00 E	s	4	1-6	F,R,P,B
Morning Star	GOVERNMENT OF	b	7	2-8	F,R,P,B,C
Dart	Plant Large	р	2	1-3	F.R,P,M,T,B,D
Halberd	2	p/s	9	1-10	F,R,P,B
Quarterstaff	2	b	4	1-6	F,R,P,T,B,C,D
Sling Stone	12/2/11/2019	b	Contract Contract	1-4+1	10 10 <u>-</u>
Bastard Sword	and here	S	8	2-8	F,R,P,B
Long Sword	.5270 To 10 1	S	5	1-8	F,R,P,T,B
Short Sword	PW C	р	3	1-6	F,R,P,T,B
War Hammer	A SIL	b	4	1-4+1	F,R,P,B
Spear	2	р	6	1-6	F,R,P,B,D
Two-Handed Sword	2	s	10	1-10	F,R,P,B

s = Slashing p = Piercing b = bludgeoning

**Table 7: Ranged Weapons** 

Weapon handed	l or 2	ROF <sup>1</sup> Factor	Speed to Hit	Bonus to Damage	Bonus	Usable By
Long Bow	2	2	8	+1	-	F,R,P,B
Short Bow	2	2	6			F,R,P,T,B
Dagger/Throwing Dagger	1	2	2	T. 100	_	F,R,P,M,B,T
Throwing Axe	L		4	( - N )	_	F,R,P
Sling		12 H	6	-	_	F.R.P,T,B,C,D,M
Darts		3	2	1020		F,R,P,T,B,M,D
Heavy Crossbow	2	0.1232	10		+2	F,R,P,B
Light Crossbow	2	100 Inc.	7	V 12-100		F,R,P,B

<sup>&</sup>lt;sup>1</sup> ROF is Rate of Fire. This is the number of times per combat round that the weapon can be used. <sup>2</sup>Fighter, <u>R</u>anger, <u>P</u>aladin, <u>Cleric, Druid, Thief, Bard, Mage</u>

<sup>&</sup>lt;sup>2</sup>Fighter, Ranger, Paladin, Cleric, Druid, Thief, Bard, Mage

See Table 7 for information on "ranged" or "missile" weapons

### Tables 8a-b: Armour

### 8a. Armour Types

Armour	Armour Class	Usable By
Buckler	(-I modifier)*	F,R,P,T,B,C,D
Small Shield	(-I modifier)*	F,R,P,C
Medium Shield	(-I modifier)*	F,R,P,C
Large Shield	(-I modifier)*	F,R,P,C
Leather	8	F,R,P,T,B,C,D
Studded Leather	7	F,R,P,T,B,C,D
Chain mail	5	F,R,P,B,C
Splint mail	4	F,R,P,C
Plate Mail	3	F,R,P,C
Full Plate Armour		F,R,P,C

<sup>\*</sup>Some shields are heavier than others and they offer increasingly better protection. Here are the effects of shields in the game:

**Buckler:** gives a –1 to Armour Class but does not protect against missile or piercing weapons.

**Small Shield:** gives -1 to Armour Class, but it does not protect against missile weapons.

Medium Shield: gives -1 to Armour Class

Large Shield: gives -1 to Armour Class and -2 against missile weapons

### 8b. Armour vs. Weapon Types

Armour	Slashing	Piercing	Bludgeoning
Leather armour	0	+2	0
Studded Leather	-2	2.6 LTL-1000EE	0
Chain mail	-2	0	+2
Splint Mail	0	- The Control of the	-2
Plate Mail	-3	0	0
Full Plate	-4	-3	0

### Tables 9a-b: Reputation/Reactions

### 9a. Starting Reputation

Alignment	Starting Reputation
Lawful Good	12
Neutral Good	A STATE OF THE STA
Chaotic Good	The second second
Lawful Neutral	10
Neutral	10
Chaotic Neutral	10
Lawful Evil	9
Neutral Evil	9
Chaotic Evil	8

### 9b. Effects of Actions on Reputation

Reputation Level	Killing an innocent	Injuring an innocent	Stealing	Killing a Flaming Fist soldier	Giving money to the church*
20 (hero)	-10	-2	(3)	-10	3. (C = C)
19	-10	-2		-10	1 - 1 - 1 - 1 - 1 - 1 - 1 - 1 - 1 - 1 -
18	-9	-2	-	-9	
17	-8	1.00	- BE-100	-9	+1 (500)
16	-1	1750 NG 10	ATC STA	-9	+1 (400)
15	-6	PAGE TO SECOND	1000	-8	+1 (300)
14	-5			-8	+1 (300)
13	-5	and the co	1-0-5-4 Tue	-7	+1 (200)
12	-5	A STATE OF STATE	-1	-7	+1 (200)
II .	-4	1 - 1 That I have been	1.00 -I	-6	+1 (100)
10 (start)	-4	4000	500	-6	+1 (100)
9	-3	1.00	200 A 400	-5	+1 (100)
8	-2	Second Section	0	-5	+1 (100)
7	-2	1 100	0	-4	+1 (100)
6	-2		0	-3	+1 (200)
5	-2	2000	0	-2	+1 (200)
4	Video I	0	0	-2	+1 (200)
3	700-L	0	0	-1	+1 (300)
2	Control of the	0	0	- I	+1 (400)
I (villain)	0	0	0	0	+1 (500)

<sup>\*</sup>The numbers in parentheses indicate the amount of gold pieces that must be donated in order to increase reputation.

# 9c. Reputation Reaction Adjustments

Reputation	Effect
20	The party receives a +4 reaction adjustment
18-19	The party receives a +3 reaction adjustment
16-17	The party receives a +2 reaction adjustment
14-15	The party receives a +1 reaction adjustment
8-13	No adjustment
7	The party receives a -1 reaction adjustment
6	The party receives a -2 reaction adjustment
5	The party receives a -3 reaction adjustment. The party receives a -6 reaction adjustment. Whenever the party enters a new area, there will be a 10% chance of a group of the Flaming Fist spawning in and moving toward the party.
4	The party receives a -4 reaction adjustment. The party receives a -6 reaction adjustment. Whenever the party enters a new area, there will be a 20% chance of a group of the Flaming Fist spawning and moving toward the party.
3	The party receives a -5 reaction adjustment. Whenever the party enters a new area, there will be a 30% chance of a group of the Flaming Fist spawning and moving toward the party.
2	The party receives a -6 reaction adjustment. Whenever the party enters a new area, there will be a 50% chance of a group of the Flaming Fist spawning and moving toward the party.
I	The party receives a -7 reaction adjustment. Whenever the party enters a new area, a group of warriors will spawn and move toward the party.
0	The player can no longer buy items. Whenever the party enters a new area, a group of warriors will spawn and move toward the party. The player always receives a hostile reaction from NPC's.

## 9d. NPC Reactions Toward Reputation

		ALIGNMENT	
Reputation	Good	Neutral	Evil
All Control	Break	Break	Нарру
2	Break	Angry	Нарру
3	Angry	Angry	Нарру
4	Angry	Unhappy	Нарру
5	Angry	Unhappy	Нарру
6	Unhappy	Neutral	Нарру
1	Unhappy	Neutral	Neutral
8	Unhappy	Neutral	Neutral
9	Neutral	Neutral	Neutral
10	Neutral	Neutral	Neutral
II	Neutral	Neutral	Neutral
12	Neutral	Neutral	Neutral
13	Нарру	Neutral	Unhappy
14	Нарру	Neutral	Unhappy
15	Нарру	Neutral	Unhappy
16	Нарру	Neutral	Angry
17	Нарру	Neutral	Angry
18	Нарру	Neutral	Angry
19	Нарру	Unhappy	Break
20	Нарру	Unhappy	Break

## 9e. Reputation Effect on Item Cost

Reputation	Percentage cost of item from base cost
20	-50%
19	-40%
18	-30%
17	-20%
16	-10%
15	10%
14	Neutral
13	Neutral
12	Neutral
	Neutral
10	Neutral
9	+10%
8	+20%
1	+20%
6	+30%
5	+40%
4	+50%
3	+100%
2	Store will not sell items

# **Credits**

### Black Isle Studios

A division of Interplay

### **Division Director**

Feargus Urquhart

### Producer

Chris Parker

### Line Producer

Doug Avery

### Lead Tester/ Quality Assurance Coordinator

Erick Lujan

### Lead Tester/ Data Testing Coordinator

Cory Nelson

### Senior Tester / Multiplayer Testing Coordinator

Steve Bokkes

### **Audio Director**

Charles Deenen

### Marketing

Greg Peterson Greg Bauman

#### **Public Relations**

Krys Card

### **Bioware Corp**

### **Producer**

Ray Muzyka

### Assistant Producer

Ben Smedstad

#### Lead Designer

James Ohlen - Director of Writing and Design

### Core Game Design

James Ohlen Scott Greig Ray Muzyka

### Additional Design

Lukas Kristjanson Rob Bartel Matt Horvath Ross Gardner

### Lead Writer

Lukas Kristjanson

### Additional Writers

James Ohlen Rob Bartel Matt "The Tube" Horvath

### **Editing**

Ray Muzyka

#### Interface Functional Design

Scott Greig Ray Muzyka

### Lead Programmer

Scott Greig - Director of Programming

#### Sound Programming and Lead AI Scripting

John "The Evil Genius" Winski

### Programming/Design, Game Support Tools/Editors

Don "Da Crimper" Yakielashek

## Graphics Programming Gilles Beauparlant

Onics Bedaparari

### Core Game Programming

Dan Morris

### AI Programming

Mark "Sailor Moon is my b\*tch" Darrah

### Lead GUI Programmer

David "I'll be done with BG and working on MDK2 next week, honest" Falkner

### Multiplayer Programming Mark Brockington

Mark Brockington

### LUA (command line) Programming Implementation

Cameron Tofer

### Additional AI Scripting

Mark Darrah James Ohlen Don Yakielashek Justin Smith

### Install Package

Don Yakielashek

### Other Programming

Stan Melax - Director of Technology Gautam Karnik Debbie Greig

### Art Director

John Gallagher - Head of Concept Art

### Lead Terrain Artist

Dean Andersen

### Additional Terrain Artists

Arnel Labarda Kelly Goodine

### Lead Texturing Artist

Marcia Tofer (nee Olson)

#### Additional Texturing Russell Rice

Andy Metcalf

### Lead Special Effects Artist

Russell "Whitey" Rice

### Special Effects

Elben Schaefer

### Lead Modeler

Cass Scott

#### Modelers

Elben Schaefers Jeremy Melchior David Wilson Scott Dakus Trent Oster

#### Scene Setup

Marcia Olson Russell Rice Dean Anderson Elben Schaefers Cass Scott

### Art Processing

Kalvin Lyle

#### Graphic Designer Daniel Walker

Portrait Art Mike Sass

#### Additional Art

Scott "Get the hell out of the art department Scott!" Greig Marc Holmes

### Director of Animation

Dave Hibbeln

#### Lead Technical Animator Tobyn Manthorpe

#### Animators

Steve Gilmour Tony de Waal Henrik Vasquez Rick Li Larry Stevens David Hibbeln

#### Additional Animation

Chris Alexander Brett Hardin

### Lead Data Entry and Quality Assurance

Kevin Craig Andrew Nobbs

### Additional Data Entry and Quality Assurance

Ross Gardner Richard Flierl (and everyone else from BioWare who has entered bugst)

### Master o' the Bugs

Ben Smedstad

#### Manual Writing and Compilation

Ray Muzyka Lukas Kristjanson James Ohlen (Thanks also to Greg Peterson, Chris Parker, and the folks at Wizards of the

### System Administration

David Hamel Brett Hardin

### **Executive Producers**

Ray Muzyka Greg Zeschuk (long live the Battleground: Infinity!)

### Interplay Productions

### VP of Development Trish June Wright

# **Director of Quality Assurance:**Chad "Boogie" Allison

### QA Manager: Steve "Captain" Victory

### QA Project Supervisors: Erick "Vampire" Luian

Cory "Faerl" Nelson Greg "Moose" Baumeister Marvic "Fury" Ambata

### **QA Senior Testers:**

Stephen "Ice" Bokkes Dave "Junga" Simon Chad "Briareos" Nicholas Dennis "Fragface" Presnell Robert "Keyzer Soze" Lark

Matt "Gollem" Golembiewski

### QA Testers:

Donnie Cornwell David "Golfer 2" Fleischmann Mark "Fezzik" Pfeiffer Jason "AC Hunter" Wang Scot "Sgt" Humphreys Lesley "Zorker" Mathieson Damien Evans Mark "Brentnor" Holtzclaw Edward Kang Steve Hearst Rafael "Harlequin" Lopez Jav Nielsen David Parkyn Tom "The Major" Quast William "Dub" Saunders David Maldonado Nicholas Hidalgo Dany Martinez Edward "Maynard" Hyland Primo "Proxi" Pulanco Daniel Levin Warren "Dutch" Schultz Ismael Quijano Erik "Silent Bob" Guenther John Kirkland Kevin "Mr. Kokomos" Osburn Matt Tiffany

Michael McCaa Jonathan Jones Henry Lee Scott Warner

### QA IS Manager:

Frank "Raven" Pimentel

### QA IS Technicians:

Bill "So-lo" Delk Tom "The Major" Quast Christian "Damon" Peak

#### Compatibility Technicians:

Derek Gibbs John Parker Louie Iturzaeta Ed Robles Joshua Walters John Parker Louie Iturzaeta Ed Robles

### Sound Supervision

Charles Deenen Craig Duman

### Design Assistance

Stephen Bokkes Cory Nelson Lesley Mathieson Mark Pfeiffer Matt Golembiewski

## Sound Design / Editing

Ann Scibelli (EFX)
Tim Walston (EFX)
Harry Cohen (EFX)
Eight Ball Sound
Gregory Allen
Charles Deenen
Larry Peacock
Adam Levenson
Digital Sound + Picture

### Vocal Soundeffects Frank Welker

Frank Welker Gloria Soto Sly & Stu

#### Foley Recordist

Cecilia Perma at West Productions

### **Foley Artist**

Mike Salvetta

### Foley Editing Kevin Frayser

Kevin Frayser Eight Ball Sound

### Music by

Michael Hoenig

### Additional music and Supervision

Rick Jackson Brian Luzietti/Ron Valdez

### VO Casting / Supervision Chris Borders

### VO Direction

Ginny McSwain

Neal Ross

#### Cast

Amber Hood Bernadette Sullivan Bert Kramer Bill Farmer Brian George David Prince Dee Bradly Baker Dian Pershing Ed Gilbert Eril Boen Frank Welker Gregg Berger Grev Delisle Hamilton Camp Hidi Shannon Jane Signer Jason Marsdn Jeff Bennett Jennifer Darling Jennifer Hale Jim Cummings Jim Meskimen John Mariano Melissa Disney Michael Bell Michael Gough Rob Paulsens Kevin Michael Richerdson April Winchell

### **VO** Engineer

Julian Cook (Marc Graue Studio)

#### VO editors

Frank Szick Kevin Frayser

### Audio Mastering

Craig Duman Tom Baker (Oasis)

#### Re-Recording Mixer

Charles Deenen

### **Audio Administration**

Gloria Soto

#### Mixed in



at Interplay.

Thanks to Shannon Wood from the Renaissance Fair for showing us around the fair.

## Video Services provided by

Dave Cravens Stephen Miller Bill Stoudt Dan Williams

### http://www.interplay.com

### Grand Webmaster

Robert "The Innkeeper" Berzins

### Web Coordinator

Ingrid "Frenzie" Moon

#### Lead Designer

Garett "Jonny Finite" Barnes

#### Assistant Webmaster

Chad "Agnostik" Schroeder

### Localisation

### Localisation Coordinator

Neil McKenna (Interplay Europe)

### **Localisation Assistance**

Tom Decker (Interplay US)

### Localisation Technicians

Justine Anacreonte (Interplay Europe) Nataliia Beniovski

(Interplay Europe) André Horn (Interplay Europe) Rafael Lopez (Interplay US) (Foreign) Audio Recorded by SPG Studios, Burbank, CA

### **Creative Services**

Traffic Manager
Julie Anne Garcia

Senior Graphic Designer Tracie D. Martin

### U.K. CREDITS

General Manager, Europe:

Matt Findley

Marketing Department Manager, Europe:

Harvey Lee

Senior Product Manager, Europe:

Chris East

Marketing & PR Assistant, Europe:

Adrian Arnese

Senior Producer:

Diarmid Clarke

Assistant Producer, Europe:

Scott Burfitt

PR:

Doug Johns @ 1-Up Media

Packaging:

A Creative Experience

### **Special Thanks**

(written by Chris Parker)

Marcus Hopkins - 3D Labs

Joe Kreiner - Cyrix

Chris Cox and Kevin Spross - STB

Brian Brunning - 3Dfx

John Carsey - S3

Brett Schnepf and Matt Ployhar - Microsoft

Jason Della Rocca - Matrox

Jay Stocki - nVidia

Steve Cox and Greg Rusu - AMD


Toby Herman (Leviticus) and BG Chronicles

Our other fan sites: Without your support we'd be lost. Thanks guys, you all kick ass.

Mr. Ed Zeschuk (and Coca Cola!)

Summer Students: Graham "What flavor Squishy?" Jahns, Gautam Karnik Brian Moore and the Industrial Research Assistance Program (IR AP) National Research Council of Canada, for funding assistance in the development of this game (for Bioware).

...and to the following (non BG team) folks at Interplay: Reg Amedo, Chris Avellone, Jeremy Barnes, "Jfinite", Julian Ridley, Genevieve Ostergard, Jennifer Hendrix, Chuck Camps, Margo Engel, Polly Tracy, John Wunder, Mike Pacholik, Paul Edelstein, John Price, Kyle Shubel, and Aaron Brown.



A_	1115	C	130F110	Duration Spell	98
Ability Score 9, 85	, 135-138	Calendar	68	Dwarf	8, 84
Abjurer	88, 140	Candlekeep	41		
Action cursors	13-14	Carrion Crawler	62	E	
Al	13, 18	Cast Spells	16, 79	Elf	8, 8
Alignment 9,	74, 89-91	Casting Time	76, 98	Elfsong Tavern, the	4
Ammunition	23	Chaotic Evil	74, 91	Elminster	5
Amn	38	Chaotic Good	74, 90	Enchanter	8
Amulet	127	Chaotic Neutral	74, 90	Encounter Adjustmen	ts 7
Appearance 8,	10, 23, 25	Character buttons	15	Encumbrance	24, 7
Area Map	22-23	Character Record	13, 25	Equipment	126-13
Area of Effect	98		85, 136-137	Ettercap	6
Armour 29	, 126, 143	Class	9, 23, 85	Experience	83, 14
Armour Class (AC)	23, 77	Cleric	86	Experience Points (XP	WA 73
Attack	14	Cloak	127	Export	2
Attack Roll	76	Clock	13,71	Export	
Axes	92, 129	Cloud Peaks	38	77	
		Combat	76 - 82		900
B-		Conjurer	88	Faerûn	3
	14.05	Constitution	85, 135-136	Fatigue	28, 7
Backstab	16, 95	Containers	22	Feldepost's Inn	5
Baldur's Gate	43	Critical Hits and Mi		Fighter	8
Bard	87	Cursors	13-14	Fighting	7
Bard Song	17	Customer Service I		Find Traps	16, 9
Bear, Black	62	Customise	26	Flaming Fist, the	4
Bear, Brown	62	Custonnise	20	Friendly Arm Inn, the	50, 5
Bently Mirrorshade	58				
Beregost	48	-D	(AC185)	G-	
Blade and Stars, the	45	Dexterity 78,	85, 135-136	Gameplay	11, 2
Blunt Weapons	92, 130	Dialogue	15, 72	Gauntlet	11, 2
Blushing Mermaid, the	46	Dialogue Window	20	Gauntiet Gellana Mirrorshade	5
Boots	127	Diviner	88		
Bow	92, 128	Dog, Wild	67	Gender	
Bracers	127	Donate	21	Ghast	6
Burning Wizard, the	49	Drinks	21	Ghoul	6
Buy	21	Drizzt	57	Gibberling	6
		Druid	86	Girdle	12
		Dryad	63	Gnoll	6
		Dual Class	9, 26, 83	Gnome	8, 65, 8
		Daai Class	7, 20, 03	Gold Pieces (gp)	23, 33, 3

Graphics	27			Multiplayer: Explor	able Area 34
Group Buttons	18	Journal	13, 23	Multiplayer: Export	ing 27
Group Gold	23, 33, 35		50	Multiplayer: Import	ing 33
Guard	15	Jovial Juggler, the	30	Multiplayer: Join	30
Gullykin	51			Multiplayer: Loadin	g Time 34
		K	3000 mg	Multiplayer: Option	s 31-33
		Kelddath Ormlyr	59	Multiplayer: Party (	Gold 33, 35
U 1/ FI/	0.04	Kobold	65	Multiplayer: Permis	sions 32
Half-Elf	8, 84			Multiplayer: Protoc	ol 30
Halfling	8, 85			Multiplayer: Reques	ts to Join 32
Hall of Wonders, t			02 120	Multiplayer: Saving	34
Harpers, the	52	Large Sword	92, 129		
Healing	21, 81	Lawful Evil	74, 90	N	
Helm and Cloak, tl		Lawful Good	74, 89	10 mm 10 mm 10 mm/10 mm/	77.3
Helmet	127	Lawful Neutral	74, 90	Name	10
Help Wizard	20	Lay Hands	17, 93	Nashkel	51
Hit Dice (HD)	93	Level Up	26, 140	Necklace	127
Hit Points (hp)	23, 81-82	Levels	140	Necromancer	88
Hobgoblin	65	Load Game	27	Neutral Evil	74, 9
Human	8, 84	Locks	14	Neutral Good	74, 89
Identify	22, 93, 102	M		0	
	22, 73, 102				
Illusionist	88	Mage	87	Ogre	65
		Mage Mage Spell Book	87 13, 27	Ogre Ogrillon	
Importing	88				66
Importing Initiative	88 32	Mage Spell Book	13, 27	Ogrillon	66
Importing Initiative Infravision	88 32 76	Mage Spell Book Mages of Halruaa Magic Resistance	13, 27 55	Ogrillon	66
Importing Initiative Infravision Information	88 32 76 29, 93, 102	Mage Spell Book Mages of Halruaa Magic Resistance	13, 27 55 94	Ogrillon Options	66 13, 27-28
Importing Initiative Infravision Information Inns	88 32 76 29, 93, 102 26	Mage Spell Book Mages of Halruaa Magic Resistance Magical Items	13, 27 55 94 78, 132-134	Ogrillon Options  Paladin	66 13, 27-28
Importing Initiative Infravision Information Inns Intelligence	88 32 76 29, 93, 102 26 20	Mage Spell Book Mages of Hairuaa Magic Resistance Magical Items Maps	13, 27 55 94 78, 132-134 13, 22	Ogrillon Options  Paladin Paper Doll	86 23, 24
Illusionist Importing Initiative Infravision Information Inns Intelligence Intoxication Inventory	88 32 76 29, 93, 102 26 20 85, 137-138	Mage Spell Book Mages of Halruaa Magic Resistance Magical Items Maps Melee Weapons	13, 27 55 94 78, 132-134 13, 22	Ogrillon Options  Paladin Paper Doll Paralysis	86 23, 24 87
Importing Initiative Infravision Information Inns Intelligence Intoxication Inventory	88 32 76 29, 93, 102 26 20 85, 137-138 29, 73	Mage Spell Book Mages of Halruaa Magic Resistance Magical Items Maps Melee Weapons Missile Weapons 78, 75	13, 27 55 94 78, 132-134 13, 22 142 9, 92, 130, 142	Ogrillon Options  Paladin Paper Doll Paralysis Pausing	86 23, 24 28, 7
Importing Initiative Infravision Information Inns Intelligence Intoxication Inventory	88 32 76 29, 93, 102 26 20 85, 137-138 29, 73 13, 23, 25	Mage Spell Book Mages of Halruaa Magic Resistance Magical Items Maps Melee Weapons Missile Weapons78, 79 Morale Movement	13, 27 55 94 78, 132-134 13, 22 142 9, 92, 130, 142 80	Ogrillon Options  Paladin Paper Doll Paralysis Pausing Personal Initiative I	86 23, 24 82 28, 71 Round 71, 76
Importing Initiative Infravision Information Inns Intelligence Intoxication Inventory Invoker Iron Throne, the	88 32 76 29, 93, 102 26 20 85, 137-138 29, 73 13, 23, 25 88	Mage Spell Book Mages of Halruaa Magic Resistance Magical Items Maps Melee Weapons Missile Weapons78, 79 Morale Movement	13, 27 55 94 78, 132-134 13, 22 142 9, 92, 130, 142 80 13, 72	Ogrillon Options  Paladin Paper Doll Paralysis Pausing Personal Initiative F	88 23, 24 87 28, 71 80 and 71, 76
Importing Initiative Infravision Information Inns Intelligence Intoxication Inventory Invoker Iron Throne, the	88 32 76 29, 93, 102 26 20 85, 137-138 29, 73 13, 23, 25 88 52	Mage Spell Book Mages of Halruaa Magic Resistance Magical Items Maps Melee Weapons Missile Weapons78, 75 Morale Movement Multiclass	13, 27 55 94 78, 132-134 13, 22 142 9, 92, 130, 142 80 13, 72 9, 83, 88-89 29-35	Ogrillon Options  Paladin Paper Doll Paralysis Pausing Personal Initiative Fick Locks Pick Pockets	84 23, 27-28 28, 71 80und 71, 76
Importing Initiative Infravision Information Inns Intelligence Intoxication Inventory Invoker Iron Throne, the	88 32 76 29, 93, 102 26 20 85, 137-138 29, 73 13, 23, 25 88 52 17	Mage Spell Book Mages of Halruaa Magic Resistance Magical Items Maps Melee Weapons Missile Weapons 78, 75 Morale Movement Multiclass Multiplayer	13, 27 55 94 78, 132-134 13, 22 142 9, 92, 130, 142 80 13, 72 9, 83, 88-89 29-35 ronous 34	Ogrillon Options  Paladin Paper Doll Paralysis Pausing Personal Initiative F	84 23, 27-28 28, 71 80und 71, 76
Importing Initiative Infravision Information Inns Intelligence Intoxication Inventory Invoker Iron Throne, the	88 32 76 29, 93, 102 26 20 85, 137-138 29, 73 13, 23, 25 88 52 17	Mage Spell Book Mages of Halruaa Magic Resistance Magical Items Maps Melee Weapons Missile Weapons78, 75 Morale Movement Multiclass Multiplayer Multiplayer Multiplayer: Asynch	13, 27 55 94 78, 132-134 13, 22 142 9, 92, 130, 142 80 13, 72 9, 83, 88-89 29-35 ronous 34	Ogrillon Options  Paladin Paper Doll Paralysis Pausing Personal Initiative Fick Locks Pick Pockets	84 23, 27-28 88 23, 24 83 28, 71 Round 71, 76 99 14
Importing Initiative Infravision Information Inns Intelligence Intoxication Inventory Invoker Iron Throne, the	88 32 76 29, 93, 102 26 20 85, 137-138 29, 73 13, 23, 25 88 52 17	Mage Spell Book Mages of Halruaa Magic Resistance Magical Items Maps Melee Weapons Missile Weapons 78, 75 Morale Movement Multiclass Multiplayer Multiplayer: Asynch Multiplayer: Charace	13, 27 55 94 78, 132-134 13, 22 142 9, 92, 130, 142 80 13, 72 9, 83, 88-89 29-35 ronous 34 ter 31	Ogrillon Options  Paladin Paper Doll Paralysis Pausing Personal Initiative F Pick Locks Pick Pockets Poison	65 666 13, 27-28 86 23, 24 82 28, 71 8 tound 71, 76 95 14 73, 82 131 8, 13, 19

Priest	86	Schools of Magic	97, 140	Taverns	20
Priest Spell Scroll	13, 27	Scripts	26	Temples	20
Proficiencies	9, 91-92	Scrolls	132	Tethtoril	46, 60
Protect	15	Secret Doors	92	THACO	77
Protection from Evil	94, 117	Select All	13, 18	Thalantyr	49, 60
		Selection	13	Thief	10, 87
0		Sell	21	Thieving	16, 95, 139
		Shadow Thieves	54	Three Old Kegs, t	he 47
Quest Experience	83 18	Shapechange	17, 93	Time	68,69
Quick Formations		Shield	126-127	To Hit Number	77
Quick Item	16, 23, 24	Sirine	66	Toril	38
Quick Spell	16	Skeleton	67	Transmuter	88
Quick Weapon	16, 23, 24	Skeleton Warrior	67	Travelling	14
Quitting	27	Small Swords	92, 128	Turn	70
		Sound	28	Turn Undead	16, 95
R		Spears	92, 131		
Race	8, 84	Special Abilities	17, 92-95		·V
Racial Enemy	10, 93	Specialist Wizard	87		
Raising the Dead	82	Specialisation	94	Ulraunt	42, 61
Range	98	Speed Factor	76	Use Item	17
Ranger	86	Spell Disruption	79	Volo	58
Rate of Fire	79	Spells 10, 14, 27,	99-126, 141		
Recovery	81	Spider, Giant	63		<b>V</b>
Red Sheaf, the	50	Spiked Weapons	92, 128	Wand	132
Red Wizards	53	Staff	132	Warrior	86
Reform Party	26	Statistics	26	Weapons	91, 128-131
Remove Traps	95	Steal	21	Wisdom	85, 137-138
Reputation 74, 7	5, 144-147	Stealth	16, 95	Wizard	87, 96
Rest	18, 23, 25	Stop	18	Wolf	67
Ring	127, 132	Stores	20	Worg	67
Rogue	87		85, 135-136	World	22
Roll of Years	68	Sword Coast	38	World Map	22
Rooms	21				
Round	71			_X-Y	<b>4</b> _7
Rumours	21	Para V			
		Taerom "Thunderha	ammer"	XP	83
		Fuiruim	49, 59	Xvart	65
		Talk	15, 72	Zhentarim, the	54
Save Game	27	Tasloi	65		
Saving Throws	79-80, 98				

### CUSTOMER SUPPORT

Thank you for purchasing Baldur's Gate. If you are experiencing difficulties with this title, please take advantage of the following product support. Please note that all our operators only speak English and that we are unable to give gameplay hints through our Technical Support number. Our Technical support lines are open between the hours of 10am and 5pm.

Technical Support: + 44 (0)207 551 4266

Fax: + 44 (0)207 551 4267

WorldWide Web: http://www.virgininteractive.co.uk

Address: Customer Services Department

Virgin Interactive Entertainment Europe Ltd.

74a Charlotte Street

London WIP ILR

### LIMITED WARRANTY

In the unlikely event of a software fault please return the complete package, with your receipt, to the original place of purchase. Interplay disclaims all responsibility for incidental or consequential damages. These statements do not affect your statutory rights.


If you do telephone, please be sitting in front of your computer (if possible) and be sure to provide us with as much information as possible. Make sure to note the exact type of hardware that you are using in your system, including:

- Speed and Manufacturer of your Processor.
- Make & Model of your Sound Card and Video Card.
- Make & Model of your CD-ROM drive.
- · Amount of RAM present.
- Any additional Hardware and Peripherals.
- Information contained in your Config.Sys & Autoexec.Bat files.

Note: If you have any problems in obtaining any System Information please consult your System supplier. It is extremely important that you have the information above at hand when you call.

When contacting us by post, ensure you include the Title & Version of the game, a detailed description of the problem you are experiencing and the exact type of hardware that you are using.

When sending us a fax, please remember to leave your fax machine switched on and ready to receive. If you are using a Telephone/Fax system please make sure that the Fax connection is enabled. Ensure to include your name, a return Fax number with the area code and a Voice number so we can contact you if we experience problems when trying to Fax you back.



#### NOTICE

Interplay reserves the right to make modifications or improvements to the product described in this manual at any time and without notice.

#### COPYING PROHIBITED

This software product and the manual are copyrighted and all rights are reserved by Interplay Productions and are protected by the copyright laws that pertain to computer software. You may not copy the software except that you may make a single copy for backup purposes only. You may not loan, sell, rent, lease, give, sublicense, or otherwise transfer the software (or any copy) unless expressly permitted to do so by Interplay Productions Ltd. You may not modify, adapt, translate, create derivative works, decompile, disassemble, or otherwise reverse engineer or derive source code from, all or any portion of the software or anything incorporated therein or permit any third party to do so.

### INTERPLAY'S WORLD WIDE WEB SITE

"Welcome to the Interplay Web! As a company dedicated to providing innovative, high quality interactive entertainment software, we are always striving to stay as close as possible to the leading edge of technology. This Web site is designed to provide a wealth of information and opportunities to you. As a company of fanatic gamers, we love the idea of gamers all over the world tapping into cyberspace to see, touch and feel our latest games. To make it work, our goal is to keep this site fresh and new, to make it a place where you can tell US what you like about our game and what you don't like about them! Enjoy your visit to our web site, explore all the different areas we have to offer, and come back soon. Keep checking us out as we introduce new and exciting areas for you to experience.

Once again, Welcome!"

Brian Fargo

To find us


www.interplay.com

	4.947 4505	
AND A STATE OF STATE OF		7000
		500
		90. 7
		Sec. Sint
	ATTENDED TO COME	
	#Y 2 2 1 1 2	55 A. S.
Charles of the Control of the Contro		

	AND DESCRIPTION OF THE PARTY OF
A STATE OF THE STA	A STATE OF THE PARTY OF THE PAR

		ATT STALL	342-7500	
Mary College	1070000	-71-11	No.	
		10 - 20 Maria		See Section
		첫 시네다.		
Name of Street, Street	5-0875 AC	C 17.00	0.365	33000
			76	Visit in
		38.63		
	DAY ST		24 75	
			1200	
				A HACE
	10634	15 to 18 little		
	Serios:		W-1347	
AND ATTERDADED AND ASSESSED.	SEC. 14	EXTRA COL	1200 100 100	1000

inside cover stays white



BALDUR'S GATE Tales of the Sword Coast\*\*\*. ©1998/99 BioWare Corp. All Rights Reserved. BioWare Infinity Engine. ©1998 BioWare Corp. All Rights Reserved. Baldur's Gate Tales of the Sword Coast\*\*
FORGOTTEN REALMS®, the FORGOTTEN REALMS® logs, ADVANCED DUNGEONS & DRAGOMS®, ADBO, the ADAD logs, and the Wizards of the Coast logs are trademarks owned by Wizards of the Coast, Inc., a subsidiary of Haston, Inc., and are used by Interplay under license. Black list Studies and the Black list Studies logs, Interplay, the Interplay logs, are trademarks of Interplay Productions. All rights reserved BioWare, the BioWare logs, and the Black list Studies logs, Interplay the Interplay logs, are trademarks of Interplay Productions. All rights reserved BioWare, the BioWare logs, and the Black list an